



GEORGIA HIGH SCHOOL TRACK & FIELD CHAMPIONSHIPS

GO TO GHSA.PLAYONSPORTS.COM FOR:

- Live broadcast of championship coverage
- · Highlights from championship events
- DVD purchases of championship action

Broadcast Your Games!

Be a part of the GHSA School Broadcast Program and your school can stream your Track & Field Action for LIVE and On Demand viewing by your fans. Visit GHSA.PlayOnSports.com/sbp for more in fo.

Pat Euart: GHSA Relationship Manager Email: patrick.euart@playonsports.com

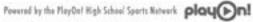
Phone: 307.699.2731



Coverage also available on MOBILE DEVICES



GHSA.PlayOnSports.com







SESSION I - THURSDAY, MAY 2

ALL FIELD EVENTS; 1600 METER RUN (A, AA & AAA), 3200 METER RUN (AAAA, AAAAAA)

12:00pm	Pole Vault Pole Vault High Jump High Jump Shot Put Shot Put Discus Discus Long Jump Long Jump Triple Jump	(AAAAA) (AAAAAA) (AAAA) (AAAAA) (AAAAAA) (AAAAAA) (AAAAA) (AAAA) (AA) (AA) (AA)	Red Pit Blue Pit Red Pit Blue Pit Red Circle Blue Circle Red Circle Blue Circle Blue Circle Pit #2 (middle) Pit #3 (blue) Pit #1 (inside)
2:00pm	Shot Put Shot Put Discus Discus Long Jump Triple Jump Triple Jump	(AAA) (AAAA) (AAAAAA) (A) (AAAAAA) (AAAAA) (AAAAA)	Red Circle Blue Circle Red Circle Blue Circle Pit #3 (blue) Pit #1 (inside) Pit #2 (middle)
2:30pm	Pole Vault Pole Vault High Jump High Jump	(AAAA) (AAA) (A) (AA)	Blue Pit Red Pit Red Pit Blue Pit
4:00pm	Shot Put Shot Put Discus Discus Triple Jump Triple Jump Long Jump	(A) (AA) (AAAAA) (AAA) (AA) (AAAAAA) (AAAAAA)	Red Circle Blue Circle Red Circle Blue Circle Pit #1 (inside) Pit #2 (middle) Pit #3 (blue)
5:00pm	Pole Vault Pole Vault High Jump High Jump	(A) (AA) (AAAAA) (AAAAAA)	Red Pit Blue Pit Red Pit Blue Pit
5:30pm	Shot Put	Wheelchair	Blue Circle
6:00pm	Long Jump Long Jump Triple Jump	(AAAA) (AAAAA) (A)	Pit #3 (blue) Pit #2 (middle) Pit #1 (inside)
7:30pm	1600 Meter Run FINALS	All Classes	

SESSION II - FRIDAY MAY 3

QUALIFYING HEATS FOR RUNNING EVENTS - ALL CLASSIFICATIONS EXCEPT CLASS A. THE ORDER OF RUNNING IN EACH EVENT WILL BE:
AA, AAA, AAAA, AAAAA, AAAAAA

12:00pm	400 Meter Relay
12:55pm	400 Meter Dash
1:45pm	100 Meter Dash
2:35pm	110 Meter High Hurdles
3:25pm	800 Meter Run
4:30pm	200 Meter Dash
5:20pm	300 Meter Intermediate Hurdles
6:25pm	3200 Meter Run FINALS - All Classes
7:40 pm	1600 Meter Relay

SESSION III - SATURDAY, MAY 4

FINALS FOR RUNNING EVENTS - ALL CLASSIFICATIONS THE ORDER OF RUNNING IN EACH EVENT WILL BE: A (PRIVATE THEN PUBLIC), AA, AAA, AAAA, AAAAA, AAAAA

11:00am	Opening Ceremonies
11:50am	400 Meter Relay
12:30pm	400 Meter Dash
1:10pm	100 Meter Dash
1:50pm	110 Meter High Hurdles
2:35pm	Wheelchair 800 Meter Race
2:45pm	800 Meter Run
3:25pm	200 Meter Dash
3:50pm	Wheelchair 200 Meter Race
4:00pm	300 Meter Intermediate Hurdles
4:50pm	1600 Meter Relay
5:40pm	Presentation of Trophies



GEORGIA OLYMPICS

Jim Joiner Mayor

John A. Ward III City Manager

Priscilla A. Murphy Assistant City Manager City Clerk



Council Members:

Kathy DuBose Steve Kinney Mark Mobley Roy Plott Steve Quinn

Welcome Participants, Families and Friends!

On behalf of the citizens of the City of Jefferson, I want to extend to you a most sincere welcome!

We are very proud to host the Forty-second Georgia High

This event could not have happened without the hard work and School Olympics. cooperation of the Jefferson High School staff, the Jefferson Board of Education, the Georgia High School Association, the Jefferson Track Club, and the many volunteers who work tirelessly each year to make

Again, welcome to our city, and we hope your visit to Jefferson it a success. is enjoyable, and we look forward to seeing you again next year.

Sincerely

Jim Joiner Mayor

City Hall 147 Athens Street Jefferson, GA 30549

(706) 367-5011 (706) 367-5121 Fax: (706) 367-5134





THE SPIRIT BEHIND GEORGIA OLYMPICS

FORTY-TWO YEARS AGO a proposal was made to the Georgia High School Association that championships for all five classifications be held at one location at the same time. It was guaranteed that recognition of excellence of effort and accomplishments would be effectively done. The proposal was accepted.

Cooperatively, it has worked beautifully. Many new records are set every year and All-American performances are becoming more numerous.

Better trained athletes and better coaches are basically responsible. It is firmly believed that the environment of

beauty, efficiency and consistency provided by the Georgia Olympics has had a share in the tremendous improvements in high school track and field. This program booklet carries both current information as well as a wealth of history that helps to make the Georgia Olympics the NATIONALLY RECOGNIZED athletic event that it is.

The community of Jefferson enjoys sponsoring the meet because it knows the expensive effort benefits young people. The community provides many medals, trophies, and other awards which have become a part of the TRADITION.



Morris M. Bryan, Jr. 1919 - 1984

President, Jefferson Mills 1948-1984 Co-Founder, Georgia Olympics 1972

A Life Dedicated to and Lived In the Pursuit of Excellence

Morris Bryan died at the age of 65. His life was full of accomplishments and recognition for those accomplishments. He was an intense man. When he believed in something, he pursued it with unequaled energy and enthusiasm. When he had an idea, his mind was capable of creating the picture of the completed project, including the mechanics by which the idea could be developed into reality.

The dreams were heavily weighed by their fairness and benefit to others. He disliked the limelight of headlines and many times would give credit for success to others. The idea and dream of the Georgia Olympics was his. He believed in it. It was one of the highlights of his life — worked on, studied, continually improved, always devising ways so that others could share his enthusiasm for the event and the sport of Track and Field;

adding ways in which the achievement of excellence could be recognized. Why?

To set goals and work at their fulfillment or attainment. To pursue excellence. To champion winning as opposed to the acceptance of mediocrity. To foster teamwork and motivation. To create and encourage the desire for one's personal best in all things. To foster good sportsmanship. To reward or recognize excellence. To encourage competition to the end of more and more excellence. To bring together athletes, coaches, spectators and community in the pursuit of that which benefits all. To teach "suck it up and go" in the face of disappointments and hardships. Morris Bryan was the Georgia Olympics and the event is Morris Bryan. Though the dreamer is not present, the dream lives on. We share

that dream. As long as we are honored with the opportunity to host this event, we pledge our personal best effort every time out!

"Mr. Starter, we're ready when you are. Thank you — very much!"
The Morris M. Bryan Memorial Trophy is awarded each year to the athlete who is the outstanding performer over all sessions and classifications of Georgia Olympics.

Thomas M. Bryan, II 1927 - 2005

A life dedicated in celebrating gifts to others

Tom Bryan would not approve of this recognition. He would have actively sought to have it suppressed. His name never appeared in this program before, because he would not hear of it.

Tom Bryan shunned the spotlight, always believing that all are called to serve quietly and without fanfare. He loved nature and respected his place within, for the same reason. His infectious laughter was a renewal of spirit to all who heard it, often in midst of his own pain.

The Spirit of the Georgia Olympics was a shared affair between Tom, his brother Morris and the community of Jefferson. The idea worked because they wanted to bring together the best athletes in the state so all could see and be exposed to each others' efforts. The statement was born here, "That exposure to excellence prompts excellence." It also worked because no one here sought the recognition, heaping it instead on the competitors, past and present.

Morris was the voice of the Olympics, but he often referred to Jack Keen and his brother Tom as the heart and soul of the Georgia Olympics. Greatness is never worn by those that are; rather they seek anonymity, thereby showing others the path to greatness.

As you enjoy the performances of these great athletes and celebrate their accomplishments, victories and personal bests; join with those of us who knew Tom and Morris and thank them for their lifelong dedications to the pursuit of excellence.



Rebekah Bryan

Rebekah Bryan's love for track and field and athletics in general started at an early age. Her step-father was legendary Georgia Tech football coach and athletic director William A. Alexander. She grew up spending much of her time at athletic events and with the coaches and athletes participating in them. Rebekah's work with the Georgia Olympics began with its inception and was always a labor of love. For many years she spent countless hours preparing for the event. Before the advent of the personal computer she meticulously filled out index cards and assigned numbers to all the competing athletes at the Olympics. It seemed every flat surface at her home was filled with the information needed to reward athletes for their individual performances. In the early days of the Georgia Olympics, she hosted a social event at her home for coaches and visiting dignitaries. As the years passed she gradually took on lesser roles, but her love for the event continued until her death.



THE OPERATION OF GEORGIA OLYMPICS

UMPIRES:

Spectators as well as contestants will observe judges with flags around the track on all running events. These men observe all possible violations of track rules and when contestants pass their area of jurisdiction, wave a white flag, meaning everything is "O.K." or a yellow flag, indicating a possible infraction or violation.

On relay races, a yellow flag can mean that the baton was passed outside legal zone, or that a runner was out of his lane, or that a runner cut in front of another too quickly.

On a race involving no lanes, 800 meters, 1600 meters or 3200 meters, a yellow flag can mean a runner cut in too quickly, not giving the other runner one stride distance before doing so.

On hurdle races, a yellow flag could identify a hurdler that did not get both feet over the hurdle plane. If one foot was lagged or allowed to drag below the hurdle height, he would be disqualified, and a yellow flag would be flown by a Georgia Olympic umpire.

TENT SPACE:

No individual team tents will be permitted on the field inside the fence where the track is located.

WIND GAUGES:

For a national record to be recognized in certain events, there cannot be a following or tail wind exceeding two meters per second, which is 4.473 miles per hour. The events are:

1. Long Jump 2. Triple Jump 3. 100 Meter Dash 4. 110 Meter Hurdles 5. 200 Meter Dash

(In these events the wind gauge is located about halfway down the runway.

Note: One gauge located halfway applies at all times.)

AWARDS:

At the conclusion of all final events, the first 8 finishers must go immediately to the victory stand. Winners will be announced and medals presented before the next event is begun. You must go to the victory stand promptly so that we can stay on schedule while recognizing you and your achievement. GHSA in conjunction with Georgia Farm Bureau, awards medals for 1st and 2nd place. Third through eighth place medals will be provided by the Atlanta Track Club.

ANNOUNCEMENTS OF EVENTS:

First Call will be given 15 minutes before each event. Contestants must report immediately to the Clerk of Course. His position is identified on the infield by sign marked <u>CLERK</u>. Calls for field events will also be given. On final call, contestants must report to the official for his event.

Last Call will be given 5 minutes before race. Contestants must report immediately to the starters. Remember: The order of running in each final event will be A, AA, AAAA, AAAAA and AAAAAA.

THE OPERATION OF GEORGIA OLYMPICS

SPLITS: All individual races with more than one lap will have "splits" announced over the loud speaker for the first six runners at each lap.

TENTATIVE STARTING HEIGHTS:	AAAAA	AAAA	AAAA	AAA	AA	Α
High Jump	5′10″	5′10″	5′10″	5′10″	5′10″	5′8″
Bar moves up 2" until 6'6" is r	eached, then at	the discretion of	of the official.			
Pole Vault	11′	11′	10'6"	10′	10′	9'6"
Moves up 6" until 14'0" is rea	ched, then at th	e discretion of t	he official.			

WEIGH DISCUS AND SHOT:

Scales are located at the white building adjacent to the shot put area. All shot and discus must be weighed and checked before using. The implement must carry the mark of approval for Georgia Olympics, otherwise they cannot be used.

PRINCIPLES OF ADVANCEMENT:

(2013 Track and Field Rules Book | The National Federation of State High School Association and the GHSA Bylaws)

In the two heat races, the athletes for the finals are chosen by place over time. Advancement from sectional to state and state preliminaries to finals: Top two finishers of each heat and the next four faster times.

In the first round competition only, if two contestants from the same team fall within the same heat, move the slow runner to another heat by interchanging with a runner of nearest comparable place and time (weighing place first and **time** second).

SCORING

1st Place - 10 Points	3rd Place - 6 Points	5th Place - 4 Points	7th Place - 2 Points
2nd Place - 8 Points	4th Place - 5 Points	6th Place - 3 Points	8th Place - 1 Point

COACHES PASSES FOR ADMISSION TO FIELD:

With the exception of field events, all coaches must obtain from the information booth (located at the top of the stadium at the end of the press box) a special FIELD PASS for admission to the field or track area. If for any reason a coach must go on the track or field, he must obtain a FIELD PASS. When the business has been transacted, he then returns the PASS to the information booth. There will be stationed in the stands, among the spectators, and at each gate on the field, a patrol to eliminate any unauthorized people on the field. This will eliminate some confusion occurring in years past and make it better for judges, timers and spectators to see what needs to be seen. Thank you very much for your cooperation.



THE OPERATION OF GEORGIA OLYMPICS



Michael Gunn — Starter

Coach Gunn is a graduate of Marist School and The University of Georgia. He taught math at Riverwood High School for four years while coaching football, basketball, soccer and track. He returned to UGA to be a graduate assistant for football while earning a master's degree in secondary math education. In 1991, he joined the math department at Athens Academy and assumed the role of head football coach. While at Athens Academy, Coach Gunn has also coached soccer, basketball, tennis and track. His teaching duties have been in Geometry, Trigonometry, Statisics, Pre-Calculus and Calculus.


Terry Canup — Assistant Starter

Coach Canup has been coaching track and field as well as football since 1984. He started his career at Carrollton High School, then went to Screven Co., Gainesville, and finally to Commerce where he is the Assistant Principal. He graduated from Commerce in 1979 and received his B.S. and M. ED. in Physical Education & Health from West Georgia, and has a Specialist degree from Lincoln Memorial University. He is married to Pam and has three children.











Andy Martin, Mark Mason, Rik Moore, Mark Mullis,

2013 GEORGIA OLYMPICS ORGANIZATION

Meet Director/Meet RefereeTim Corbett
Meet Director/Announcer Tommy Healan
GHSA Asst. Executive DirectorGary Phillips
Jury of AppealsCook Holliday, Scott Starr, Jerry Arnold
Starter Mike Gunn
Asst. StarterTerry Canup
Results Confirmation & Communications Brandy Corbett, Taryn
Smith, Mike Gunn, Karen Porter, Robin O'Neal, Elaine Murphy
Awards Organization & Presentation Karen Porter, Dr. John
Jackson, Dr. Kevin Smith, Shawn O'Neal
Automated Timing Group Megan Wilson
FAT Primary The Perfect Timing Group, Phil Logan
FAT SecondaryKasey McDonald, Megan Wilson
Announcers Asst Sherry Hix, Susie Roberts, Christina Healan
Direct Lane Attendants & Equipment Breakdown Chad Cheatham, Rusty Newman
ClerkChad Cheatham, Mark Mullis
Head Field OfficialsScott Tolbert, Bill Navas, Tom Pee,
Chad Cheatham, Ben Hall, Dennis Horne, Mike Van Winkle, Pat Blenke, Colt Green, Garry Glenn, Terry Canup, Raymond Hobby, Jeff Whitfield, Bolling DuBose, Richard Patterson, Kevin Smith, Kendall Love, Todd Samples, Brantley Porter, Tom Pee, Nick Niesilowski, Mark Mobley, Roscoe Googe, Steve Collins
Asst. Field Event OfficialsAdam Tolbert, Mark Mullis,
Nate Webster, Chuck Cook, Matt Stephenson, Jeff McCord, Tom Parker, Lori Alexander, Rob Alexander, Doug Thurmond, Tommy Knight, Scott Neal, Brad Puckett, Randy Gambrell, Jason Wester, Montray Riley, Marcus Mason, Lanier Jones, Chuck Carson, Mike Williams, Josh Nabors
Head Trainer-ATCGary Scott
ATCGary Scott, Zeb Rogers, Rosie Leblanc,
Jamie Fulcher, Jonyshia Scruggs, Doug Mackay,
Jessica Labbe, Anna Aube, Emily Nash, David Wright
Student TrainerTyler Morris
Head Umpire
Umpires & TimersJohn Boobas, Jon Breedlove, Jim Bryan, Chad Cheatham, Steve Collins, Chuck Cook, Randy Gambrell, Jason Gibson, Colt Green, Bob Gurley, Ben Hall, Paul Hoch, Tommy Knight, Kendall Love,

Josh Nabors, Scott Neal, Rusty Newman, Tim Nichols, Nick Niesilowski, Tom Parker, Mike Paul, Karen Porter, Montray Riley, Todd Samples, Sid Smith, Matt Stephenson, Jim Stoudenmire, Allen Thompson, Doug Thurmond, Nate Webster, Jason Wester, Jeff Whitfield, Stephen Wiley, Lori Alexander, Neville Anderson, Dwayne Ansley, Renee Ansley, Joe Blackstock, John Blackstock, Pam Canup, Tom Pee, Bob Pittard, Tyler Porter, Erin Champion, Kelly Porter, Savannah Royal, Jake Royal, Tim Finch, Jay Joiner, Steven Hix, Brantley Porter, Hopper Alexander, Tim Pass Implement Verification & Field Asst. Todd Samples, **Brandon Vinson** GHSA Scoring......Jim Bullington Official Meet Photographer......Paul Smith Information Booth Penny Carson, Chuck Carson, Patti Kimmel Welcome and Program Sales Main Street Jefferson Welcome Committee Amy Duke, Gail Daly, Kelly Brower Sheena Elliott, Funopolis, Mac Gramley, Mary Gramley Mark Valentine, Guy Dean Benson, Tina Brooks Student Workers.....Tyler Bowen, Resse Bowles, Chandler Bragg, Abby Carson, Jaclyn Coleman, Libby D'antonio, Madison Dills, Michael Goza, Magan Greer, Mason Hamrick, Skyler Haney, Kevin Hankinson, Ethan Hix, Vance Holcombe, James Howard, Callie Jackson, Taylor Jones, Gage Lawson, Bruce Logue, Austin McCallister, Rachel Meek, Caleb Moore, Conner Nations, Carson Newman, Maggie Newman, Andrew O'Cock, Moira Patterson, Miranda Perry, Kaylynn Rainey, Josh Reid, Pate Sheppard, Blaine Townsend, Charis Warnock, Mark Weaver, Jerilyn Williamson, Jared Brown, Mary Carson, Madison Corbett, Savannah Dale, Josh Lester, Morgan Mitchell, Taylor Parker, Camille Porter, Olivia Przybysz, Makenzie Well, Callie McCormack, Morgan Mitchell, Taylor Parker, Allyson Porras, Olivia Przybysz, Kate Quinn, Mary Carson, Heather Perry, Jordan Harris, Chandler Bragg, Jaclyn Coleman, Andrea Boyas, Megan Greer, Ansleigh Potts, Blaine Townsend, Reese Bowles, Moira Patterson, Aurora Audino, Sakino Fukoshima, Jacob Adams, Jason Bosson, Walt Chappeau,

Concession WorkersJefferson High School Athletic Booster Club

Gage Lawson, Pate Sheppard, Patrick Martin,

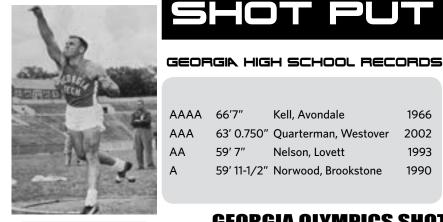
Antonio Strickland, Luke Wells

Thank You

The Georgia High School Association and the Jefferson Track Club would like to say a special "Thank You" to the 200+ volunteers it takes to put on this meet each year. Without you, this event could not be held. THANKS!!



FRED BERMAN



NATIONAL HIGH SCHOOL RECORD

AAAA	66'7"	Kell, Avondale	1966
AAA	63′ 0.750″	Quarterman, Westover	2002
AA	59′ 7″	Nelson, Lovett	1993
Α	59' 11-1/2"	Norwood, Brookstone	1990

77' 0"

Michael Carter, Dallas Jefferson High School at Abilene, TX 1979

FRED BERMAN TROPHY

When Fred Berman broke the Southeastern Conference shot put record in 1956, the mark he erased had been a world record when it was set by LSU's Jack Torance in 1933. Fred competed for the Marine Corps for three years between his sophomore and junior years at Georgia Tech and had the opportunity of training and competing with many world class athletes during his time. As a result of this exposure, he was one of the first in the South to introduce weight lifting into shot and discus $training - a \ factor \ that$ carried him to a Tech shot record of 56', 4-1/4". In 1957, he was conference champion in both discus and shot. It is an especially pleasant sidelight that our own coach - Jack Keen - was a pole vaulter and triple jumper on the same Tech team on which Fred competed. On September 7, 1979, Fred was inducted into the Georgia Tech Athletic Hall of Fame.

GEORGIA OLYMPICS SHOT PUT BEST PERFORMANCE

G.O.	YEAR	PARTICIPANT	DISTANCE	SCHOOL	COACHED BY
1	1972	Carl Davis	54' 11"	Carver	Paul Jones & Lloyd Cummings
II	1973	Carl Davis	54' 10"	Carver	Paul Jones & Lloyd Cummings
Ш	1974	Robbie Horton	55′ 6-1/4″	Lakeside	Jerome McDaniel
IV	1975	Clinton Momon	54' 4"	Bass	Lawrence Graves
V	1976	Clinton Momon	55′ 1″	Bass	Lawrence Graves
VI	1977	Cutis Sammons	57′ 4-1/2″	Butler	Gerry Saggus & Leigh Mund
VII	1978	Grady Jones	54' 9"	Gordon	Napoleon Cobb
VIII	1979	Steve Noles	50′ 5-1/2″	Warner Robins	Richard Findley
IX	1980	David Scandrett	57′ 11″	North Cobb	David Reddell
X	1981	Rory Graves	56′ 3-1/4″	Columbia	Brady Sigler
XI	1982	Lawrence Jackson	56′ 3-12″	North Fulton	Jerry Fraser
XII	1983	Benjamin Morris	57′ 2-1/4″	Clarkston	Dennis Beatty
XIII	1984	John Anderson	55′ 11-1/2″	Walton	Lee Gower
XIV	1985	Hiawatha Berry	54′ 9-3/4″	Winder-Barrow	Cook Holliday
XV	1986	Chris Howard	58′ 6-1/2″	West Laurens	Archie McRae
XVI	1987	Ward Ralston	60′ 1/4″	Westminster	Paul Koshewa
XVII	1988	Walter Tate	56′ 4″	Clarkston	Dennis Beatty
XVIII	1989	Walter Tate	61′ 1-1/2″	Clarkston	Lee Gower
XIX	1990	Toby Norwood	59′ 11-1/2″	Brookstone	Chico Lynch
XX	1991	Ben Talley	57′ 2-1/4″	Griffin	Erwin Ross
XXI	1992	Chris Turner	57′ 4″	S.W. DeKalb	Napoleon Cobb
XXII	1993	Adam Nelson	59′ 7″	Lovett	Sam Evins
XXIII	1994	Henry Simmons	56′ 9″	Cairo	Scott Starr
XXIV	1995	James Hugh	55′ 8-1/2″	S.W. DeKalb	Napoleon Cobb
XXV	1996	Reese Hoffa	58′ 8-12/″	Lakeside-Evans	David Machovec/Bruce Gaddy
XXVI	1997	Reese Hoffa	64′ 3-1/2″	Lakeside-Evans	David Machovec/Bruce Gaddy
XXVII	1998	Ray Miller	55′ 6-1/2″	McEachern	Lee Gower
XXVIII	1999	Ray Miller	58′ 10-1/4″	McEachern	Lee Gower
XXIX	2000	Jeremy Thomas	57′ 3-3/4″	Loganville	B. J. Smith
XXX	2001	Custavian Quarterman	60′ 8-1/2″	Westover	Ron Clanton
XXXI	2002	Kurt Quarterman	63′ 3/4″	Westover	Harley Calhoun
XXXII	2003	Justin Harp	60′ 4-3/4″	Lassiter	Edwin Hutcherson
XXXIII	2004	Matt Rumsey	59′ 9″	Marist	Jim Burnett
XXXIV	2005	Daniel Finnerty	56′ 6-3/4″	St. Pius X	Chad Garrison
XXXV	2006	Wesley Wright	60′ 7-3/4″	Villa Rica	David Thrower
XXXVI	2007	Wesley Wright	60′ 9″	Villa Rica	David Thrower
XXXVII	2008	Wesley Wright	60′ 10″	Villa Rica	Josh Miller
XXXVIII	2009	Davis Fraker	61′ 5-3/4″	McIntosh	Lee Belknap
XXXIX	2010	Davis Fraker	64′ 0-1/2″	McIntosh	Lee Belknap
XL	2011	Jordan Chambers	61′ 7-1/2″	Kell	Doug Orebaugh
XLI	2012	Davonte Lambert	55′ 9-3/4″	Burke Co.	Purvis Dukes



XLII - SHOT PUT CONTESTANTS - 2013

Flight	1 A -	PRIVATE		Flight	.1 A	- PUBLIC	
1 2 3 4 5 6 7 8	Joseph Ruggiers Andrew Williams Colin Mitchell Isaac Rochell John-Paul Reed Chase Carroll Bobby Marshburn Karim Dembele Jordan Pickerel	Athens Christian ELCA Walker ELCA Landmark Christian North Cobb Christian Athens Academy Tallulah Falls Athens Christian	44-03.00 45-03.50 45-05.00 46-01.50 47-04.50 47-07.00 49-09.00 49-10.00 56-08.50	1 2 3 4 5 6 7 8	Ramon Neal Micah Williams Bryan Ellis Corey Jewell Melvin Alexander Deontay Mincey Rufus Barns Micah Eason Montravis Adams	Greenville Terrell County Mitchell County Gordon Lee Hancock Central Claxton Charlton County Commerce Dooly County	43-03.00 43-03.50 43-04.00 43-05.00 44-01.50 44-02.50 45-00.50 45-11.00
		Flight 1	A	A		Flight 2	
1 2 3 4 5 6 7 8	Quintavious Cheatum Deion Bivens Tomond Hampton Dexter Smith Jay Fleming Ken'marquis Jews Ethan Hix Bruce Parham	Josey Fitzgerald Toombs County East Laurens Oglethorpe County Chattahoochee County Jefferson Cook	42-01.00 42-03.00 42-10.00 42-10.00 43-00.50 43-06.00 43-09.00 44-00.00	1 2 3 4 5 6 7 8	Johnathon Hunt Ivan Gonzalez Bryan Kato Randy Wade Conner Nations Tej Suber Nic McBride Sebastian Willer	Heard County Calhoun Thomasville Early County Jefferson Lovett Vidalia Calhoun	44-02.50 44-05.00 44-10.25 45-03.50 45-04.50 45-08.00 47-02.75 49-01.50
		Flight 1	A	AA		Flight 2	
1 2 3 4 5 6 7 8	Mitch Woodard Daiquan Jackson Dylan Truelove Raheim Everett Levi Adams Tyler Harris Michael Carter Patrick Chappell	Brantley County Elbert County North Hall Chapel Hill Franklin County Sonoraville Jackson North Hall	43-01.50 43-02.50 43-04.50 43-05.00 43-06.00 44-02.50 45-08.50 45-10.00	1 2 3 4 5 6 7 8	Kyle Greer Johnson DJ Prather Torace Sturgeon Ni-okal Reindorf Jameel Spencer Quintavious Latimer Jeff Chandler Daniel Haugh	St. Pius X Gordon Central Hart County Haralson County Woodward Academy Washington County East Jackson St. Pius X	45-11.50 46-08.50 47-07.50 48-01.50 48-06.00 48-09.00 49-06.50 52-07.75
		Flight 1	AA	AA		Flight 2	
1 2 3 4 5 6 7 8	Cole Cook Taylor Heflin Colin Giesey Timothy Bridges Jonah Williams Jermaine Conyers Kenneth Brinson Juwon Young	Carrollton Wayne County Alexander Jonesboro Marist Ridgeland Marist Albany	45-10.00 46-04.00 46-04.50 47-03.50 47-04.25 47-04.50 47-06.50 48-03.25	1 2 3 4 5 6 7 8	Don Mills Tim Castellanos Todd Wooten Brentavious Glanton Chris O'Neal Markiel Bowen Roc-M Nesbitt Shawayne Lawrence	Westover Alexander Banneker Monroe-Albany Westover Rutland Carver Atlanta Eagle's Landing	48-04.00 48-05.25 48-08.50 48-09.75 49-02.50 52-03.00 52-05.00 52-10.75
		Flight 1	AA	AAA	ı	Flight 2	
1 2 3 4 5 6 7 8	Sterling Burns Tyler Fragapane Jimah Bello Anthony Rolle Adajour Banks Connor Christian Jimal Mcbride Brian Cornish	Bradwell Institute Apalachee Clarkston Ware County Northside Warner Robins East Paulding Ware County Warner Robins	44-09.25 44-11.25 45-07.50 45-08.00 46-03.25 46-06.00 46-08.25 46-11.75	1 2 3 4 5 6 7 8	Brandon Whitehead Sean Hayden Darrion Bell Rod Trujillo Nathan Pelletier Brooks Hardy Seth Whitener Josh Whitener	Cedar Shoals Pope Drew Sprayberry Creekview McIntosh North Paulding North Paulding	47-00.00 47-01.25 47-06.50 48-08.50 48-08.50 49-06.25 51-00.25 56-01.00
		Flight 1	AAA	AA	A	Flight 2	
1 2 3 4 5 6 7 8	Lloyd Glenn Lenny Bishop Robert McCray Tyler Evans Isaiah Rogers Octavious Jackson Lonnie Perryman Trey Bartlett	Centennial North Forsyth Rockdale County Brookwood Campbell Colquitt County Westlake Marietta	44-11.50 45-05.00 47-07.00 47-11.50 48-01.75 48-04.75 48-09.50 49-08.25	1 2 3 4 5 6 7 8	Aj Harper Richard Delphin Joey Rutowski Joey Connors Zach Rhyneer Daivon Harris Jared Munday Jaylan Reid	Lowndes Roswell Dacula Harrison Habersham Central South Gwinnett Brookwood Hillgrove	50-04.75 50-10.00 51-03.00 51-04.50 51-09.00 52-09.50 52-10.50 55-04.25

167' 9"



CARL VEREEN



DISCUS THROW



GEORGIA HIGH SCHOOL RECORDS

AAAA	197'4"	Lamar, Brookwood	2004
AAAA	186′ 8″	Fraker, McIntosh	2010
AAA	197′ 10″	Berry, Winder-Barrow	1985
AA	177' 9"	Joel, Westminster	2009

Blue, Schley County

236' 6"

Mason Finley, Buena Vista, CO at Alamosa, CO

2009

CARL VEREEN TROPHY

Carl was an All-American tackle on the great Georgia Tech football team of 1956. He and his friend Fred Berman (see Shot Put) made an unbeatable team in the weights during the '55, '56, '57 years at Tech.

As SEC Discus Champion in 1955-56 and Shot Champion in 1955, Carl set and held for a number of years the coveted Drake Realty Record and still holds the Georgia Tech Discus Record of 175' 5-1/2" set in 1956.

Carl has succeeded in his business life and is quick to say that his athletic career has had a big hand in helping him in the competitive business world.

GEORGIA OLYMPICS DISCUS THROW BEST PERFORMANCE

2011

G.O.	YEAR	PARTICIPANT	DISTANCE	SCHOOL	COACHED BY
1	1972	Alex Bryan	161′ 5″	Jefferson	Jack Keen
II	1973	Sylvester Boler	159′ 10″	Laney	David M. Dupree
Ш	1974	Robbie Horton	170′ 6″	Lakeside-DeKalb	Jerome McDaniel
IV	1975	Ronald Simmons	169′ 5″	Warner Robins	Richard Findley
V	1976	Steve Boecler	167′ 2-1/2″	Dunwoody	Ben Kennedy
VI	1977	Steve Boecler	179′ 7″	Dunwoody	Ben Kennedy
VII	1978	Jeff Schoyer	174′ 1″	S.W. DeKalb	Fred Dawson
VIII	1979	Wally Cathon	167′ 11″	Jackson	Bo Wolfe
IX	1980	David Scandrett	172′ 7″	North Cobb	David Reddell
X	1981	Roger Kingdom	164′ 3″	Vienna	Harry Ward
XI	1982	Victor Perry	163′ 7″	Fitzgerald	Scott Starr
XII	1983	Thomas Regin	162′ 10″	Perry	Willie Street
XIII	1984	Nate Hill	169′ 3″	LaGrange	John Revere
XIV	1985	Hiawatha Berry	197′ 10″	Winder-Barrow	Cook Holliday
XV	1986	Hiawatha Berry	191' 10"	Winder-Barrow	Cook Holliday
XVI	1987	Norman Cowins	160′ 10″	Douglas Co.	Chet Forsh
XVII	1988	Walter Tate	162′ 4″	Clarkston	Dennis Beatty
XVIII	1989	Walter Tate	177′ 5″	Clarkston	Dennis Beatty
XIX	1990	Rob Carlson	175′ 1″	Duluth	Daryl Lussi
XX	1991	Don Bray	163′ 1″	Carrollton	Ed Dudley
XXI	1992	Chris Ward	176′ 3″	S.W. DeKalb	Napoleon Cobb
XXII	1993	Andre Bryant	156′ 6″	Northside-WR	Terry Gallaher
XXIII	1994	Juaquin Feazell	162′ 11″	Peach Co.	Charles Reid
XXIV	1995	Chad Scott	165′ 7″	Tattnall Co.	William Hall
XXV	1996	Corey Kinnebrew	177′ 8″	Rome	Andy Blackburn
XXVI	1997	Reese Hoffa	175′ 10″	Lakeside-Evans	David Machovec/Bruce Gaddy
XXVII	1998	Kibwe Johnson	176′ 2″	North Gwinnett	Andy Peevy
XXVIII	1999	David Schenek	175′ 4″	Lassiter	Jim Reichenbach
XXIX	2000	Tyler Biggins	175′ 2″	Washington Co.	Frank Lee
XXX	2001	Custavian Quarterman	185′ 5″	Westover	Ron Clanton
XXXI	2002	Jake Dunkleberger	174′ 10″	Lovett	Sam Evins
XXXII	2003	James Turnipseed	179′ 5″	Griffin	Erwin Ross
XXXIII	2004	Antonio Lamar	197′ 4″	Brookwood	Jerry Arnold
XXXIV	2005	Pierre Turner	175′ 1″	Collins Hill	Andrew Hudson
XXXV	2006	Israel Machovec	182′ 1″	Dacula	David Machovec
XXXVI	2007	Eric Gill	165′ 10″	Collins Hill	Andrew Hudson
XXXVII	2008	Daniel Drummond	171′ 9″	Flowery Branch	Shannon Mandeville
XXXVIII	2009	Davis Fraker	181′ 1″	McIntosh	Lee Belknap
XXXIX	2010	Davis Fraker	186′ 8″	McIntosh	Lee Belknap
XL	2011	Ray Drew	183′ 7″	Thomas Co. Centra	al Harry Skipper
XLI	2012	Dontrevious Ousley	192′ 5″	Westover	Harley Calhoun



XLII - DISCUS THROW CONTESTANTS - 2013

Fligh	t1 A -	PRIVATE		Flight	1 A	- PUBLIC	
1	Flint Geier	Mt. Pisgah	132-00	1	Levi Cribb	Charlton County	106-03
2	Bobby Marshburn	Athens Academy	135-09	2	Malcolm Harris	Hancock Central	112-05
3	Andrew Williams	ELCA	136-08	3	Joew Maldonado	Claxton	115-01
4	Reed McGuire	Landmark Christian	140-01	4	Ryan Burnett	Telfair County	118-04
5	Joseph Ruggiers	Athens Christian	141-03	5	Micah Williams	Terrell County	119-11
6	Chase Carroll	North Cobb Christian	141-07	6	Devin Hannans	Charlton County	120-08
7	Karim Dembele	Tallulah Falls	149-06	7 8	Isaiah Capain Bryton Wenzel	Schley County Baconton	122-09 124-07
8 9	Isaac Rochell Jordan Pickerel	ELCA Athens Christian	156-07 158-03	9	Marguez Heathe	Taliaferro County	127-06
J	Jordan Fickerei	Athens Christian		1	Marquez Ficatric	ranaierro County	127 00
		Flight 1	A	A		Flight 2	
1	Akeem Colquitt	Lamar County	115-03	1	Jay Fleming	Oglethorpe County	133-08
2	Chris Butler	Pelham	117-02	2	Harrison McCamy	Westminster	133-11
3	Damion Dixon	Bryan County	118-04	3	Jason Caslin	Lamar County	136-00
4	Greg Wright	Bacon County	121-08	4	Charlie Woerner	Rabun County	136-11
5	Hank Barns	Heard County	123-10	5	Ivan Gonzalez	Calhoun	139-07
6	Bryce Johnson	Screven County	124-02	6	Andrew Bartolomi	GAC	140-09
7 8	Skyler Esmann Shaquon Smith	Chattooga Fitzgerald	127-04 130-06	7 8	Shamar Slappy Sebastian Willer	Bleckley County Calhoun	141-04 151-11
0	Silaquoti Sillitti	ritzgeralu	130-06	٥	Sepastian vviller	Calilouii	131-11
		Flight 1	A	AA		Flight 2	
1	Michael Yates	Blessed Trinity	123-08	1	Austin Beauchamp	East Jackson	137-05
2	Dylan Freeman	White County	125-06	2	Tyler Carnes	Haralson County	138-08
3	Justin Odom	SE Bulloch	127-06	3	Drew Bryant	North Hall	143-07
4	Cody Fine	Pike County	128-07	4	Jameel Spencer	Woodward Academy	145-11
5	Tyler Harris	Sonoraville	128-11	5	Torace Sturgeon	Hart County	149-06
6	DJ Prather	Gordon Central	130-04	6	Destin Bennett	North Hall	151-10
7	Griffin Lamb	Woodward Academy	133-06	7	Dalton Whitfield	White County	157-05
8	Bernard Dawson	Thomson	136-08	8	Daniel Haugh	St. Pius X	171-05
		Flight 1	AA	AA		Flight 2	
1	Tyrell Smith	Ridgeland	130-00	1	Gino Fabrezio	Eagle's Landing	139-02
2	Michael Griffen	Eastside	131-01	2	Donald Daley	Redan	140-07
3	Taylor Heflin	Wayne County	132-01	3	Don Mills	Westover	147-03
4	Al Humphries	Howard	134-06	4	Crooks Delando	Carver-Atlanta	153-07
5	Cole Cook	Carrollton	135-09	5	Chris Washington	Burke County	154-02
6	Jayro Perez	SE Whitfield	136-05	6	Shawayne Lawrence	Eagle's Landing	157-08
7	Juwon Young	Albany	136-05	7	Roc-M Nesbitt Kenneth Brinson	Carver-Atlanta	164-06
8	Brenton Wimberley	Westover	136-09	8	Kenneth Brinson	Marist	175-00
		Flight 1	AA	AAA		Flight 2	
1	Nathan Pelletier	Creekview	127-07	1	Josh Whitener	North Paulding	137-05
2	DaMek Lewis	Woodland-Cartersville	129-01	2	Colton Quinones	Gainesville	138-05
3	James Young	Northside-Columbus	129-04	3	Sterling Burns	Bradwell Institute	139-06
4	Timothy Oliver	Northside-Columbus	132-03	4	Brooks Hardy	McIntosh	141-03
5	Anthony Rolle	Ware County	132-05	5	Quinton Johnson	Cedar Shoals	142-04
6	Tyler Vaughn	Union Grove	133-05	6	Quintis Maddox	Salem	145-09
7	Adajour Banks Brian Cornish	Northside WR	135-00	7 8	Josh Laughlin	Loganville	147-02
8	Brian Cornish	Warner Robins	135-05		Blake Jones	Harris County	149-06
		Flight 1	AAA	AA	1	Flight 2	
1	Bennie Bates	North Forsyth	129-03	1	Rashad Parks	Tift County	141-05
2	Jake Lund	Mill Creek	134-02	2	Keijne Thomas	Rockdale County	141-11
3	Dartavyous Walker	East Coweta	137-02	3	Tunde Ayinyala	Cherokee	145-04
4	Talley Redmond	Cherokee	137-06	4	John Patterson	Parkview	149-01
5	Eman Westmoreland	Central Gwinnett	138-04	5	Jaylan Reid	Hillgrove	153-06
6	Kaleb Kim	Mill Creek	139-04	6	Joey Connors	Harrison	156-10
7 8	Jared Munday	Brookwood	140-07 141-01	7 8	John Thomas	Marietta Poswall	159-09 168-05
O	Randy Anyanwu	Lovejoy	141-01	O	Richard Delphin	Roswell	168-05



BILLY WEEKS



POLE VAULT



GEORGIA HIGH SCHOOL RECORDS

NATIONAL HIGH SCHOOL RECORD

AAAAA	16′ 0″	Cheek, Mill Creek	2007
AAAA	15′ 6″	Ebbetts, Lee County	2010
AAA	16′ 8″	Malquist, Gainesville	2010
AA	16' 7-1/4"	Porter, Jefferson	2010
Α	14′ 7″	Ayres, Wesleyan	2011
AAA AA	16′ 8″ 16′ 7-1/4″	Malquist, Gainesville Porter, Jefferson	2010 2010

18′ 2-1/4″

Eric Eshbach, Orangefield High School, Austin, TX at Alamosa, CO

1999

BILLY WEEKS TROPHY

No improvement, whether in facilities or equipment, has been as dramatic as that in the Pole Vault. Fiberglass poles with flexibility of literally throwing the vaulter upward with little or no concern of how he lands since he falls on foam rather than sawdust, almost make pole vaulting a different game. Billy Weeks, a great Tech athlete from 1938 to 1941, was a pole vaulter of the earlier game. In the past, vaulters used a bamboo cane pole about 3" in diameter, heavy to carry and probably flexed only about 1". He depended on speed, muscle and body spring to do the job. The pole was a means and not an assist. Billy was SEC Champ, vaulting 13' 6" to win in 1941. In those days, it was a real triumph, and all that knew him would like to know just how high he could vault with today's facilities. Billy is a member of the Georgia Tech Athletic Hall of Fame, and is retired from Sears. Roebuck in Atlanta. We salute him for his athletic accomplishments and for what he has achieved in life - more than it would have been had track and field not been a part of his development.

GEORGIA OLYMPICS POLE VAULT BEST PERFORMANCE

G.O.	YEAR	PARTICIPANT		HEIGHT	SCHOOL	COACHED BY
1	1972	Alvin Lee		13′ 6″	Cairo	Tommy Taylor
II	1973	David Beckman		14′ 1-3/4″	Peachtree	Harold Patterson
III	1974	Doug Harris		13′ 4″	Appling Co.	William Alderman
IV	1975	Mike Sullivan		14′ 1-1/4″	Winder-Barrow	Cook Holliday
V	1976	Mike Sullivan	TIE	13′ 6″	Winder-Barrow	Cook Holliday
		Jeff Linton	TIE	13′ 6″	Lakeside	Jerome McDaniel
VI	1977	Mike Sullivan		14′ 4-1/4″	Winder-Barrow	Cook Holliday
VII	1978	Barry Odum		13' 9-1/2"	Headland	Emory Fears
VIII	1979	George Fleming		13′ 0″	Reidsville	Danny Scott
IX	1980	Terry Jay Phillips		14′ 0″	Carrollton	Nolan Wood & Jerry Arnold
X	1981	Jan Arvidsson		14′ 1-1/2″	Charlton Co.	James Pinion
ΧI	1982	Jon Morrow		14′ 0″	Carrollton	Nolan Wood & Jerry Arnold
XII	1983	Lester Dean		13′ 6″	Carrollton	Nolan Wood & Jerry Arnold
XIII	1984	Stoney Byrd		14′ 8-1/2″	Winder-Barrow	Cook Holliday
XIV	1985	Glen Šikes		14′ 9″ [*]	Parkview	Park Turner
XV	1986	Chris Keen		14′ 3″	Jefferson	Jack Keen
XVI	1987	Chris Keen		14′ 10″	Jefferson	Jack Keen
XVII	1988	Chris Keen		15′ 8″	Jefferson	Jack Keen
XVIII	1989	Terence Martin		14′ 1-1/2″	Jefferson	Jack Keen
XIX	1990	Judd Costley		14′ 9″ [′]	Carrollton	Ed Dudley
XX	1991	David McCollum		14' 1"	Franklin Co.	Ron Carter
XXI	1992	Jeremy Geigle		15' 0"	N. Gwinnett	Larry Sherrill
XXII	1993	Don Townley		14′ 6″	Winder-Barrow	Cook Holliday
XXIII	1994	Don Townley		14' 6"	Winder-Barrow	Cook Holliday
XXIV	1995	Chris Krebs		14′ 7″	Marist	Earl White
XXV	1996	Jamie Traylor		14′ 6″	Brookwood	Wayne Pierce
XXVI	1997	Ryan Lewis	TIE	13′ 6″	Roswell	Ray Langley
		Justin Sarave	TIE	13′ 6″	Carrollton	Craig Musselwhite
XXVII	1998	Ryan Lewis	TIE	14' 0"	Roswell	Ray Langley
		Mike Barron	TIE	14' 0"	Darlington	Glenn Getchell
XXVIII	1999	Brad Smith		14' 0"	Franklin County	Rick Moore
XXIX	2000	Brad Smith		14′ 6″	Franklin County	Rick Moore
XXX	2001	Brad Smith		15′ 7″	Franklin County	Rick Moore
XXXI	2002	Josh Cheek		14′ 1″	Oconee County	Josh Mize
XXXII	2003	Daniel Sherer		15' 0"	Cherokee	Robert Horn
XXXIII	2004	Jordan Scott		15' 0"	Oconee County	Tommy Jones
XXXIV	2005	Jordan Scott		16′ 6″	Oconee County	Josh Mize
XXXV	2006	Jordan Scott		16′ 7″	Oconee County	Josh Mize
XXXVI	2007	Cameron Cheek		16′ 0″	Mill Creek	Rik Moore
XXXVII	2008	Nate Woodason		14' 9-3/4"	Northwest Whitfie	d Jason Jackson
XXXVIII	2009	Paul Malquist		15′ 6″	Gainesville	Todd Wofford
XXXIX	2010	Paul Malquist		16′ 8″	Gainesville	Todd Wofford
XL	2011	Nikita Kirillov		15′ 3″	St. Pius X	Chad Garrison
XLI	2012	Tray Oates	TIE	15' 6"	Allatoona	David Ravenscraft
		James Wenk	TIE	15′ 6″	Harrison	Steve Childers
			_	-		



XLII - POLE VAULT CONTESTANTS - 2013

Fligh	tı A -l	PRIVATE		Fligh	t1 A	- PUBLIC	
1 2 3 4 5 6 7 8 9 10 11 12 13 14 15 16	Levi Cummings Joseph Watwood Josh Miller Ben Dubuque Eric Reynolds Sam Zoldock Jason Hatfield Hugh Duggan Ben Jones Tal Covington Stockton McGuire Jason Grimes Jacob Simmons James Davis Eric Flint Alex Cox	Athens Christian First Presbyterian First Presbyterian Our Lady of Mercy Providence Christian Mt. Pisgah Christian Athens Academy Darlington Brookstone Eagle's Landing Christian Landmark Christian Holy Innocents' Savannah Christian Tallulah Falls Walker Darlington	NH NH NH 9-06.00 10-00.00 10-06.00 10-06.00 11-00.00 11-00.00 11-06.00 12-00.00 12-00.00	1 2 3 4 5 6 7	Javier Martinez Izavious Hawkins Cameron Ponte Antravion Cole Evan Credeur Mikevion Hall Andrew Towns	Mt. Zion-Carroll Dooly County Claxton Turner County Claxton Turner County Gordon Lee	NH 7-00.00 8-00.00 10-00.00 10-00.00 10-00.00 11-06.00
Fligh	t1		A	A			
1 2 3 4 5 6 7 8	Ryan Horton Hunter Phillips Rashad Hughley Trent Minis Labon Green Gabe Carrillo Rigby Hoffman James Howard	Bryan County Jeff Davis Screven County Bryan County Early County Bremen Riverside Military Jefferson	10-06.00 10-06.00 10-06.00 10-06.00 11-00.00 11-00.00 11-06.00	9 10 11 12 13 14 15	Zach Durrence Jordan Walker Joseph Arnold Chandler Eckler William Stuart Mason Hamrick Jacob Echols Skylar Toney	Screven County Dublin Bleckley County Fitzgerald Westminster Jefferson Bleckley County Riverside Military	11-06.00 11-06.00 11-06.00 12-00.00 12-06.00 13-02.00 13-06.00
Fligh	t1		A	AA			
1 2 3 4 5 6 7 8	Cory Jenkins Andrew Manley Justice Ricketts Keenan Brown Kelby Withrow Charles James Will Check Andrew Simons	Dawson County White County North Hall Oconee County Sonoraville SE Bulloch Blessed Trinity Chapel Hill	11-00.00 11-00.00 11-00.00 11-06.00 11-06.00 12-00.00 12-00.00	9 10 11 12 13 14 15 16	Josh Mattila Wesley Walters Mitt Conerly Tucker Parrish William Willsey Jared Scotland David Curry Spencer Clapes	Sonoraville Oconee County Central Carroll Ringgold Woodward Academy Hart County Buford Woodward Academy	12-00.00 12-06.00 13-00.00 13-00.00 13-00.00 13-06.00 14-00.00
Fligh	t1		AA	AA			
1 2 3 4 5 6 7 8	Devonta Williams Joseph Choy Calvin Walker Jesus Torres Randell Waltower Jordan Phillips Joshua McCoy Julian Codina	Albany Upson-Lee West Laurens Dalton Cross Creek LaGrange Statesboro Lumpkin County	9-00.00 9-00.00 9-06.00 10-06.00 10-06.00 11-00.00 11-00.00	9 10 11 12 13 14 15	Shomari Gervin Shivam Patel Joseph Mosley Quintavious Moran Curtis Scott James Leverette Jawayln Brooks Tyler Craig	Grady Albany Carver-Atlanta Westover Burke County Alexander Grady Pickens	11-00.00 11-00.00 11-06.00 11-06.00 11-06.00 11-06.00 13-06.00 16-05.00
Fligh	t1		AA	AAA			
1 2 3 4 5 6 7 8	Ben Liu Nick Orcutt Owen Firebaugh Michael Furman Justin Thompson Tamarkus Baker Joshua Brue Tommy Little	Gainesville Warner Robins Dunwoody Greenbrier Winder-Barrow Clarke Central Thomas County Central Ola	11-00.00 11-00.00 11-00.00 11-00.00 11-00.00 11-00.00 11-06.00	9 10 11 12 13 14 15 16	Alex Anderson Blaine Ketchum Conner Bergh Hunter Arnold Hawk Hammer Richard Berthold Jeff Jernigan Tray Oates	Northgate Effingham County Northgate Allatoona Cambridge Starr's Mill Lakeside-DeKalb Allatoona	12-00.00 12-00.00 13-00.00 13-00.00 13-00.00 14-00.00 15-00.00
Fligh	t1		AAA	AA	A		
1 2 3 4 5 6 7 8	Geoffrey Sangson Tyler Shellnut Jake Hall Charlton Bassett Lyndon Lee Jimmy Rowe NaQuon Shelton Reece Morrow	Norcross North Gwinnett Mill Creek Mill Creek Walton Lassiter Marietta Brookwood	11-00.00 11-00.00 11-06.00 11-06.00 12-00.00 12-00.00 12-00.00 12-06.00	9 10 11 12 13 14 15	Andrew Atuan Donald Onyeanula Braden Evans Preston Hinkel Austin Wright Kuttler Smith Ethan Bilkert Taylor Wood	Parkview South Gwinnett North Cobb Milton Johns Creek Brookwood Lassiter Kennesaw Mountain	12-06.00 12-06.00 12-06.00 12-06.00 12-06.00 13-00.00 13-00.00 13-00.00



LEWIS GAINEY



TRIPLE JUMP



GEORGIA HIGH SCHOOL RECORDS

NATIONAL HIGH SCHOOL RECORD

AAAA	51′ 7-1/4″	Cooper, Clarke Central	1975
AAA	52′ 6-1/2″	Taylor, Sandy Creek	2008
AA	48′ 11-1/4″	Holland, Fitzgerald	1989
Α	48′ 3″	Sharpe, Glenville	1986

52' 10-1/2" Charles Mayfield, Pasadena Muir H.S. at Arcadia, CA

1980

LEWIS GAINEY TROPHY

One of the greatest performers in University of Georgia Bulldogs track history is Lewis Gainey. Lewis served as Head Track Coach at UGA for about 15 years. The Cairo native captained Georgia in 1965. He won the SEC Long Jump that year with an SEC meet record leap of 24'. He also won the Triple Jump with 49' 1-1/2".

Following graduation in 1966, Gainey won the United States Track and Field Federation Long Jump with 24'10-1/2" and the Triple Jump with 50' 6-3/4". Earlier, in Atlanta, he had his career best long jump with 25' 3" in the Southwestern USTAFF Meet.

In March 1977, Gainey started the Georgia Relays, which includes colleges and Georgia high schools. In 1982, Lewis was named SEC Coach of the Year and was an assistant coach for the National Junior Pan-American Team. His athletes earned many NCAA All-American honors and individual indoor and outdoor conference championships. In 1984, his 400-meter relay team won the NCAA championship. He has coached several Olympians.

GEORGIA OLYMPICS TRIPLE JUMP BEST PERFORMANCE

G.O.	YEAR	PARTICIPANT	DISTANCE	SCHOOL	COACHED BY
1	1972	David Knapp	48′ 7-1/4″	North Springs	David Johnson
II	1973	Jerome Hutchings	47′ 8″	Northeast	Alvin J. Copeland
III	1974	Harper Brown	49' 2-1/2"	West Rome	Robert Greene
IV	1975	Nate Cooper	51′ 7-1/2″	Clarke Central	Milton Bostic
V	1976	Larry Lowe	49′ 1-1/4″	N. Fulton	Jerry Frasier
VI	1977	Anthony Brown	47′ 10″	Cedar Shoals	Max Mayo
VII	1978	Anthony Brown	47′ 10″	Cedar Shoals	Max Mayo
VIII	1979	Freddie Gilbert	47′ 11″	Griffin	Erwin Ross
IX	1980	Oscar Harris	48' 2"	NE Macon	Walter Daniely
Χ	1981	Oscar Harris	49′ 3-1/2″	NE Macon	Walter Daniely
XI	1982	Albert Thomas	48' 2-1/2"	Southwest	Willie Goolsby
XII	1983	Steve Hicks	48′ 1/2″	Carrollton	Jerry Arnold & Nolan Wood
XIII	1984	Sheldon Dooley	47′ 7-1/2″	Therrell	Wallace B. Turner
XIV	1985	Richard Williams	47′ 7-1/2″	Walker	Anthony Golden
XV	1986	Shannon Sharpe	48′ 3″	Glennville	William Hall
XVI	1987	Rodney Russell	48' 2-1/4"	Newnan	Clint Wade
XVII	1988	Ricky Jones	48′ 3-1/2″	Southwest	Willie Goolsby
XVIII	1989	Kelsey Nash	50′ 1-1/4″	Westminster	Mark Cutbirth
XIX	1990	John Wynn	48′ 11-1/4″	Carrollton	Ed Dudley
XX	1991	Bobby Rogers	47′ 1/2″	Winder-Barrow	Cook Holliday
XXI	1992	Bruce King	47′ 7″	Monroe, Albany	Johnny Seabrooks
XXII	1993	Joe Laster	47′ 11″	Sumter County	Lloyd Brochu
XXIII	1994	Ephron Crump	48′ 1-1/4″	Cairo	Scott Starr
XXIV	1995	Craig Geter	48′ 11-1/4″	Monroe, Albany	Floyd Peterman
XXV	1996	Dwight Phillips	50′ 1-3/4″	Tucker	John Spruce
XXVI	1997	Henry Dasher	48' 8-1/2"	Appling County	Fred Priest
XXVII	1998	Tim Moon	46′ 10-1/4″	Elbert County	Brady Sigler
XXVIII	1999	James Butler	47' 7-3/4"	Bainbridge	Larry Clark
XXIX	2000	Adrian Borders	48' 6-1/2"	Berkmar	Scott Woodall
XXX	2001	Daniel Hutcherson	47′ 10-1/4″	Albany	Archie Chatmon
XXXI	2002	Jason Bell	48' 10-3/4"	Northside	Chad Alligood
XXXII	2003	Lazaris Evans	48' 9-1/4"	Mays	Terry Davis
XXXIII	2004	O'Darine Bassett	50′ 2-1/4″	Carrollton	Craig Musselwhite
XXXIV	2005	Kevin Dix	47′ 8.1/4″	Carrollton	Craig Musselwhite
XXXV	2006	Chris Hail	48'4"	Lovejoy	Elizabeth Godbey
XXXVI	2007	Christian Taylor	49′ 11-1/4″	Sandy Creek	Jamie Glover
XXXVII	2008	Christian Taylor	52′ 6-1/2″	Sandy Creek	Jamie Glover
XXXVIII	2009	Damian Johnson	49' 5-3/4"	Burke County	Purvis Dukes
XXXIX	2010	Kendrick Parker	48′ 9″	Druid Hills	Henrietta George
XL	2011	Kenneth Durden	47'3.750"	Lowndes	Terry Quinn
XLI	2012	Jamario Calhoun	49'9.000"	Cedar Shoals	Roger Edmonds



XLII - TRIPLE JUMP CONTESTANTS - 2013

Flight	t A -	PRIVATE		Flight	:1 A-	- PUBLIC	
1	Austin Joseph	Whitefield Academy	40-01.75	1	Tra Minter	Schley County	40-00.50
2	Caleb Cobb	Landmark Christian	40-04.00	2	Taylor Payne	GMC	40-02.00
3	Chandler Duggan	Darlington	41-04.00	3	Cornelius Taylor	Claxton	40-02.50
4	Candler Martin	Providence Christian	42-02.00	4	Ricky Bell	Telfair County	40-04.50
5	Elijah Burnette	Mt. Vernon	42-09.00	5	Tamarcus Thomas Keivionte Edwards	Hancock Central Hancock Central	40-10.50 41-00.75
6 7	Jonathan Raines John Towne	First Presbyterian North Cobb Christian	42-09.25 42-09.75	7	Dekerrio Ramsey	Commerce	41-00.75
8	Josiah Brooks	Athens Christian	44-00.00	8	Victor Brewton	Claxton	41-10.50
9	Demetrius McWhorter	Athens Christian	44-08.50	9	Michal Hudson	ECI	42-00.00
		Flight 1	H	A		Flight 2	
1	Chris Howard	Riverside Military	40-06.00	1	Jeffery Love	Metter	42-11.50
2	Mark Weaver	Jefferson	40-07.00	2	Gary Waller	Putnam County	43-03.25
3	Antone Bunbury	Screven County	41-00.00	3	Jacquille Johnson	Fitzgerald	43-09.25
4	Chandler Curtis	Calhoun	41-02.25 41-07.25	4 5	Deric Herring	Brooks County	44-01.75
5 6	Bradley Jefferson Tyler Williams	Washington-Wilkes Screven County	41-07.25	6	Jerry Butler Matavious Brooks	Northeast-Macon Brooks County	44-03.25 44-05.00
7	Trevor Shell	Temple	42-01.50	7	Xavier Eberhart	Oglethorpe County	44-07.25
8	George Myers	Laney	42-06.50	8	Micquavius Searcy	Lamar County	44-07.50
			_				
		Flight 1	A	AA		Flight 2	
1	Maurice Davis	Chapel Hill	40-08.25	1	Terry Lattimore	Jefferson County	43-03.75
2	Michael Doctor	Towers	40-10.75	2	Tyree Rakestraw	East Jackson	43-06.00
3	Kyle Whitlock	Tattnall County	41-11.50	3	Andrew Slanton	Sonoraville	43-07.50
4 5	Sirvaughn Hobdy Joseph Comer	Maynard Jackson Decatur	42-00.25 42-06.75	4 5	Malcom Lowe Mecole Hardman	Peach County Elbert County	43-10.00 43-10.75
6	Corbin Mitchell	Johnson-Savannah	42-06.75	6	Jackson Wallin	Lakeview-Ft. Oglethorpe	44-07.50
7	Damian Sanders	Washington County	42-09.75	7	Preston Smith	SE Bulloch	44-10.00
8	Wake Roberds	Oconee County	43-01.00	8	Fred Dorsey	St. Pius X	44-10.50
		Pliant 1		AA		Fileda 2	
4	A 1 D: :1	Flight 1				Flight 2	44 10 25
1 2	Andrus Brimidge Kelin Woodard	Stockbridge Cass	43-05.00 44-02.00	1 2	Donterious Copeland Johnathan Spikes	Westside-Macon Monroe Area	44-10.25 45-01.00
3	Maurice Boykin	Carrollton	44-06.00	3	Simon Shafack	Lanier	45-01.50
4	Quintin Hall	Alexander	44-06.00	4	Chris McBride	Redan	45-05.00
5	Jordan Colbert	Griffin	44-06.00	5	DeAntoine Cammons	Carrollton	46-01.50
6	Raquan Rice	Dutchtown	44-08.00	6	Kevin Williams	Monroe-Albany	46-03.00
7	Brandon Bawn	Rutland	44-08.50	7	Jeremiah Mercer	South Effingham	46-05.00
8	Devon Diamond	Cross Creek	44-09.50	8	Devon Valentine	Lanier	48-06.25
		Flight 1	AA	AAA		Flight 2	
1	Kevondre Hunt	Northside Warner Robins	43-03.75	1	DJ Ezell	Allatoona	44-09.50
2	Stephen Johnson	Bainbridge	43-06.75	2	Christian Walker	Mays	44-11.50
3	Josh Lott	Mundy's Mill	43-06.75	3	Tyjon Williams	Effingham County	45-00.00
4	Isaiah Zuber	Stephenson	43-08.00	4	Deangelo Yancey	Mays	45-02.25
5	Lasheon Strozier	Lithia Springs	44-00.00	5	Desman Martin	Bradwell Institute	45-02.75
6	Josh Bolton	Cedar Shoals	44-04.50	6	Daniel Roberts	Starr's Mill	45-07.75
7	Braxton Phipps	Pope	44-08.00	7	Joseph Spann	Ola	46-07.75
8	Rodriquos Harris	Warner Robins	44-08.75	8	Ventavius Sears	Northside Columbus	47-00.50
		Flight 1	AAA	IAA	4	Flight 2	
1	Deandre Watkins	Alpharetta	42-01.50	1	DeVontae Jackson	Wheeler	44-10.00
2	Orlando McKinley	Westlake	42-09.50	2	Kylon Drones	Woodstock	45-09.00
3	Charles Astin	Marietta	42-10.00	3	Odion Agbi	Grayson	45-11.00
4	Devin Knight	Hillgrove	43-00.25	4	Devin Monroe	Collins Hill	46-06.25
5	Bryce Glover	McEachern	43-11.00	5	Malik Frankllin	Newton	46-08.50
6 7	Gaylord Russell Iajah Hughes	Camden County Peachtree Ridge	43-11.75 44-04.00	6 7	Kenneth Fisher Jeremy McDuffie	Tri-Cities Shiloh	47-06.75 47-07.00
8	Nelson Herring	Valdosta	44-04.00	8	Preston Williams	Lovejoy	47-07.00
-			37.00	-			32.03



ED HAMM



LONG JUMP



GEORGIA HIGH SCHOOL RECORDS

NATIONAL HIGH SCHOOL RECORD

AAAAA	24'6.5"	Forbes, ML King	2009
AAAA	25'8-3/4"	Hill, Miller Grove	2009
AAA	25′ 6″	Taylor, Sandy Creek	2000
AA	24' 9"	Brown, Carrollton	1997
Α	24' 4"	Higgs, Athens Christian	2009

26' 4-3/4"

James Stallworth, Tulare High School at Norwalk, CA

1989

ED HAMM TROPHY

Ed Hamm was the first man from colleges in the United States to receive international Olympic recognition. He did well on the track in the 100, 220 and 440, but his real claim to fame was the Long Jump on the Olympic Team in 1928. After stellar performances wearing the gold and white at Georgia Tech, he set an Olympic record in Amsterdam with a jump of 25' 3" and came away as the first Georgian to claim an Olympic Gold Medal. His record stood for eight years. He later set a world record of 25' 11-3/4" which stood until the great Jesse Owens broke it in 1936. Ed was named to the Georgia Sports Hall of Fame in 1982. He lived in Portland, OR, but traveled in order to attend Georgia Olympics XI in 1982.

GEORGIA OLYMPICS LONG JUMP BEST PERFORMANCE

G.O.	YEAR	PARTICIPANT	DISTANCE	SCHOOL	COACHED BY
Ī	1972	Charles Glover	23′ 1″	NE Macon	Alvin Copeland
II	1973	Rudolph Cromartie	23' 3-1/4"	Smith	Eugene Rhodes
III	1974	Larry Lowe TIE	22' 8-3/4"	N. Fulton	Jerry Frasier
		Johnny Davis TIE	22' 8-3/4"	Bass	Lawrence Graves
IV	1975	Barnon Boykin	23' 3-3/4"	Carrollton	Larry Prather
V	1976	Anthony Tiggs	23′ 4″	Marietta	Earl Jackson
VI	1977	Charles Taylor	23′ 1-1/4″	Morgan Co.	Wayne Bradshaw
VII	1978	Charles Taylor	23′ 3/4″	Morgan Co.	Wayne Bradshaw
VIII	1979	Allen Buford	23′ 3″	Lakeshore	David Sexton
IX	1980	Jeff Bates	22' 7-1/2"	Butler	Derek Gilyard
X	1981	Jerome Winters	23′ 8″	Carrollton	Jerry Arnold & Nolan Wood
XI	1982	Jerome Winters	23' 5-3/4"	Carrollton	Jerry Arnold & Nolan Wood
XII	1983	Terrance Parks	23' 7-1/4"	Carrollton	Perry Holland
XIII	1984	LoRenso Daniel	23' 9-1/4"	Wrens	Marion Samuels
XIV	1985	David Reed	23' 7-1/4"	Lithonia	Ralph McReynolds
XV	1986	Alex Shell	24′ 1/4″	Carrollton	Jerry Arnold
XVI	1987	Corey Lawson	23′ 3-1/4″	Tompkins	Tommy Macon
XVII	1988	Randy Fuller	23' 9-3/4"	Spencer	Greg Hart
XVIII	1989	Randy Fuller	24′ 1/2″	Spencer	Greg Hart
XIX	1990	Gary Waller	24' 5-1/4"	Putnam Co.	Robert Childs
XX	1991	John Wynn	23' 3-3/4"	Carrollton	Ed Dudley
XXI	1992	Montrell McClendon	23' 9-3/4"	Carrollton	Ed Dudley
XXII	1993	Ramon Summerour	23′ 20″	Gainesville	David Dockery
XXIII	1994	Octavious Jones	22' 10"	Monroe-Albar	
XXIV	1995	Donate White	23' 10"	Columbia	Mark Kelley
XXV	1996	Kodi Coverson	24′ 1-1/2″	Westlake	Dallas Allen
XXVI	1997	Reggie Brown	24′ 9″	Carrollton	Craig Musselwhite
XXVII	1998	Tyrone Pope	22' 10"	Monroe Area	Tim Kemp
XXVIII	1999	Terrance Huey	24′ 4″	Marietta	Roscoe Googe & James Richards
XXIX	2000	Lee Thomas	24' 9-1/4"	Shaw	Edgar Johnson
XXX	2001	George Kitchens	23' 11-3/4"	Glenn Hills	James Miller
XXXI	2002	Richard Jones	24' 7-3/4"	Cedar Grove	Vaughn Shores
XXXII	2003	Aquavious Samuel	23' 10-3/4"	Jordan	Russell Scott
XXXIII	2004	O'Darine Bassett	23′ 11-1/4″	Carrollton	Craig Musselwhite
XXXIV	2005	Tim Grier	23' 10-1/4"	Hiram	Stan Halbrooks
XXXV	2006	Trey Charles	24' 2-1/2"	Marietta	Roscoe Googe & James Richards
XXXVI	2007	Trey Charles	24′ 1/2″	Marietta	Roscoe Googe & James Richards
XXXVII	2008	Christian Taylor	25' 6"	Sandy Creek	Jamie Glover
XXXVIII	2009	Stephen Hill	25' 8-3/4"	Miller Grove	Kenneth Bailey
XXXIX	2010	Senorise Perry	24′ 3″	Chattooga	Scott Jackson
XL	2011	Demarcus Simpson TII	E 23'5"	LaFayette	Jeff Suttle
			E 23'5"	Central-Carro	II Montrell McClendon
XLI	2012	Jonathan Jones TII	E 23' 11"	Carrollton	Craig Musselwhite
			E 23′ 11″	Coffee Co.	Jerry Hill



XLII - LONG JUMP CONTESTANTS - 2013

Fligh	t1 A -	PRIVATE		Flight	A -	PUBLIC	
1	Stanley Williams	George Walton	19-07.50	1	Montavious Chapman	Wheeler County	19-09.00
2	Oliver Cesar	Savannah Country Day	19-08.00	2	Dekerrio Ramsey	Commerce	20-00.00
3	Jervon Kyles	OLM	19-08.75	3	Jwan Hall	Central-Talbotton	20-00.25
4	Candler Martin	Providence Christian	19-10.00	4 5	Romeris Culver Markeese Bridges	Hancock Central Marion County	20-00.50 20-03.25
5 6	John Towne Demetris Robertson	North Cobb Christian Savannah Country Day	20-05.00 20-06.75	6	Daveron Reed	Charlton County	20-03.25
7	Jevius Terry	ELCA	21-01.25	7	Darvis Small	Claxton	20-05.00
8	Demetrius McWhorter	Athens Christian	21-01.75	8	Nathan Martin	Turner County	20-09.25
9	Christian Coleman	OLM	22-05.75	9	Taylor Payne	GMC	20-10.50
		Flight 1	A	A		Flight 2	
1	Juwuan Tolbert	Josey	20-04.50	1	Josh Johnson	Bremen	21-06.00
2	Jaquivus Cannon	East Laurens	20-06.50	2	Keyondre Wright	Greene County	21-07.50
3	Xavier Eberhart	Oglethorpe County	20-06.50	3	Fredrick Nelson	Long County	21-08.00
4	Cameron Seward	Westminster	20-08.50	4	Micquavius Searcy	Lamar County	21-10.00
5 6	Lawrence Austin Nygel Edmonds	Lamar County Westminster	20-10.00 21-00.00	5 6	Deric Herring Gary Waller	Brooks County Putnam County	21-10.50 21-10.50
7	Q Morgan	Pepperell	21-04.50	7	Chandler Curtis	Calhoun	21-10.30
8	DeJuan Miley	Brooks County	21-05.50	8	Romarius Gaulden	Fitzgerald	21-11.00
		Flight 1	A	AA		Flight 2	
1	Mecole Hardman	Elbert County	19-03.00	1	Jackson Wallin	Lakeview-Ft. Oglethorpe	21-02.25
2	Tyree Rakestraw	East Jackson	20-02.25	2	Kevin Johnson	Appling County	21-06.00
3	Terry Lattimore	Jefferson County	20-05.50	3	Brandon Norwood	Cedar Grove	22-00.50
4	Dwayne Dash	Johnson-Savannah	20-06.50	4	Zachorey Hart	Peach County	22-04.25
5	Jordan Vann	Appling County	20-10.25	5	Fred Dorsey Tyler Gibson	St. Pius X	22-05.75
6 7	P.J. Jackson Tony Hines	Dodge County Towers	20-11.75 21-00.75	6 7	Tre Owens	Peach County Chapel Hill	23-05.75 23-09.25
8	Kevon Hudson	North Oconee	21-02.00	8	K'Lan Harris	Henry County	23-10.00
		Flight 1	AA	AA		Flight 2	
1	Anthony Bush	Spalding	21-06.00	1	Demoton Boyd	LaGrange	22-06.50
2	Jermaine Baxley	Burke County	21-09.50	2	Chris McBride	Redan	22-09.00
3	Kamhad Magwood	Riverdale	21-10.50	3	Jeremiah Mercer	South Effingham	22-10.00
4	Jamal Hardge	Eastside	22-02.50	4	KeAndre Williams	West Laurens	22-10.50
5	Kadeem Buford	Cass	22-03.25	5	Demetrius Rooks	Carver Atlanta	23-00.50
6 7	Demek Kemp Nick Chubb	Monroe Area Cedartown	22-03.50 22-04.00	6 7	Johnathan Willman Nigel Hughes	NW Whitfield Stockbridge	23-01.50 23-05.00
8	Tyrone Brown	Glenn Hills	22-05.50	8	Kevin Williams	Monroe Albany	24-04.00
		Flight 1	AA	AAA	1	Flight 2	
1	Christian Cooper	New Manchester	20-07.00	1	Willy Dorcin	Sprayberry	21-10.50
2	Aaron Mcintosh	Riverwood	20-10.50	2	Jabari Nelson	Evans	21-10.30
3	Josh Hill	South Paulding	21-02.00	3	Rodriguos Harris	Warner Robins	22-01.50
4	Dj Ezell	Allatoona	21-02.50	4	Dayo Akendeli	Heritage	22-02.00
5	Dreko Statham	Clarke Central	21-03.00	5	Cameron Glenn	Stephenson	22-03.75
6 7	Marquett Simmons Avonte Boyd	Mt. Zion-Jonesboro Lithia Springs	21-06.00 21-07.00	6 7	Denzel Harper Christian Walker	Stephenson Mays	22-06.50 22-11.00
8	Jody Mathis	Apalachee	21-07.00	8	Justin Crawford	Hardaway	22-11.00
		Flight 1	AAA	AA	A	Flight 2	
1	Josh Marsh	Peachtree Ridge	20-06.50	1	Artice Hobbs	Newton	21-08.50
2	Montavious Atkinson	Langston Hughes	21-00.25	2	Jabari Johnson	Archer	21-09.00
3	Jordan Marion	Marietta	21-03.50	3	Dykare Hickey	Hillgrove	21-09.75
4	Bennett Barton	Roswell	21-03.50	4	Jarrid Williams	Lovejoy	21-10.00
5 6	Willie Ramsey Stephon Brownlee	Pebblebrook Newnan	21-05.25 21-06.00	5 6	Malik Frankllin Preston Williams	Newton	22-02.00 22-02.00
7	Jordan Dooley	Duluth	21-06.00	7	Kenneth Fisher	Lovejoy Tri-Cities	22-02.00
8	Alex Richemond	Centennial	21-08.25	8	Jeremy McDuffie	Shiloh	22-08.75
					-		



SONNY POSS



HIGH JUMP

NATIONAL HIGH SCHOOL RECORD

AAAA	7′ 3-1/2″	Edwards, Cedar Shoals	1983
AAA	7′ 2″	Hood, Glenn Hills	1992
AA	7′ 2″	Reynolds, Westminster	2010
Δ	7' 2-1/4"	Higgs Athens Christian	2009

7' 5-3/4" James White, Grandview, MO at Kansas City, MO 2009

SONNY POSS TROPHY

Sonny Poss is a firm believer in competitive athletics, for they prepare young men and women for situations which they are sure to meet in life. Sonny says, "Georgia Olympics offers an outstanding opportunity for recognizing those athletes who have worked hard to represent their schools." At the University of Georgia, he won nine letters! He lettered in basketball — three times including the Gator Bowl Championship in 1957; swimming — three times including SEC championship in medley relays; track - also three times. He won the SEC championship in the high jump as a sophomore and junior, setting a school record of 6' 4-1/2" and, in his senior year, he placed second. All of these accomplishments earned him the tremendous honor of being named Southeastern Conference "Best All-Around Athlete" in both his junior and senior years. Sonny has been an outstanding example, teacher and coach to young people in the public schools of Georgia and in the summers at Athens YMCA Camp in Tallulah Falls.

GEORGIA OLYMPICS HIGH JUMP BEST PERFORMANCE

G.O.	YEAR	PARTICIPANT	HEIGHT		SCHOOL	COACHED BY
I	1972	David Moss	6' 6-3/4"		Ringgold	Dennis Johnson
II	1973	Warner Brown	6′ 8″		Camp Smyrna	Ron Schomaker
III	1974	Bruce McDaniel	6' 6"		Waycross	Manuel Rivas
IV	1975	Dexter Rowland	6' 8-1/2"		Gordon	Napoleon Cobb
V	1976	Joe Bell	6' 8-1/4"		Laney	İsaac Arnold
VI	1977	John Threadgill	6′ 8″	TIE	Carollton	Vernon Wilkes
		Barry Crawford	6′ 8″	TIE	Douglas County	Chester Forsh
VII	1978	Dexter Jones	6' 8-3/4"		Cass	David Bishop
VIII	1979	Mack Reese	6′ 10″		Westover	John Palmer
IX	1980	Arthur Boykin	6' 9-1/2"		Carrollton	Jerry Arnold & Nolan Wood
X	1981	Arthur Boykin	6' 10-1/2"		Carrollton	Jerry Arnold & Nolan Wood
ΧI	1982	Skipper Wilbanks	7′ 1″		Ringgold	Phil Wooten
XII	1983	Dothel Edwards	7′ 3-1/2″		Cedar Shoals	Max Mayo
XIII	1984	Craig Musselwhite	6' 8-1/2"		Carrollton	Jerry Arnold
XIV	1985	Craig Musselwhite	6' 8-1/2"		Carrollton	Jerry Arnold
XV	1986	Chuck Ways	6′ 10″		LaGrange	John Reeves
XVI	1987	Robert Johnson	6′ 11″		Carrollton	Jerry Arnold
XVII	1988	Kevin Crist	6′ 10″		Woodward Acade	emy Larry Kroswek
XVIII	1989	Kevin Crist	6′ 10″		Woodward Acade	emy Larry Kroswek
XIX	1990	Thaddeus Hood	7′		Glenn Hills	Ben Mottley
XX	1991	Willie King	6′ 10″		Kendrick	lke Isom
XXI	1992	Thaddeus Hood	7′ 2″		Glenn Hills	Ben Mottley
XXII	1993	Jeff Sheppard	7′		McIntosh	Nelson Grist
XXIII	1994	Eric Bishop	7′		Murray County	James Anderson/Danny Harkleroad
XXIV	1995	Greg Hughes	6' 10-1/4"		Elbert County	Brady Sigler
XXV	1996	Calvin Shields	6′ 10″ [°]		Monroe Area	Tim Kemp
XXVI	1997	Jason Cornelius	7′ 1″		Clarke-Central	Christopher Mason
XXVII	1998	Clifford Culpepper	6′ 10″	TIE	LaGrange	· Greg Hart
		Orlando Wiley	6′ 10″	TIE	Banks County	John Bertrang
XXVIII	1999	Blake Sabo	6′ 8″	TIE	Carrollton	Craig Musselwhite
		Joe Snipes	6′ 8″	TIE	Tift County	Jeff Beckles
		Brian Foster	6′ 8″	TIE	Lanier County	Tim Huff
XXIX	2000	Pete Alexander	6′ 10″		Cass	David Bishop
XXX	2001	Kellen Miliner	6′ 10″	TIE	Warner Robins	Dean Hinz
		Josh Reid	6′ 10″	TIE	Collins Hill	Richard Ramsey
XXXI	2002	Gary Hines	6′ 10″	TIE	Pebblebrook	Preston Moses
		Pierre Ingram	6′ 10″	TIE	Stockbridge	Eric Watson
XXXII	2003	Arthur Hinton	6′ 11″		Cedar Shoals	Roger Edmonds
XXXIII	2004	Herbie Baines	6′ 10″		Chapel Hill	Jason Rakestraw
XXXIV	2005	Josh Bagley	7′ 0″		West Hall	Lloyd Herford
XXXV	2006	Chris Sanders	6′ 10″		Heritage	Chuck Landy
	2006	Larriques Cunningham	6′ 10″		Franklin County	Brian Barnhill
XXXVI	2007	James Hagan	6′ 10″	TIE	Northside-Warne	r Robins Bobby Gordon
		Jordan Jackson	6′ 10″	TIE	Hart County	Robbie Wilson
XXXVII	2008	Larry Henry	7'	TIE	Bradwell Institute	Emmett Watkins
		DJ Smith	7'	TIE	Lovejoy	Anthony McIntyre
XXXVIII	2009	Raymond Higgs	7' 2-1/4"	_	Athens Christian	Tim Cummings
XXXIX	2010	Maalik Reynolds	7' 2"		Westminster	Geoffrey Sudderth
XL	2011	Torian Ware	7′ 0″		Taliaferro County	Cory Hunter
XLI	2012	Brandon Goodman	6′ 10″		Etowah	Josh Shaw
		=	-			



XLII - HIGH JUMP CONTESTANTS - 2013

Fligh	nt 1 A -	PRIVATE		Fligh	nt 1 A - I	PUBLIC	
1	Miles Bearden	Darlington	5-06.00	1	Drew Gillis	Treutlen	5-08.00
2	Justin Wright	Providence Christian	5-06.00	2	Jatori Jones	Terrell County	5-10.00
3	Beau Franklin	Landmark Christian	5-06.00	3	Markeese Bridges	Marion County	5-10.00
4	Marquis Griffin	ELCA	5-06.00	4	Daveron Reed	Charlton County	5-10.00
5	Demetrius McWhorter	Athens Christian	5-06.00	5	Jamil McKee	Greene County	5-10.00
6	Jam Morris	First Presbyterian	5-06.00	6 7	Jonathan Thompson	Schley County Wlikinson County	5-10.00
7 8	Everett Pollard Drew Davis	Whitefield Academy Providence Christian	5-06.00	8	Kareem Sanders Blake Mathis	Terrell County	5-10.00 5-10.00
9	Taylor Snyder	Landmark Christian	5-06.00 5-06.00	9	Julian Roberts	Charlton County	5-10.00
				A			
Fligh							
1	Marquise Henderson	Oglethorpe County	5-08.00	9	Keyth Fightmaster	Calhoun	6-00.00
2	Will Caine	Calhoun	5-08.00	10	Caleb Jones	Mcintosh Co. Academy	6-02.00
3	Jmaan Bostic	East Laurens	5-08.00	11	Xavior Smith	Early County	6-02.00
4 5	Jordan Mack Tyler Thompson	Wesleyan Coosa	5-10.00 5-10.00	12 13	Ethan Stiles Deonte Ellis	Bremen Long County	6-02.00 6-02.00
6	Stevie Turner	Cook	5-10.00	14	Micquavius Searcy	Lamar County	6-04.00
7	Kenneth Wynn	Early County	5-10.00	15	Taurus Callaway	Laney	6-04.00
8	Arzayan Smith	Jordan	6-00.00	16	Josh McDaniel	Rabun County	6-04.00
Fligh	nt 1		A	AA			
1	Nigil Smith	SE Bulloch	5-10.00	9	Kyle Whitlock	Tattnall County	6-00.00
2	Quincy Wolff	Woodward Academy	5-10.00	10	P.J. Jackson	Dodge County	6-02.00
3	Rico Flemister	Chapel Hill	5-10.00	11	Kelsey Tolliver	Jefferson County	6-02.00
4	Nic Nesbitt	Gordon Central	5-10.00	12	Preston Smith	SE Bulloch	6-04.00
5	Felton Hatcher	Thomson	6-00.00	13	Brady Swilling	North Murray	6-04.00
6	Karlis Roberts	Cedar Grove	6-00.00	14	Layson Giles	Jackson County	6-06.00
7	Josh Foxx	Coahulla Creek	6-00.00	15	Deonte Smith	Franklin County	6-06.00
8	Arrington Farrar	Woodward Academy	6-00.00	16	Chance Baines	Cedar Grove	6-06.00
Fligh	nt 1		AA	AA			
1	Jarius Stanley	Sandy Creek	5-10.00	9	Greg Edwards	Cass	6-02.00
2	Caleb Crowley	Grady	5-10.00	10	Jordan Colbert	Griffin	6-02.00
3	Simon Shafack	Lanier	6-00.00	11	Derrick Jackson	Eastside	6-02.00
4 5	Felton Gray Warren Wright	Grady Eagle's Landing	6-00.00 6-00.00	12 13	Jeremy Caldwell-fabergas Justin Sumpter	Liberty County Sandy Creek	6-02.00 6-04.00
6	Andrew Omoregbe	Eagle's Landing	6-00.00	14	Kevin Williams	Monroe-Albany	6-04.00
7	Malik Sheppard	Carrollton	6-02.00	15	Sean-Michael Rand	Cross Creek	6-08.00
8	Ali Anderson	West Laurens	6-02.00	16	Malik Broughton	Veterans	7-02.00
Fligh	nt 1		AA	AA <i>I</i>	1		
1	Ziere Diggs	Bradwell Institute	6-00.00	9	Kameron Scott	SW DeKalb	6-02.00
2	Tyjon Williams	Effingham County	6-00.00	10	Jamelle Lanier	Jenkins	6-02.00
3	Cody Clements	Starr's Mill	6-02.00	11	Dominic Douglas	Bainbridge	6-02.00
4	Christian Walker	Mays	6-02.00	12	Brandon Williams	Forest Park	6-02.00
5	Robert Davis	Northside Warner Robins	6-02.00	13	Dominique Brown	Greenbrier	6-04.00
6	Michael Callaway	Warner Robins	6-02.00	14	Derrion Rakestraw	Sequoyah	6-04.00
7 8	Craig Cooper Melik Williams	Bainbridge North Paulding	6-02.00 6-02.00	15 16	Demetrius Simon Qua Stocks	Hiram Woodland Cartersville	6-06.00 6-08.00
			AAA		_		
Fligh							
1	Christian Smith	Grayson	5-10.00	9	Najee Morrison	South Gwinnett	6-02.00
2	Andre Harton	Alpharetta	5-10.00	10	Montavious Atkinson	Langston Hughes	6-02.00
3 4	Kentre Jackson Kendall Weeks	Camden County Habersham Central	6-00.00 6-00.00	11 12	Anthony Riddle Bailey Vitatoe	South Forsyth Brookwood	6-04.00 6-04.00
5	Michael Cheeks	Mill Creek	6-00.00	13	Joshua Hill	Newnan	6-04.00
6	Tanner Riddle	North Forsyth	6-02.00	14	John Paul Harley	North Gwinnett	6-04.00
7	Charles Astin	Marietta	6-02.00	15	Joseph Woodbury	Westlake	6-04.00
8	Shahid Mitchell	Norcross	6-02.00	16	DeVontre Young	Harrison	6-06.00
					•		



WILLIAM TATE



1600 METER RUN



GEORGIA HIGH SCHOOL RECORDS

NATIONAL HIGH SCHOOL RECORD

AAAAA	4:07.50	Hubers, McEachern	2007
AAAA	4:10.86	Grindstaff, Etowah	1988
AAA	4:12.6	Henderson, Druid Hills	1976
AA	4:05.3	King, St. Pius	1974
Α	4:17.02	Day, Landmark Chr.	1996

Alan Webb, Reston (VA) South Lakes HS at Arcadia, CA

3:59.51

2001

GEORGIA OLYMPICS 1600 METER RUN BEST PERFORMANCE

WILLIAM TATE TROPHY

This man did so much for others, received so much recognition and so many well-deserved honors that a summary here seems almost impossible.

Most everyone in Georgia knew him as the Dean of Men at the University of Georgia, Professor at McCallie School in Chattanooga, a fine speaker at any occasion, good conversationalist on any subject or just undoubtedly one of the nicest gentlemen that our Creator gave us the opportunity to know. Because of his inherent modesty, few people knew that he was a great athlete. Try these on: Southern Collegiate Mile Champion 1924-25; Southern AAU Mile Champion 1927; Southeastern Olympic Trials 3,000 Meter Champion 1928; set Georgia School 2-Mile Record of 10:07 in 1924; and Mile Record of 4:27 in 1926.

<u>G.O.</u>	YEAR	PARTICIPANT	TIME	SCHOOL	COACHED BY
1	1972	Ricky Watson	4:17.1	Walker	Wayne Huey
II	1973	Ricky Watson	4:12.7	Walker	Wayne Huey
Ш	1974	Ralph King	4:05.3	St. Pius X	George Sattele
IV	1975	Mark Thompson	4:14.0	Lakeside	Jerome McDaniel
V	1976	Daniel Henderson	4:12.2	Druid Hills	Steve DeLong
VI	1977	Jerome Williams	4:17.8	Therrell	Wallace Turner
VII	1978	Jeff Radcliffe	4:17.56	Pebblebrook	Murray Sanford
VIII	1979	Joey Herd	4:17.5	Osborne	Tommy Abston
IX	1980	David Strahl	4:16.69	Tucker	Kirk Pfrangle
Χ	1981	Clinton Prouty	4:20.98	Riverdale	Richard Westbrook
XI	1982	Alan Drosky	4:14.8	Riverdale	Richard Westbrook
XII	1983	Dean Thompson	4:18.87	Riverdale	Richard Westbrook
XIII	1984	Randy Ashley	4:18.08	Riverdale	Jack Parish
XIV	1985	James Flack	4:12.86	Gordon	Kent Sanderson
XV	1986	Mike Edwards	4:18.80	Gordon	Ronald Mitchell
XVI	1987	Travis Grindstaff	4:15.09	Etowah	Lonnie Martin
XVII	1988	Travis Grindstaff	4:10.86	Etowah	Rick Bragg
XVIII	1989	Gibbs Knotts	4:20.81	Shiloh	Willie McKenzie
XIX	1990	Eric O'Brien	4:14.27	Westminster	Mark Cutbirth
XX	1991	Kevin Graham	4:15.98	Riverdale	Donald Shockley
XXI	1992	Eric O'Brien	4:14.27	Westminster	Mark Cutbirth
XXII	1993	Sidney Stegall	4:14.16	Cartersville	David Matherne
XXIII	1994	Eric Teemer	4:20.18	Westover	Ron Clanton
XXIV	1995	Derrick Peterson	4:17.43	Lovejoy	Steve Hughes
XXV	1996	Matt Day	4:17.02	Landmark Christia	n Bill Thorn
XXVI	1997	Joseph Stegall	4:16.30	Cartersville	David Matherne
XXVII	1998	David Johnson	4:19.39	Tift County	Tim Glanton
XXVIII	1999	Will Howard	4:18.99	Walton	Tom Williams
XXIX	2000	Joe Thorne	4:15.54	Lakeside-DeKalb	Bill Chadwick/Eddie Roberts
XXX	2001	Joe Thorne	4:12.49	Lakeside-DeKalb	Bill Chadwick/Eddie Roberts
XXXI	2002	Joe Thorne	4:14.56	Lakeside-DeKalb	Bill Chadwick/Eddie Roberts
XXXII	2003	David Herren	4:17.46	Rome	Franco Perkins
XXXIII	2004	Ryley Miller	4:19.25	S. Gwinnett	Josh Lovelady
XXXIV	2005	Ben Hubers	4:20.79	McEachern	Michael Taylor
XXXV	2006	Ben Hubers	4:12.97	McEachern	Michael Taylor
XXXVI	2007	Ben Hubers	4:07.50	McEachern	Michael Taylor
XXXVII	2008	Miles Svoboda	4:18.99	Pope	Pete DeWeese
XXXVIII	2009	Kirubel Erassa	4:17.36	Grayson	Rob Blaszkiewicz
XXXIX	2010	Kirubel Erassa	4:08.24	Grayson	Rob Blaszkiewicz
XL	2011	James Dwyer	4:15.38	Dunwoody	Brad Hendrickson
XLI	2012	Zane Coburn	4:15.29	Grady	Delbert Ellerton



XLII - 1600 METER RUN CONTESTANTS - 2013

Lano			A-PR	IVA	TE		
Lane							
1	Robby Keough	Whitefield Academy	4:22.00	9	Holt Merkle	Whitefield Academy	4:43.00
2	Joshua Rogers	Pace Academy	4:30.46	10	Kurt Crymes	Athens Academy	4:43.78
3	Reilly Friedman	Galloway	4:31.53	11	Morgan Bishoff	Athens Christian	4:44.04
4	Grant Hicks	Mt. Pisgah	4:35.00	12	Morgan McNeill	George Walton Academy	4:45.05
5	Henry Dwyer Paul Orr	Athens Academy Landmark Christian	4:38.39	13	Patrick Hague	First Presbyterian	4:54.55
6			4:38.78 4:39.59	14	Will Martin	First Presbyterian	4:56.73
7 8	Tommy Hamlin	ELCA	4:39.59 4:40.00	15 16	Josh Cooper Michael McCormack	Aquinas	4:58.03 4:58.26
8	Avery Cypress	Darlington				Aquinas	4:58.26
Lane			A - Pl	JRL	.IC		
1	Bryton Wenzel	Baconton	4:48.00	9	Will Archer	GMC	5:13.27
2	Mark Brannen	Jenkins County	4:55.30	10	Robert Bledsoe	Irwin County	5:19.16
3	Alex Dillard	Claxton	5:02.17	11	Matt Tacey	Claxton	5:21.37
4	Dylan Smith	Gordon Lee	5:02.41	12	Rickyeon Jenkins	Telfair County	5:22.08
5	Radius Adams	Dooly County	5:08.78	13	Bryce Cosby	Schley County	5:23.77
6	Nahumn Mendozza	Commerce	5:10.20	14	Jalen Reid	Calhoun County	5:28.00
7	Garrett McAllister	Gordon Lee	5:11.23	15	Cody Carden	Baconton	5:31.00
8	Juan Gonzalez	Montgomery County	5:13.01	16	Luis Zermano	Terrell County	5:32.00
Lane			A	A			
1	Orlando Burgos	Heard County	4:31.34	9	Nigel Dixon	Jordan	4:50.08
2	Jordan Flowers	Westminster	4:35.39	10	Travet Witherspoon	Thomasville	4:50.15
3	Eddie Stafford	Spencer	4:36.63	11	Guthrie Edwards	Pelham	4:51.11
4	Jag Gangemi	Westminster	4:40.00	12	Ben Hensley	GAC	4:51.14
5	Jonathan Davison	Early County	4:41.68	13	Jacob Adams	Jefferson	4:51.43
6	Christan Stevens	Model	4:44.03	14	Alex Parrish	Jefferson	4:51.84
7	Miller Kettle	GAC	4:45.10	15	Servio Martinez	Murray County	4:52.09
8	Sam Geha	Benedictine	4:46.13	16	Eli Belflower	Bleckley County	4:55.17
Lane			A	AA			
1	Caleb Teachout	Pike County	4:30.87	9	River Holifield	Woodward Academy	4:36.83
2	Calvin Tirrell	St. Pius X	4:32.24	10	Cole Thornton	North Oconee	4:37.12
3	Paul McCloud	Chapel Hill	4:33.09	11	Austin Thompson	White County	4:37.43
4	Ben Sowell	Blessed Trinity	4:33.30	12	John Isaac Smith	Oconee County	4:38.55
5	Austin Sprague	St. Pius X	4:33.70	13	Harper Sigler	North Oconee	4:40.25
6	Isaac Pacheco	North Murray	4:33.91	14	Cameron Lord	Chapel Hill	4:40.29
7	Bryce Schuebert	North Hall	4:34.15	15	D'Michael Reddick	Swainsboro	4:42.69
8	Ross Morris	Hart County	4:36.33	16	Zack Hill	North Hall	4:42.80
Lane			AA	AA			
1	Daniel Navarro	Marist	4:20.39	9	Jordan Dunwoody	Dutchtown	4:35.10
2	Andrew Coggins	LaGrange	4:26.32	10	Caleb Watson	Mary Persons	4:35.71
3	Hakeem Mustafaa	Shaw	4:28.39	11	Broc Ducharme	Alexander	4:36.77
4	Daniel Broadhead	Wayne County	4:30.21	12	Brian Cato	Eagle's Landing	4:37.28
5	Drew Bellows	Pickens	4:33.33	13	Dwayne Harry	Griffin	4:38.60
6	Sam Bowie	LaGrange	4:34.34	14	Clay Woolfolk	Veterans	4:39.15
7	Michael Thurston	Marist	4:34.67	15	Semere Araya	Chamblee	4:40.52
8	Jimmy Mehserle	Perry	4:34.86	16	Reshawn Robinson	Monroe Albany	4:40.71
Lane			AA	AA!	1		
1	Brad Hort	McIntosh	4:22.20	9	Abraham Perez	Northside-Columbus	4:31.42
2	Josiah Jenkins	Cedar Shoals	4:23.00	10	Logan Poteet	Kell	4:31.42 4:32.46
3	Brandon Cromer	Union Grove	4:24.98	11	Davis Stockwell	Lakeside-DeKalb	4:33.65
4	Logan Hughes	Greenbrier	4:26.96	12	Alex Martinez	Winder-Barrow	4:33.81
5	Chase Fowers	Lakeside Evans	4:27.48	13	Christian Bowles	Lakeside-Evans	4:34.33
6	Patrick Fleming	Pope	4:29.18	14	Nick Ashmead	Flowery Branch	4:34.63
7	Jacques Williams	SW DeKalb	4:29.60	15	Gunnar Stormark	Pope	4:34.90
8	Josh Salter	Northview	4:30.69	16	Chase Harris	Bainbridge	4:39.62
Lane			AAA	AA	A		
1	Brian Sullivan	Walton	4:23.15	9	Tyler Woodrome	Mill Creek	4:32.28
1 2	Nathan Riech	vvalton Milton	4:23.15 4:25.06	10	Josh Brickell	Peachtree Ridge	4:32.28 4:32.44
3	Turner Ozmer	Kennesaw Mountain	4:25.06 4:27.87	10	Jake Bagwell	Marietta	4:32.44 4:33.94
4	Drew Kelley	Roswell	4:27.87 4:28.33	12	Nick Schofer	Parkview	4:33.94 4:34.01
5	Kenan Farmer	Walton	4.28.55 4:28.55	13	Bryan Kamau	Shiloh	4:34.26
6	Ben Pleak	Marietta	4:30.12	14	Tommy Templeman	Brookwood	4:34.39
7	Spencer Borchelt	Harrison	4:30.64	15	Nick Del Guercio	Norcross	4:34.86
8	Alex Grady	Newton	4:31.18	16	Arman Rehmann	Norcross	4:35.37

9:26.4

Α



GA TECH



METER RUN



GEORGIA HIGH SCHOOL RECORDS

AAAAA 8.52.835 Anyan, Brookwood 2010 AAAA 9:04.7 Grindstaff, Etowah 1988 AAAA 9:04.7 Nelson, LaGrange 1975 AAA 9:07.0 Henderson, Druid Hills 1976 AA 8:52.5 1974 King, St. Pius X

Sweitzer, Pace Acad.

8:24.23

NATIONAL HIGH SCHOOL RECORD

German Fernandez, Riverbank HS at Norwalk, CA

2008

GEORGIA OLYMPICS 3200 METER RUN BEST PERFORMANCE

1984

ROBERT ALDRIDGE **TROPHY**

In the years from 1935-38, Chick Aldridge carved a name in the cinder tracks of the U.S.A. The Southeastern Conference Championship for the Two Mile belonged to him for three consecutive years in the time period of 1936-38 and three times he was on the SEC Cross Country championship squad. He was the 1938 Georgia Tech track captain and was considered among the top four Two Milers in the U.S.A. during the years 1935-36. Chick once held Georgia Tech records for both the One Mile (4:20.8) and Two Mile (9:21.2). In 1938, Chick was handed a diploma in one hand and orders to report for service in World War II in the other. He joined the Air Force and served as Lieutenant. Chick was killed in action in China in 1944.

G.O.	YEAR	PARTICIPANT	TIME	SCHOOL	COACHED BY
1	1972	Tommy Thompson	9:36.6	Monroe	Bobby Tanner
II	1973	Ralph King	9:10.9	St. Pius X	George Sattele
III	1974	Ralph King	8:52.5	St. Pius X	George Sattele
IV	1975	Willie Nelson	9:08.1	LaGrange	Chico Lynch
V	1976	Gary Gaymon	9:08.7	Butler	Gerry Saggus
VI	1977	Chase Van Valkenburg	9:30.8	Avondale	David Harper
VII	1978	Jeff Radcliffe	9:22.30	Pebblebrook	Murray Sanford
VIII	1979	Sam Shirley	9:23.51	Warner Robins	Richard Fendley
IX	1980	Carl Nordheim	9:21.69	Walton	Lee Gower
X	1981	Clinton Prouty	9:26.6	Riverdale	Richard Westbrook
XI	1982	Louis Murphy	9:15.75	Woodward	Marion Blume
XII	1983	James Flack	9:30.69	Gordon	Ted Smith
XIII	1984	James Flack	9:20.76	Gordon	Ted Smith
XIV	1985	James Flack	9:17.20	Gordon	Kent Sanderson
XV	1986	Travis Grindstaff	9:29.28	Etowah	Rick Bragg
XVI	1987	Travis Grindstaff	9:19.98	Etowah	Rick Bragg
XVII	1988	Travis Grindstaff	9:04.7	Etowah	Rick Bragg
XVIII	1989	Gibbs Knotts	9:19.21	Shiloh	Willie McKenzie
XIX	1990	Kevin Graham	9:27.30	Riverdale	Donald Shocklet
XX	1991	Kevin Graham	9:14.09	Riverdale	Donald Shocklet
XXI	1992	Eric O'Brien	9:14.96	Westminster	Mark Cutbirth
XXII	1993	Ben Boyd	9:22.87	Lassiter	Barbara VanderVeen
XXIII	1994	Aaron Bishop	9:30.67	Rome	Andy Blackburn
XXIV	1995	Jeremy Campbell	9:32.69	Brookwood	Jerry Arnold
XXV	1996	Derrick Peterson	9:20.34	Lovejoy	Steve Hughes
XXVI	1997	Josh Crowfoot	9:17.27	South Gwinnett	Dave Mudd
XXVII	1998	David Johnson	9:36.54	Tift County	Tim Glanton
XXVIII	1999	Nathan Kosiba	9:32.84	Landmark Christia	an Bill Thorn
XXIX	2000	lan Dickinson	9:21.72	Milton	Dick Duncan
XXX	2001	Joe Thorne	9:06.11	Lakeside-DeKalb	Bill Chadwick/Eddie Roberts
XXXI	2002	Joe Thorne	9:10.73	Lakeside-DeKalb	Bill Chadwick/Eddie Roberts
XXXII	2003	David Herren	9:17.84	Rome	Franco Perkins
XXXIII	2004	Ryley Miller	9:27.76	S. Gwinnett	Josh Lovelady
XXXIV	2005	Ben Hubers	9:21.21	McEachern	Michael Taylor
XXXV	2006	Ben Hubers	9:05.89	McEachern	Michael Taylor
XXXVI	2007	Ben Hubers	9:03.11	McEachern	Michael Taylor
XXXVII	2008	Taylor Lord	9:27.64	Chapel Hill	Ben Ford
XXXVIII	2009	Tyler Anyan	9:21.99	Brookwood	William Shields
XXXIX	2010	Tyler Anyan	8:52:83	Brookwood	William Shields
XL	2011	Cody Barger	9:07.12	North Hall	Joe Bradshaw
XLI	2012	Josh Brickell	9:10.40	Peachtree Ridge	Ron Clanton

XLII - 3200 METER RUN CONTESTANTS - 2013

Lane			A - PR	IVA	TE		
1 2 3 4 5 6 7	Reilly Friedman Joshua Rogers Shane Sullivan Paul Orr Adam Hearn Brandon Regan Spencer Fields Kurt Crymes	Galloway Pace Academy Mt. Pisgah Landmark Christian Athens Academy Landmark Christian Darlington Athens Academy	9:55.75 10:00.19 10:05.95 10:13.06 10:22.02 10:25.45 10:26.19 10:27.08	9 10 11 12 13 14 15	Morgan Bishoff James Watkins George Litchfield Joey Carr Michael McCormack Josh Cooper Will Martin Nicholas Heldt	Athens Christian Providence Christian Walker Mt. Paran Christian Aquinas Aquinas First Presbyterian Savannah Christian	10:34.16 10:40.41 10:48.14 10:55.91 10:56.04 11:00.60 11:02.37 11:15.11
Lane			A-PU	IBLI	C		
1 2 3 4 5 6 7 8	Robert Bledsoe Denzel Scott Mark Brannen Elijah Dixon Nahumn Mendozza Alex Dillard Jacob Knight Isreal Sanchez	Irwin County Irwin County Jenkins County Marion County Commerce Claxton Telfair County Montgomery County	10:23.45 10:32.44 10:54.50 11:18.85 11:19.52 11:25.47 11:28.02 11:34.53	9 10 11 12 13 14 15 16	Juan Gonzalez Tyler Little Jose Rodriquez Sebastian Dykes Luis Zermano Brad Woodard Dylan Bostick Tobias Clay	Montgomery County Twiggs County Commerce Baconton Terrell County Mt. Zion-Carroll Baconton Terrell County	11:45.90 11:56.28 12:10.21 12:11.00 12:22.00 12:24.90 12:34.00 13:11.00
Lane			A	A			
1 2 3 4 5 6 7 8	Orlando Burgos Jordan Flowers Damian Porter Harry O'Connor Miller Kettle Tim Murphy Guthrie Edwards Robert Kunce	Heard County Westminster Chattooga Westminster GAC Dade County Pelham Wesleyan	9:53.88 9:59.06 10:17.14 10:24.20 10:30.51 10:33.92 10:35.64 10:39.60	9 10 11 12 13 14 15	Will White Servio Martinez Nigel Dixon Logan Bridges Daniel Hoffman Brett Bailey Justin Perry Sid Wightman	Thomasville Murray County Jordan Bleckley County Benedictine Pelham Jordan Oglethorpe County	10:43.99 10:46.69 10:47.84 10:51.28 10:52.92 10:54.55 10:57.34 10:59.44
Lane			A	AA			
1 2 3 4 5 6 7 8	Witt Nix Austin Sprague Caleb Teachout Andrew Anastasiades Matt Munns Tucker LoCicero Patrick O'Grady Isaac Pacheco	North Hall St. Pius X Pike County St. Pius X Blessed Trinity North Hall Blessed Trinity North Murray	9:46.62 9:57.94 9:58.17 9:58.87 9:59.78 10:03.59 10:03.95	9 10 11 12 13 14 15 16	Ross Morris Matthew Morris Austin Thompson Sam Hannon Tyler Jones Cole Thornton Jelani Omari Cameron Lord	Hart County Oconee County White County Islands North Oconee North Oconee Chapel Hill Chapel Hill	10:21.13 10:21.16 10:21.82 10:24.46 10:25.35 10:26.30 10:37.59 10:45.04
Lane			AA	AA			
1 2 3 4 5 6 7 8	Daniel Navarro Hakeem Mustafaa Daniel Broadhead Jack Leahey Sam Bowie Jimmy Mehserle Broc Ducharme Joe Mayes	Marist Shaw Wayne County Marist LaGrange Perry Alexander River Ridge	9:31.96 9:34.49 9:42.44 9:45.92 9:56.37 9:58.20 10:02.44 10:04.70	9 10 11 12 13 14 15	Joseph Bridges Brody Cook Brian Cato Jackson Reid Reshawn Robinson Michael Rowlands Clay Woolfolk Jordan Dunwoody	Columbus NW Whitfield Eagle's Landing Perry Monroe-Albany Veterans Veterans Dutchtown	10:08.76 10:16.15 10:19.66 10:20.85 10:26.25 10:27.35 10:28.06 10:29.18
Lane			AA	AAA	l		
1 2 3 4 5 6 7 8	Sidney Speir Brandon Cromer Christian Bowles Chase Fowers Josiah Jenkins Logan Poteet Chase Harris Jacques Williams	McIntosh Union Grove Lakeside-Evans Lakeside-Evans Cedar Shoals Kell Bainbridge SW DeKalb	9:35.77 9:39.54 9:40.94 9:42.56 9:46.50 9:48.37 9:49.63 9:50.48	9 10 11 12 13 14 15	Josh Salter Davis Stockwell James Slavik Nick Ashmead Justin Fortner Conner Dalrymple Muhammad Elosta Steven York	Northview Lakeside-DeKalb Flowery Branch Flowery Branch Loganville Union Grove Pope Pope	9:51.30 9:54.10 9:54.83 10:02.18 10:06.35 10:07.89 10:14.62 10:17.10
Lane			AAA	AA	A		
1 2 3 4 5 6 7 8	JC Cornett Ben Pleak Kenan Farmer Drew Kelley Jonathan Moses Alex Dunlap Owen Bailey Conner Ennis	Woodstock Marietta Walton Roswell Collins Hill Kennesaw Mountain Woodstock Harrison	9:44.43 9:48.98 9:49.06 9:49.60 9:49.87 9:49.95 9:50.04 9:50.17	9 10 11 12 13 14 15	Kevin Mills Josh Brickell Alex Grady Jake Bagwell Nick Del Guercio Nick Schofer Tommy Templeman Nahom Solomon	Peachtree Ridge Peachtree Ridge Newton Marietta Norcross Parkview Brookwood Shiloh	9:50.27 9:50.51 9:52.14 9:53.42 9:58.33 9:58.77 9:58.80 10:14.05



GEORGE GRIFFIN



400 METER RELAY

GEORGIA HIGH SCHOOL RECORDS

AAAA 40.64 Miller Grove 2009 AAA 41.190 Cedar Grove 2011 AA 1996 41.65 **Elbert County** Α 41.912 **Dooly County** 2010

NATIONAL HIGH SCHOOL RECORD

39.76
Fort Worth High School at Wyatt, TX
1998

GEORGIA OLYMPICS 400 METER RELAY BEST PERFORMANCE

GEORGE GRIFFIN TROPHY

Coach George Griffin's Cross Country teams won 10 Southeastern Conference meets. Coach Griffin not only produced many great teams while he was Head Track Coach, but he also helped to develop many outstanding athletes, many of whom are honored for their performance in this program.

He served on the National Track and Field Rules Committee and contributed much of his time, talents and efforts for better track programs through the state and country. Dean Griffin authored "Griffin, You're A Great Disappointment to Me," which reminisced through many years of association at Georgia Tech and the many great personalities at the school he loved. In the same way that George Griffin loved his institution and its people, the institution and its people love and respect him and his memory. It is an honor for this community to name the 400 Meter Relay trophy for this gentleman.

<u>G.O.</u>	YEAR	SCHOOL	TIME	COACH
l	1972	S. W. Atlanta	42.5	James L. Jackson
ii	1973	S. W. Macon	42.6	Woody Chapman
iii	1974	Josey	43.0	Arthur Williams
IV	1975	Hardaway	41.7	Wallace Davis
V	1976	Griffin	41.9	Johnny Goodrum
VI	1977	Hardaway	42.1	Grady Elmore
VII	1978	Griffin	41.84	Johnny Goodrum
VIII	1979	Griffin	42.6	Erwin Ross
IX	1980	Columbia	42.42	Brady Sigler
X	1981	Griffin	42.10	Erwin Ross
XI	1982	Northside-Atlanta	41.41	Joseph Carpenter
XII	1983	Columbia	42.06	Brady Sigler
XIII	1984	Bass	42.30	Lawrence Graves
XIV	1985	Griffin	42.10	Erwin Ross
XV	1986	Warner Robins	41.39	Richard Fendley
XVI	1987	S.W. DeKalb	41.97	Raymond Bonner
XVII	1988	Fitzgerald	42.19	Jim Wells
XVIII	1989	Clarke Central	42.12	Ken Chandler
XIX	1990	Clarke Central	41.54	Ken Chandler
XX	1991	Griffin	41.81	Erwin Ross
XXI	1992	Carrollton	41.61	Ed Dudley
XXII	1993	Griffin	41.70	Erwin Ross
XXIII	1994	Douglass-Atlanta	41.61	Michael Sims
XXIV	1995	Tucker	41.43	Jack Nicks
XXV	1996	S.W. DeKalb	40.66	Napoleon Cobb
XXVI	1997	Elbert Co.	41.56	Brady Sigler
XXVII	1998	McEachern	41.27	Lee Gower
XXVIII	1999	Camden County	41.62	Barry Young
XXIX	2000	Mays	41.40	Terry Davis
XXX	2001	Marietta	41.63	Roscoe Googe/James Richards
XXXI	2002	Shaw	41.67	Edgar Johnson
XXXII	2003	Stephenson	40.94	Don Sellers
XXXIII	2004	Redan	41.17	Willie Griffieth
XXXIV	2005	Redan	41.09	Willie Griffieth
XXXV	2006	Warner Robins	41.51	Mark Taylor
XXXVI	2007	Marietta	41.19	Roscoe Googe/James Richards
XXXVII	2008	Washington	41.17	Joseph German
XXXVIII	2009	Miller Grove	40.64	Kenneth Bailey
XXXIX	2010	Bainbridge	41.31	Larry Clark
XL	2011	Creekside	41.13	Tom Armstrong
XLI	2012	Creekside	41.23	Johnny White
. =-	=	2		, ·······

XLII - 400 METER RELAY CONTESTANTS - 2013

	A-PRIVATE	5					
Lane	Heat Number 1	_	45.40	Lane	Heat Number 1	Cuittin (A)	40
1 2	Max Aden, Austin Harper, Carson Howe, John O'Connor Barron Jones, Austin Moore, Darron Moore,	Mt. Pisgah (A) First Presbyterian (A)	45.18 44.17	1	Moses Mayes, Tray Willis, Jaquez Parks, Rashod Armstrong, Justin Goddard, Devontae Freeman	Griffin (A)	43.12
3	Jonathan Raines, Sam Lui, Josh Miller Christian Coleman, Jarleel Earby, Jervon Kyles, Delfayeo Matthews, Jordan Thomas, Jameson Vest	OLM (A)	43.49	2 3	Damar Chanis, Ryan Clark, Kden Johnson, Antonio Todd, Jalen White Keion Camp, Demek Kemp, Cadarius Blakely, Junior Reed, Stanton Truitt, Kwan Brooks	Banneker (A) Monroe Area (A)	42.12 41.96
4	Bryson Durden, Marquis Griffin, Cameron Stewart,	ELCA (A)	42.99	4	Stanton Trutt, Kwan Brooks Sean Daigre, Treyveon Herring, Jason Williams, Alfonso Alexander, D'Angelo Coleman, Myjhan Wheeler	Fayette County (A)	41.60
5	Jevius Terry, Keyante Green, Dalton Etheridge Levi Cummings, Josiah Brooks, Justin Brooks,	Athens Christian (A)	43.38	5	Devon Diamond, Lee Hemrick, Trey Mixon, Darris Tucker, Markell Holliday	Cross Creek (A)	42.63
6	Demetrius McWhorter, Tae Carruth, Christos Martinez Chandler Duggan, Reeves Brown, Hugh Duggan, Ian Winder, Avery Cypress, Alex Cox	Darlington (A)	43.92	6	Jalen Gordon, Reggie Mack, Travosier Mitchell, KeAndre Williams, Ali Anderson	West Laurens (A)	42.95
7	Ian Winder, Avery Cypress, Alex Cox Andrew Coggins, Josh Ledbetter, Braxton Lindley,	Holy Innocents' (A)	44.61	7 8	Blake Heard, Jalen Lockett, Jamon Horne, Johnathan Willman Curtis Scott, Derrick Wright, Donquell Green,	NW Whitfield (A) Burke County (A)	43.09 43.43
8	Clay Pfohl, Evan Thomas, Russell Duncan Kordell Braxton, Davis Holder, Grant Janke,	Brookstone (A)	45.22	8	Jermaine Baxley, Brandon Harold	burke County (A)	43.4.
٥	Ben Jones, Madison McCluskey, Cole Obert	brookstorie (A)	45.22				
				Lane	Heat Number 2 Jamerius Jolley, Jacorey Harris, John Neisent, Devontae Danielly	Perry (A)	43.25
	A-PUBLIC			2	Antonio Holloway, Mark Harris, Denzel Franklin, Antonio Manson Cassidy Emory, Trent Terrell, Caleb Jonhson, Marquis Barnes,	Columbia (A)	42.35
Lane 1	Heat Number I		43.92	3	Keegan Hill, DeAntoine Cammons	Carrollton (A)	42.11
	Malik Brunson, Andrew Lee, Daveron Reed, Tyree Savage, Julian Roberts	Charlton County (A)		4	Solomon Bolds, Eric Sweeney, Rex Willis, Delvin Weems, Devon Lewis, Kori Banks	Sandy Creek (A)	41.88
2	Ricky Dawson, Willie Emory, Dezmond Moran, Zavondric Shingleton, Eddie Simms, Jamaine Torrence	Jenkins County (A)	43.84	5 6	Robert Beechum, Clifford Lowe, Nigel Hughes, Kendarius Webster Kione Brown, Shaquille Wheeler, Tylandius Chester,	Stockbridge (A) Dougherty (A)	42.17 42.94
3 4	Perfect Robinson, Tre Butts, Andrevious Johnson, Brandon Wilmore Dequante Morris, Romeris Culver, Cameron Mayweather,	Twiggs County (A) Hancock Central (A)	42.94 42.29	7	Tavarious Nelson, Mardius MeWhorter, Jabron Evans Jozahn Carter, Dannito Dixon, Reshaun Jackson,	Lithonia (A)	42.89
5	Senate Reynolds				Clark Jones, Jr., Akillion Parks, Khaylan Williams		
	DeWalt Davis, Justin Page, Bernard Lumpkin, Jerkerious Scott, Malik Toomer, Dontavious Daniels	Terrell County (A)	42.89	8	Justice Bradley, Marquez Sanford, Reginald Braxton, Daniel Hall, Jonqavious Walker, Braxton Gordon	Westside Macon (A)	43.40
6	Marquavis Little, Jamir Walton, Dekerrio Ramsey, Terrick Ramsey, Jamal Browner, Grant Mayberry	Commerce (A)	43.49				
7	Kereon Merrell, Demarcus Clark, Jametavious Daniels, Chanin Hamilton, Demarcus Lloyd, Devoin Mathis	Dooly County (A)	43.84				
8	Quan Wright, Markel Jones, Colby Lawrence, Taylor Payne, Will Archer	GMC (A)	44.39		^^^^		
				Lane	Heat Number 1		
	AA			1	Brian Cosby, Aaron Davis, Michael Clark, Robert Davis, Jarius Smith, Sam Mike	Northside WR (A)	43.26
Lane	Heat Number 1			2	Anthony Alexander, Jaymel Isreal, Jamerez Parrish, Dreko Statham, Issac Royal, Demetrius Newmuis	Clarke Central (A)	43.04
1	Devarious Smith, Tomarkus Young, Demarcus Grant, DJ Binns, Davion Hall, William Smith	Washington-Wilkes (A)	43.73	3	Asa Smith, Tomara Lowe, Breshawrd Cooper, Josh Bolton,	Cedar Shoals (A)	42.36
2	Norman Givens, Marquis Copeland, Christian Drake, Clifford Stewart	Pelham (A)	43.13	4	Jakharious Bush, Devante Johnson Elliott Berry, Evan Berry, Malik Davis, Demaurian Franklin,	Creekside (A)	41.72
3	Dedrick Johnson, Raheem Turner, Gerriell Craig, Nic McBride, Marqevous Harris	Vidalia (A)	42.72	5	Jasyn Stanley, Chris Sanders Corey Cooper, Abraham Richmond, Darian Harris, Aaron Blue,	Sprayberry (A)	42.84
4	Lance Austin, Lawrence Austin, Deonte Hosley, Tyler Scandrett, Micquavius Searcy, Antwan Wallace	Lamar County (A)	42.00	6	Willy Dorcin, Miles Wallace Jamal Richard, Warren Coombs, Dontae Weaver,	Greenbrier (A)	43.02
5	Micah Abernathy, Zach Andrews, Jaelen Venable, Darius Slayton, Javon Largie, Kenny Griffin	GAC (A)	42.97	7	Jeremy Harden, Elias Madrid	Mt. Zion Jonesboro (A)	43.24
6	Alzaivian Beck, Jaquivus Cannon, Jmaan Bostic, Martavius Brantley, Broderick Allen	East Laurens (A)	43.48		Chris Hudley, Andrew Nsuk, Jonathon Ross, Marquett Simmons, Kirkland Varnado, Leander Williams		
7	Kecory Denson, Jerry Butler, Davion Anderson, Quartez Lester, Markilus Norman	Northeast Macon (A)	43.48	8	DJ Austin, Stuart Glassic, Blake Ingleton, Matthew Weier	Sequoyah (A)	43.62
8	Chance Harkins, Jalen Davis, Terry Grace,	Screven County (B)	44.97				
	Desmond White, Jovan Callands			Lane	Heat Number 2 Ajalon Labranche, Anthony Thompson, Tyler Blake,	Riverwood (A)	43.32
Lane 1	Heat Number 2	Westminster (A)	44.16	2	Amari Carter, Prouse-Lackey Izaiah, Aaron Mcintosh Tyrris Mitchell, Ventavius Sears, JaTaurean Moore,	Northside Columbus (A)	43.06
	Jackson Egan, Cameron Seward, David Mitchell, Nygel Edmonds, Hayden Ball, Adam Sanders				Ja'Tarius Moore, Sergio Sabino, Shawn Tandarich		
2	Trinity Gilbert, Derrick Farrow, Mario Mcclendon, Jeremy Marshall, Antavis Robertson, Eli Belflower	Bleckley County (A)	43.16	3	Denzel Harper, Jared Tucker, James Faison, Isaiah Zuber, Jamal Hawkins, Ronald Peterkin	Stephenson (A)	42.39
3 4	Denzel Butler, Malik Kelly, Justin Parrish, Lenton Williams Matavious Brooks, Damion Cobb, Tyrys Darrisaw, Deric Herring	Metter (A) Brooks County (A)	42.80 42.40	4	Donald Clark, Demarquis Polite, Alex Sands, Kavion Williams, Kelvin Murray, Nate Perryman	ML King (A)	42.17
5	Keyondre Wright, Larigus Williams, Jared Miller, Kentavis Fulton, Myles Lawsom, Jailen Edwards	Greene County (A)	42.68	5	Juwan Biggers, Darius Watkins, Terrell Hughes, Linward Jackson, Tyriq Jetton, Williams Brisbane	Grovetown (A)	42.18
6	Justin Harrison, Tydus Curtis, Keidron Isham.	Calhoun (A)	43.26	6	Andrew McClendon, Arshon Spaulding, Deandre Cooper, Jonathan Alford		42.73
7	Chandler Curtis, Brett Moss, Dequan Carter Nigal Hollis, DeJuan Miley, Tim Rose, Wayne Silas	Brooks County (B)	43.31	7	Quadra Allen, Johnathan Jackson, Devon Mitchell, Jamei Smith, Qua Stocks, CJ Woods	Woodland Cartersville (A)	43.16
8	David Hunter, Garrett Rundle, Tyrone Young, Gabriel Herrington, A'Kki Pauley, Tavaunne Smith	Westside (A)	44.28	8	Malik Bruce, Johnny Furby, Enoch Pile, Tae Ray	East Paulding (A)	43.56
Lane	Heat Number 1						
1	Jukilo Johnson, Damian Sanders, Quintavious Poole, Melvin Hill, Markevese Latimer, Marcus Cannon	Washington County (A)	43.55	Lane 1	Heat Number 1	Westlake (B)	43.03
2	T.J. Tankersly, Chris Tutt, Torrie Battle, William Bussey,	Thomson (A)	42.69		Gabe Blackmon, Treymane Flagler, Orlando McKinley, Nigel Warrior, Joseph Woodbury		
3	Felton Hatcher, Calvin Ussery K'Tare Cade, Tyshon Dye, Trey Barnett, Marquice Dye,	Elbert County (A)	42.13	2	Jarrid Williams, Tavard Cooper, Jeff Murphy, Cinwon Whitehead Darius Gildon, Ryan President, Devin Putmon, Terrell Singleton	Lovejoy (A) Kennesaw Mountain (A)	42.49 42.19
4	Kenterrius Chappell, Terell Hughes Justin Moore, Kevin Johnson, Al Taylor, Jordan Vann	Appling County (A)	41.81	4	Deandre Guilford, Josh Poole, SirKeith Standord, Keshawn Stubbs, Josh Willingham	Westlake (A)	41.87
5	Darrell Abernathy, Marquise Bedford, Jamarcus Morrissette, Tre Owens, Aaron Jeffries, Jamal McDaniel	Chapel Hill (A)	42.80	5	Odion Agbi, Tosin Balogun, Christian Smith, Aares McCall, Kartez Hall	Grayson (A)	42.08
6	Keyshawn Lowe, Tyler Gibson, Nick Searcy, Malcom Lowe	Peach County (A)	43.79	6	Isaiah Garris, October Scott, Andrew Kwatang, Obos Ikpefan, Daniel Meier, Tanner Hayes	Roswell (A)	42.96
7	Steven Smith, Quincy Wolff, Wesley Shaw, Christian Warczak, Kyle Hawkins, Sam Siegel	Woodward Academy (A)	43.37	7 8	Jamari Carter, Dallin Finley, Christian Jellen, Marcus Manion Robert Kier, Josh Norwood, Savious Stoney, Keante January,	Kennesaw Mountain (B) Valdosta (A)	43.02 43.35
8	Tucker Parrish, George Willis, Demetrius Gains, Henry Bowen	Ringgold (A)	44.60	-	Yardley Payne, Nelson Herring		.2.33
Lane	Heat Number 2						
1 2	Perez Cowan, Terez Cowan, Elijah Hayes, Justin Jenkins, Brandon Rudolph Mecole Hardman, Zak Allen, Dimeris Newman, Daiguan Jackson,	Decatur (A) Elbert County (B)	44.35 42.75	Lane 1	Heat Number 2 Nigel Gay, Davion Jackson, Kevin Lashley, Markell Boston, Satchel Horton	East Coweta (A)	43.11
	Rantious Reed, Timquavious White	•		2	Caden Herring, Josiah Robinson, Mekhi Richardson, Kola Balogun, Christian Robinson, Alex Richemond	Centennial (A)	42.54
3	Matthew Alford, Zantravious Shields, Kevon Hudson, Kawon Bryant, Nick Colvin	North Oconee (A)	42.65	3	B.J. Clay, Marcus Cox, Jacque Evangelister, Kevin Ficklin,	Dacula (A)	42.43
4	Corey Rogers, Carlos Miller, Thomas Wilson, Quinn Davis, Joshua Thomas	Buford (A)	42.38	4	Kelan Fraise, Aaron Jones Jordan Adams, Trevon Simmons, Dyarius Tucker, Demetrius Duggans	Hillgrove (A)	42.00
5	Andre Burell, Darius Freeman, Adrian Green, Demetrius Pinkett, Shane Ward, Dieon Sellers	Cedar Grove (A)	42.48	5	Carter Governale, Michael Cheeks, Brandon Holley, Devozea Gaines, Braden Canamare, Kevin Lemons	Mill Creek (A)	42.08
6	Zac Hebard, Nate Thorton, Logan Sutton, Andrew Slanton, Robby Johnston	Sonoraville (A)	43.14	6	Kentre Jackson, Demonte Johnson, Justin Leggett, Chandler Nichols, Fred Wallace	Camden County (A)	42.52
7	Titus Franklin, McKitchens James, Darius Etheridge, Jaleel Daniels, Ja'Quez Bryant, D'Andre Miller	New Hampstead (A)	43.18	7	Amodre Bolden, Trae Bonner, Chris Colvard, Aaron Davis,	Luella (A)	42.96
					Ralph Rawles, Malik Torrance		

GEORGIA OLYMPICS

THE SPIRIT OF THE GEORGIA OLYMPICS GEORGIA OLYMPICS HONORARY MEET DIRECTORS



SEN. HERMAN E. TALMADGE
"The ancient Greeks started the sport in
which you are participating. Any sport
that has held the attention of the world for
more than 27 hundred years must
be extremely worthwhile."



JESSE OWENS
"You can do anything you want to if you
want to do it bad enough."

"Everybody wants to be somebody. It's your time."



DAVID G. ARNOLD

"The best track meet
I ever attended."




RALPH METCALF
"Those who do not win are not losers
because they have gained what it means to
be an athlete through losing or winning."

CONGRESSMAN



SAM NUNN
"Never give in. Never, never, never, never, never give in."



GEORGE BUSBEE
"I am proud of the high national ranking
of Georgia High Schools' athletic programs
including the State High School Track
& Field Championships."



COACH SPEC TOWNS "Congratulations for the best High School Championships in the country."


Permanent plaques have been installed at the Georgia Olympic Stadium, having been presented to Beverly Prather, daughter of Jessie Owens and Ralph Metcalf, Jr., son of Ralph Metcalf at Georgia Olympics IX. The Honorary Meet Directors for Georgia Olympics X were newly selected co-honorees of each event.



ANDREW YOUNG
Mayor of Atlanta
"Commitment to excellence in all areas of living is intended to be our goal. St. Paul said if you enter the race, run to win. Life and track have much in common."



IT. GOV. ZELL MILLER
"Public education is vital to each of the
250 communities represented in the
competitive events of Georgia Olympics.
This experience adds to the strength of
public education in Georgia."



MEL PENDER"You may be ready for the race... are you prepared for the challenge? Education and determination is the key to success, so play it right."



"The beauty of true competition is that in it there is no black or white, rich or poor, liberal or conservative. Competition teaches that we are all brothers and sisters, and that we all need each other."



WOAH LANGDALE
"The grandeur of western heroism draws strength from the ideals of contesting with our brothers and sisters, under God, under Liberty, with Honor . . . the ultimate rewards lie in the effort and stamina 'to seek, to strive, to find and not to yield."



DR. HOMER RIGE"Identify the mission. Accomplishment
of that mission requires the dream,
commitment, effort, and faith."




Athletic Director, University of Georgia
"To dream is the beauty of the human
mind; to do is the strength of the human
will; to trust self to test to the limits
is the courage to win."



BOBBY ROSS
Athletic Director, Georgia Tech
"These games are special and unique. You are
a winner because you have won. Be a winner
in what takes place off the field. Because you
are a winner, you will have influence."



FURMAN BISHER
Sports Editor, Atlanta Journal/Constitution
"Making it to Jefferson sets a man aside
from the average...the badge of distinction is more than the medal he wins."



Press Chief, Atlanta Comm. for the Olympics
"It isn't just enough to be a champion in sports,
you've got to be a champion in school, and
you've got to be a champion in life ... Do the
very best you can do in everything you do."



CHARLES BATTLE, JR.
Exec. VP & Mg. Dir. Sports & Intl. Org.
Atlanta Olympic Committee
"Like an Olympic athlete, set your goals high

and you will be successful."



WERNER ROGERS
GA Superintendent of Schools
"When we raise expectations of our young
people, we get those expectations."



THE SPIRIT OF THE GEORGIA OLYMPICS

GEORGIA OLYMPICS HONORARY MEET DIRECTORS



WILLIE BANKS

"Great athletes share the qualities of the 3 D's. Desire, the need to achieve a goal. Determination, the effort to work hard to achieve the goal. Dedication, the sheer will to succeed even in the face of adversity."



TOMMY GUILLEBEAU

"Thank you to the Community of Jefferson, the Jefferson Track Club and to the many volunteers who have made 25 years of Ga. Olympics the best track meet in the nation."



ANTONIO R. MCKAY

"... think without confusion clearly, love his fellowman sincerely, act with honest motives purely, trust in God and Heaven securely."



LEWIS GAINEY

Assistant Athletic Director for Event Management, Olympic Sports



SAMUEL GRADDY III

"Find and fulfill your destiny."



BOB BEAMON

Gold Medal Long Jump 1968 Olympics



ADAM NELSON

"Don't be afraid to put it all on the line today with pride and sportsmanship."



MIKE BEATTY

"God gives strength, focus, endurance to be a winner. A 4-letter word connected to winning is work."



EVANDER HOLYFIELD

"Refuse to give up and all can be accomplished."



LESTER MICKENS

"There is no dream in life that is beyond your ability to accomplish."



RALPH SWEARNGIN. JR.

"Whenever the opportunity arises, remember the lesson: you do have more within yourself to give than you think you do."



REESE HOFFA

"In my heart, I'll always be the 'Unknown Shot Putter".



9-Time **ACC Champion UNC Chapel Hill**



BILL THORN Track & Field Coach Landmark Christian

Over 19 years at LC, the life force of their track and field program.



PAUL KOSHEWA

Track & Field Coach 35 Years Westminster Schools Atlanta, GA



EMORY FEARS

Track & Field Coach 25 Years Russell High School, North Springs HS, Brown HS, Headland HS



The GA Olympics XL Honorary Meet Director position was dedicated to the group of people who were the foundation of the event with 30+ years of working to the event.



HAWTHORNE WESLEY

Longtime Board Member of Atlanta Track Club and Track Official

TRADITIONAL POWERS MULTIPLE PROGRAMS BOAST PROLIFIC SUCCESS

BY FLETCHER PROCTOR

As much as anyone can count on beautiful blooms and increasing temperatures as a sure sign that May has arrived, one can also expect Georgia's top athletes to make their way to Jefferson to take part in the Georgia Olympics. The GHSA Track and Field state championships take place each and every year at Memorial Stadium in Jefferson, and after the decision was made to hold all of the class championships at one site, the event rightfully earned the title "Georgia Olympics."

Folks in attendance can count on seeing new state records as well as performances worthy of All-American distinction and many of those performances have come from some of the same programs year after year. With so many amazing performers taking part in the Georgia Olympics each year, it is incredible that some programs have managed to rise above and stand out from the rest.

Programs such as Southwest DeKalb, Landmark Christian, Carrollton and Stephenson have annually taken home both individual and team titles as they are four of the most prestigious programs in the state.

Southwest DeKalb has captured eight

GHSA titles since 1987 with the program's heyday lasting throughout most of the 1990s. The Panthers won the Class AAAA title in 1990 before winning back-to-back crowns in 1993 and 1994 and then three straight from 1995 through 1997. Southwest DeKalb's most recent team title came in 2007.

During the incredible run from 1995 through 1997, the Panthers had two of the greatest track and field athletes ever to grace Memorial Stadium in Angelo Taylor and Terrance Trammell. Taylor won the Morris M. Bryan Memorial Trophy as the Georgia Olympics' most outstanding performer in 1995 and Trammell captured the prize in 1997. Taylor earned the award after earning more points than any other AAAA athlete that year, a feat he repeated in 1996 as he would win the Herman J. Stegeman Award. Trammell outscored the rest of AAAA in 1997 en route to the Morris M. Bryan award. Kelly Carter (1986, 1987), Hason Graham (1990) and Corey Taylor (1999) also earned the prize during Southwest DeKalb's incredible run under Raymond Bonner and Napoleon Cobb. Several of Trammell's individual class records still stand today. The Southwest DeKalb program has also boasted such incredible athletes as Kim Carter, Chris Morris and Malcolm Brock over the years.

LANDMARK ACCOMPLISHMENTS ...

When the Landmark Christian Academy program is discussed, many people immediately think of legendary coach Bill Thorn (pictured right). An honorary meet director for the 37th Georgia Olympics,



Thorn will be forever linked to the Landmark Christian School. He not only helped found the track and cross country programs, but he is one of the founding members of the school. Under Thorn, the boys track and field program won eight titles between 1996 and 2008 with two additional runner-up finishes. His seven straight state titles from 1996-2002 is the longest consecutive stretch in the modern era.

Thorn has had his share of tremendous athletes including Nathan Kosibi and Matt Day, the latter winning the Morris M. Bryan Memorial Trophy in 1996, but Thorn never once had one athlete win the Herman J. Stegeman Award for collecting the most points in the class. Thorn won his titles on the strength of the team, something that helped him capture so many team titles in a highly individualized sport. Kosibi's 3200-meter run in 1999 was one for the ages, and Day's 1600-meter run in 4:17.02 was a remarkable feat in 1996, the fastest time in the single-A classification.

Stephenson has plenty of history at the Georgia Olympics. The Jaguars of coach Don Sellers were major players in the early 2000s, winning the Class AAAAA title in 2002. Stephenson featured Michael Grant, who won the 200-meter dash in 2003 and the 100-meter dash in 2003 and 2004. He also took home the Class AAAAA Herman J. Stegeman Award in 2003. Sellers has also coached Joshua Walker and several relay teams to not just state titles but Georgia Olympics top performances.



GEORGIA OLYMPICS





UNTOUCHABLE TROJANS ...

Any discussion of the Georgia Olympics and boys track and field in the state of Georgia isn't complete without talking about the Carrollton program. Carrollton has won the last three Class AAA team titles and won three of four from 2002-2005. Unlike many other programs in the state, though, Carrollton has staying power. Carrollton captured its first title in 1955 and won seven total from 1955 through 1963, including six straight at one point. After managing to win just one state crown from 1964 through 1979, the program returned with a resounding fury, snagging seven in the 1980s. During the 1990s, Carrollton won five titles (three AAA and two AA).

In recent years, standouts such as Reggie Brown, Robert Kondelin, Montrell McClendon, John Wynn, Alex Shell, Willie Smith, Arthur Boykin, Jerome Winters, Steve Hicks, Justin Jones, O'Darine Bassett and Jonathan Jones have suited up for the Trojans and their storied program. Head coach Craig Musselwhite has led the team to six team titles and was an assistant for three other title squads. Musselwhite knows what it takes to churn out state champions as he has helped more than 50 athletes earn individual titles, and he has overseen countless other relay teams.

Two Carrollton athletes have been awarded the Morris M. Bryan Memorial Trophy: Shell won it in 1986 and O'Darine Bas-

sett took it home in 2004. Jones didn't win the Bryan Trophy last year, but he was once again the AAA Herman J. Stegeman Award winner.

Southwest DeKalb, Stephenson, Carrollton and Landmark Christian aren't the only legendary programs that have dominated the Georgia high school boys track and field championships. Many other programs have made their mark at the Georgia Olympics. Under the direction of Jamie Glover, Sandy Creek won back-to-back Class AAA state titles in 2007 and 2008. Christian Taylor certainly helped the Patriots' cause with a pair of individual titles in the triple jump for both of those teams. His championship leap in 2008 of 52' 6.5" still stands as the the best mark not just in AAA history but in Georgia Olympics history. Athens Christian has captured three Class A titles since 2007 including the last two while Cedar Shoals won three from 2002-2005. Fitzgerald captured four straight titles from 1987 through 1990, and Griffin won six titles between 1976 and 1985.

DeKalb and Carroll aren't the only dominant counties at the Georgia Olympics in Jefferson. Gwinnett County has proven that it is great over the last four years in the state's largest classification. Brookwood has won two titles in the last three years while Parkview and Peachtree Ridge each have a title during the current successful Gwinnett run. Since the late 1990s, Cobb County has been a ma-

jor player. Marietta has taken home four state titles while McEachern has earned three. The programs shared a championship in 2008. Wheeler took the top team prize in 2003 and last year, Kell brought the Class AAAA title back to Cobb. Last year, Kell brought the Class AAAA boys title back to Cobb County.

Jefferson, the host school, is another program that has experienced its fair share of success. The Dragons most recently won the 2010 Class AA title after winning the 2004 Class A crown. From 1970 through 1983, Jefferson won five titles. Since 1959, the Jefferson program has won nine GHSA boys track and field state team titles. Marc Mason captured the Class A Herman J. Stegeman Award to help the Dragons win a second straight title in 1978 while James Hardman won the award in 1983. Interestingly enough, Chris Keen won the Class AA Herman J. Stegeman Award in 1986 and 1988 but Central-Carrollton and Washington-Wilkes finished higher the first year and Fitzgerald won the team trophy the second year. Josh Kles was the 2010 winner of the award, the last time lefferson won the team title.

With reclassification, many old rivalries were ended while new rivalries were created. It will be interesting this year to follow along as many of the DeKalb County powers compete against one another for not just county bragging rights but for state bragging rights. In years past M.L. King and Stephenson runners wouldn't see Tucker or Southwest DeKalb standouts at the Georgia Olympics, but each of those former team champions can meet for the AAAAA title along with 2001 champion Mays and 2009 champion Miller Grove. Elbert County, the 2011 AA champion, will now compete in a suddenly-wide open Class AAA after Carrollton moved to AA. Only Chapel Hill (2004), St. Pius X (2006) and Swainsboro (2007) have won titles since 2000.

Will a new program rise to the forefront and lay the groundwork for a future dynasty at these Georgia Olympics? In 40 years will we look back and say that is when a particular program started its incredible run? Will a familiar program add another thrilling chapter to its glorious legacy? While it can be comforting to see familiar programs do well, it is a treat for any track and field enthusiast to sit in Memorial Stadium and watch these athletes compete for the ultimate prize: a spot in the fabled lore of the Georgia High School Association's Georgia Olympics.

METRIC CONVERSION TABLE: To convert time from:

100 m 110 m H.H. to 100 yds. Subtract .9 sec. to 100 yds. to 120 yd. H.H. to 220 yds. to 440 yds. to 440 yd. Relay to 880 yds. time is the same 200 m 400 m 400 M Relay

800 m

add .1 sec. add .3 sec. add .2 sec. add .7 sec.

to 330 yd. Int. H. to Mile Relay 300 m Int. H. 1600 M Relay to Mile Run 1600 m Run 3200 m Run to 2-Mile Run

add .2 sec. add 1.1 sec. 1 meter is 39.372 inches 1 meter is 3.281 feet add 1.6 sec. 1 meter is 1.0937 yards add 3.4 sec. 1 Mile is 1,760 yards or 1609.2 meters

NOTE: All running events are over metric distances. Field events will remain on the ENGLISH SYSTEM.

SCORING CHART	AAAAA	AAAAA	AAAA	AAA	AA	A-PUBLIC	A-PRIVATE
SCORE EIGHT PLACES EACH FINAL EVENT							
First Place: 10 Points Second Place: 8 Points Third Place: 6 Points Furth Place: 5 Points Fifth Place: 4 Points Sixth Place: 3 Points Seventh Place: 2 Points							
Eighth Place: 1 Point							
EVENTS WINNING TIMES OR DISTANCE							
Shot Put							
Discus Throw							
Pole Vault							
Triple Jump							
Long Jump							
High Jump							
1600 Meters							
3200 Meters							
400 Meter Relay							
400 Meters							
100 Meters							
110 Meter Hurdles							
800 Meters							
200 Meters							
300 Meter Int. Hurdles							
1600 Meter Relay							
TOTAL POINTS							



HONORARY MEET DIRECTOR

MATT DAY 1996 GEORGIA OLYMPICS OUTSTANDING PERFORMER AWARD WINNER & 3 TIME BEST PERFORMANCE AWARD WINNER

Matt Day began his high school running career at Landmark Christian School in the Spring of 1994. As a freshman, he placed 3rd in Class A in the 800 Meters.



Day would never lose another race at Georgia Olympics for the remainder of his high school career. He won the 800- and 1600-meter races three consecutive years, was a 3-time All-Classification winner (twice in the 800 and once in the 1600), set 2 state records, and won the Morris M. Bryan Jr. Award in 1996 scoring 80.25 points (the second most points scored for the award at that time). Day picked up cross country in the latter part of his school career, winning a cross country state title in 1996. Day won 7 individual state titles, and was part of four team state titles.

Day began his college career at The University of Georgia where he studied Mass Communications. At Georgia, he was a part of a then-school record Distance Medley Relay team that finished third in the SEC (1998). Day finished his college career at Belmont University. At Belmont, Day would go on to earn All-Conference honors in the Atlantic Sun Conference. In the fall of 2001, he earned All-South Regional Honors in cross country and set a then-school record for American-born runners in the 10K.

After college, Day was a part of the early days of a major recruiting service (college football). From 2006-2008 Day managed recruiting for the state of Georgia. In 2008, he started his own company, working with high school athletes in the recruiting process. He also was the voice of recruiting for two major radio stations in the Atlanta area. Day currently resides in Southwest metro Atlanta and is involved in real estate. This will be his third consecutive year doing color commentary for the Georgia Olympics for PlayOn! Sports.











CHARLIF RFI CHFR



400 METER DASH

NATIONAL HIGH SCHOOL RECORD

45.25

AAAAA	46.440	Witherspoon, Wheeler	2003
AAAA	46.67	Campbell, Douglass-Atl.	1994
AAA	46.60	Taylor, Sandy Creek	2008
AA	46.98	McKay, Roosevelt	1982
Α	47.67	Odum, Dooly Co.	1991

GEORGIA HIGH SCHOOL RECORDS

Calvin Harrison, N. Salinas HS at Norwalk, CA 1993

GEORGIA OLYMPICS 400 METER DASH BEST PERFORMANCE

CHARLIE BELCHER TROPHY

Another fine American competitor to travel through Europe representing his country in fine style was Charlie Belcher. It all started at Georgia Tech in 1937, where, under Coach George Griffin, he developed into one of the nation's best 440 men. For three years he won the SEC 440 Yard championship and, in the course of doing so, set his school record of 46.7 which still stands. He was track captain in 1939 and on the side he won the SEC 220 Yard Low Hurdles and was champion of this event in 1938. Charlie Belcher had much talent and worked hard to become a great contributor to the early era of track. Yet, many, many years later, how many men have run 440 yards faster than Charlie's best of 46.7? Just a few. In 1937. Charlie was

elected, because of his collegiate career, to represent the U.S.A. in European competition. He performed as expected — winning most and conducting himself as an outstanding gentleman from the State of Georgia.

G.O.	YEAR	PARTICIPANT	TIME	SCHOOL	COACHED BY
1	1972	Clarkes Oliver	48.8	Jordan	Walker Scott
II	1973	Sherman Goodman	50.1	Spencer	James Whitt
III	1974	Bobby Barkley	49.1	Lamar Co.	Carl German
IV	1975	Clayton Winfrey	47.9	S.W. Atlanta	Carl Germany
V	1976	Lester Mickens	47.5	Gordon	Napoleon Cobb
VI	1977	Robert Nelson	48.4	Hawkinsville	Andy Giddens
VII	1978	Tony Rambo	48.35	Therrell	Wallace Turner
VIII	1979	Allen Buford	48.50	Lakeshore	David Dexton
IX	1980	Mike Armor	49.06	Towers	Frank Yancey
Χ	1981	Antonio McKay	47.84	Roosevelt	Fred Price
XI	1982	Antonio McKay	47.28	Roosevelt	Fred Price
XII	1983	Reginald Kendrick	48.35	Albany	Willie Maygood
XIII	1984	Eugene Williams	48.44	Warner Robins	Richard Fendley
XIV	1985	Eddie Miller	47.51	S.W. DeKalb	Ronald Albert/Raymond Bonner
XV	1986	Eddie Miller	47.06	S.W. DeKalb	Ronald Albert/Raymond Bonner
XVI	1987	Eddie Miller	47.08	S.W. DeKalb	Ronald Albert/Raymond Bonner
XVII	1988	Jeff McBee	47.57	Calhoun	Lynn Walter
XVIII	1989	Wesley Russell	47.39	Franklin Co.	Ron Carter
XIX	1990	Hason Graham	47.64	S.W. DeKalb	Napoleon Cobb
XX	1991	Edcardo Odom	47.67	Dooly Co.	Harry Ward
XXI	1992	Cornelius Edwards	47.53	Dodge Co.	Larry Freeman
XXII	1993	Milton Campbell	47.66	Douglass-Atlant	a Michael Sims
XXIII	1994	Milton Campbell	46.67	Douglass-Atlant	a Michael Sims
XXIV	1995	Chandler Teasley	47.37	Franklin Co.	Rick Moore
XXV	1996	Antonio Partridge	47.63	Crim	Jimmy Johnson
XXVI	1997	Kelly Campbell	47.56	Mays	Terry Davis
XXVII	1998	Mario Lovett	47.61	McEachern	Lee Gower
XXVIII	1999	Chris Presley	48.17	Darlington	Glenn Getchell
XXIX	2000	Jonathan Fortenberry	47.76	Marietta	Roscoe Googe/James Richards
XXX	2001	Rodney Almond	47.23	Cedar Shoals	Roger Edmonds
XXXI	2002	Reggie Witherspoon	47.58	Wheeler	Chad Walker
XXXII	2003	Reggie Witherspoon	46.44	Wheeler	Chad Walker
XXXIII	2004	Demiko Goodman	46.81	Newnan	Harold Goodman
XXXIV	2005	Justin Oliver	46.50	Redan	Willie Griffieth
XXXV	2006	Trey Charles	47:49	Marietta	Roscoe Googe/James Richards
XXVI	2007	Antonio McKay	46.91	St. Pius X	Chad Garrison
XXXVII	2008	Christian Taylor	46.60	Sandy Creek	Jamie Glover
XXXVIII	2009	Andre Carter	46.85	Alexander	Brian Robinson
XXXIX	2010	Jaron Roberson	47.91	McEachern	Phil Hoskins
XL	2011	Michael Newton	47.49	Sprayberry	Robert Horn
XLI	2012	Michael Newton	46.62	Sprayberry	Brent Vavra



XLII - 400 METER DASH CONTESTANTS - 2013

Heat	1 A-	- PRIVATE		Heat 1	A •	- PUBLIC	
1	Carson Howe	Mt. Pisgah	51.92	1	Roderick McKenzie	Calhoun County	52.78
2	Stockton McGuire	Landmark Christian	50.89	2	Dekerrio Ramsey	Commerce	50.80
3	Josiah Brooks	Athens Christian	50.69	3	Ricky Bell	Telfair Co.	50.56
4	Alex Cox	Darlington	50.11	4	Raytez Jenkins	Central-Talbotton	49.89
5	Justin Brooks	Athens Christian	50.69	5	Tyree Means	Miller County	51.53
6	Delfayeo Matthews	OLM	51.70	6	Ándrevious Johnson	Twiggs County	52.01
7	Jordan Brown	Pace Academy	51.77	7	Raymond Boatwright	Emanuel County	52.27
8	Cole Higbie	Landmark Christian	52.51	8	Marquis Butts	Webster County	52.80
		Heat 1	A	A		Heat 2	
1	Charles Mack	Wesleyan	51.58	1	Josh Johnson	Bremen	51.74
2	Victor Chatman Jordan Walker	Hapeville Dublin	51.41 51.02	2	Zack Williams Jerry Butler	Cook Northeast Macon	51.42 51.22
4	Tommy Davis	Kendrick	50.29	4	Tony Jackson	Cook	51.22 50.37
5	Keyondre Wright	Greene County	50.78	5	Micah Abernathy	GAC	50.45
6	Simean Robinson	Jordan	51.79	6	Walker Green	Westminster	51.54
7	Jared Pepper	Model	51.51	7	Gabriel Herrington	Westside	51.51
8	Terrel McMillan	Spencer	52.74	8	Terry Dorsey	Putnam County	52.57
		Heat 1	A	A A		Heat 2	
1	William Bussey	Thomson	50.78	1	George Blease	Peach County	51.14
2	Samuel McDade	Cross Keys	50.78	2	Kyle Hawkins	Woodward Academy	50.50
3	Nicholas Everett	Cedar Grove	50.24	3	Ouinn Davis	Buford	50.40
4	Quintavious Poole	Washington County	48.54	4	Malcom Lowe	Peach County	49.62
5	Wake Roberds	Oconee County	50.41	5	Demetrius Pinkett	Cedar Grove	49.74
6	Matt Gehr	Oconee County	50.69	6	David Bush	Chapel Hill	50.57
7	Caleb Stephenson	White County	50.71	7	Thomas Wilson	Buford	50.63
8	Arevett Lewis	Carver-Columbus	51.46	8	Derrix Henry	Appling County	51.43
		Heat 1	AA	AA		Heat 2	
1	Robert Beechum	Stockbridge	50.43	1	Ian Grandison	Redan	50.67
2	Chris Williamson	Liberty County	49.54	2	Trey Mixon	Cross Creek	49.58
3	Devon Diamond	Cross Creek	48.98	3	Cymeon Burden	Eagle's Landing	49.30
4	Ryan Clark	Banneker	47.93	4	Kibwe Troupe	Rutland	48.43
5	Jacob Keith	Heritage	49.79	5	Deandre Person	Rutland	48.93
6 7	Robert Hicks Shomari Daniel	Lanier Walnut Grove	50.63 50.27	6 7	Nolan Daniels Craig Reddix	Marist Westover	49.88 50.08
8	Biko Hemphill	Sandy Creek	50.27	8	Mark Harris	Columbia	50.68
O	В ко петрии	Sundy Creek			Mark Harris	Columbia	30.00
		Heat 1	AAA	AAA		Heat 2	
1	Devante Rochelle	Arabia Mountain	49.84	1	Juwan Biggers	Grovetown	50.11
2	Jonathon Womack	Whitewater	49.62	2	Willy Dorcin	Sprayberry	49.70
3	Ventavius Sears	Northside Columbus	48.89	3	Melik Williams	North Paulding	49.21
4	Darius Statham	Mays	48.58	4	Derrick White	Lithia Springs	48.60
5 6	Warren Coombs Breshawrd Cooper	Greenbrier Cedar Shoals	49.13 49.54	5 6	Justin Wimberly Andrew Nsuk	Ola Mt. Zion-Jonesboro	48.85 49.44
7	Matthew Rather	Dunwoody	49.84	7	Alton Miller	Bainbridge	49.72
8	Christopher Morris	SW DeKalb	50.47	8	Marcquel Woodard	Gainesville	50.37
		Heat 1	AAA	AA	1	Heat 2	
1	Amodre Bolden	Luella	50.39	1	Demonte Johnson	Camden County	50.46
2	Isaiah Williams	Tri-Cities	49.92	2	Gabe Blackmon	Westlake	50.19
3	Grant Swinton	Shiloh	48.40	3	Trevon Simmons	Hillgrove	49.72
4	Michael Cheeks	Mill Creek	48.38	4	Rajon Wright	McEachern	49.07
5	Cory Nicholls	McEachern	49.81	5	Jeramey Hampton	North Gwinnett	49.38
6	Josh Willingham	Westlake	50.11	6	Khorvon Nelson	Alcovy	49.76
7	Travis Rachel	Chattahoochee	50.33	7	Kenneth Fisher	Tri-Cities	50.27
8	Shemar Rannie	Newton	51.22	8	Malik Dawkins	Rockdale County	50.90



BUDDY FOWLKES



100 METER DASH

GEORGIA HIGH SCHOOL RECORDS

NATIONAL HIGH SCHOOL RECORD

AAAA	10.33	Cherry, Mt. Zion-Jonesboro	2008
AAA	10.49	Holiday, Pepperell	2001
AA	10.35	Scott-Wesley, Mitchell Co.	2010
Α	10.60	Rawls, Wilcox	1985
Α	10.60	Bennett, Lincoln Co.	1985

10.15

Henry Neal, Greenville High School at Austin, Texas

1990

GEORGIA OLYMPICS 100 METER DASH BEST PERFORMANCE

BUDDY FOWLKES TROPHY

A great athletic competitor — the traits of which have spilled over into his career. First: Athletics — Georgia Tech co-captain 1948, captain 1949, co-captain 1951. Member of Georgia Tech Athletic Hall of Fame; was three times total point champion in the Southeastern Conference Championship meet, held the SEC record 28 years for all-time individual points (50); was many years a coholder of Georgia Tech 100 yard record of 9.6 and was also, for many years, holder of the Tech 220 hurdles record of 23.2. Set a world record for 100 yard dash for 34 year olds (9.5 in 1962). Second: He was Head Track Coach at Georgia Tech for 29 years and has coached many All-Americans, some of whom went on to be International Olympic contenders, Ben Vaughn, Joel Majors, Larry Lowe, and Antonio McKay.

<u>G.O.</u>	YEAR	PARTICIPANT	TIME		SCHOOL	COACHED BY
1	1972	Billy Dixon	9.8		Crisp County	Willie Pickens
П	1973	William Scott	9.7		Johnson Co.	Tom Jordan
Ш	1974	Norman Boykin	9.6		LaGrange	Chico Lynch
IV	1975	Mackel Harris	9.6		Americus	Alton Shell
V	1976	Melvin Lattany	9.6		Glynn Academy	Jimmy Howe
VI	1977	Melvin Lattany	9.9		Glynn Academy	Jimmy Howe
VII	1978	Ricky Campbell	9.76		Hardaway	Grady Elmore
VIII	1979	Stanley Floyd	9.71		Northside-Atlanta	Rex Lynch
IX	1980	Herschel Walker	9.98		Johnson Co.	Tom Jordan/Gary Phillips
X	1981	Jerry Dunn	9.91		Laney	Otis Smart
XI	1982	Samuel Graddy	9.61		Northside-Atlanta	Joseph Carpenter
XII	1983	Greg Moses	9.78		Clarke Central	Steve Brooks
XIII	1984	Greg Moses	9.74		Clarke Central	Steve Brooks
XIV	1985	Nelson Bennett	10.6	TIE	Lincoln Co.	Howard Ellis
		Alfred Rawls	10.6	TIE	Wilcox Co.	Donnie Clack/Rex Lewis
XV	1986	Alfred Rawls	10.65		Wilcox Co.	Donnie Clack/Rex Lewis
XVI	1987	Tim Lewis	10.72		Fitzgerald	Scott Starr
XVII	1988	David Lockhart	10.64		Douglass-Atlanta	Edward Pinkston
XVIII	1989	Jerry Ellison	10.62		Glenn Hills	Ben Motley
XIX	1990	Chris Cannon	10.59		Clarke Central	Mark Whitley
XX	1991	Jermaine Chaney	10.71		West Hall	Tom Taylor
XXI	1992	Thaddeus Shannon	10.51		Griffin	Erwin Ross
XXII	1993	Thaddeus Shannon	10.55		Griffin	Erwin Ross
XXIII	1994	Jermaine Stringer	10.64		S.W. DeKalb	Napoleon Cobb
XXIV	1995	Greg Garth	10.65		Americus	Ronnie Glanton
XXV	1996	Bryan Harrison	10.54		Roswell	Chuck Cullen
XXVI	1997	Bryan Harrison	10.52		Roswell	Chuck Cullen
XXVII	1998	Clint Crenshaw	10.49		S.W. DeKalb	Napoleon Cobb
XXVIII	1999	Richard Dykes	10.61		Josey	Greg Brown
XXIX	2000	Ahmad Carroll	10.41		Douglass-Atlanta	Butch Climmons
XXX	2001	Pedro Holiday	10:49	TIE	Pepperell	Kevin Hunt
		Ahmad Carroll	10:49	TIE	Douglass, Atlanta	Butch Climmons
XXXI	2002	Willie Green	10.61		Butler	Derek Gilyard
XXXII	2003	Michael Grant	10.50		Stephenson	Don Sellers
XXXIII	2004	Michael Grant	10.58		Stephenson	Don Sellers
XXXIV	2005	David Chaplin	10.60		Redan	Willie Griffieth
XXXV	2006	Damius Brooks	10.58		Harris County	Dietric Wadley
XXXVI	2007	D'Angelo Cherry	10.59		Mt. Zion-Jonesboro	James Davis/Robert Williams, Jr.
XXXVII	2008	D'Angelo Cherry	10.33		Mt. Zion-Jonesboro	James Davis/Robert Williams, Jr.
XXXVIII	2009	Kenneth Gilstrap	10.37		Miller Grove	Kenneth Bailey
XXXIX	2010	Justin Scott-Wesley	10.35		Mitchell County	Rodney Bullard
XL	2011	Dequadis Tucker	10.6		Carver-Atlanta	Jesse Griffen
XLI	2012	Tyreek Hill	10.44		Coffee Co.	Jerry Hill



XLII - 100 METER DASH CONTESTANTS - 2013

Hea	t 1 A -	- PRIVATE		Heat	1 A -	PUBLIC	
1	Josh Ledbetter	Holy Innocents'	11.53	1	Jonathan Thompson	Schley County	11.49
2	lan Winder	Darlington	11.29	2	Andrew Lee	Charlton County	11.28
3	John Towne	North Cobb Christian	11.11	3	Cameron Mayweather	Hancock Central	11.24
4	Jalen Myrick	Savannah Christian	10.97	4	Jerkerious Scott	Terrell County	10.86
5	Christian Coleman	OLM	10.98	5	Perfect Robinson	Twiggs County	10.95
6	Stanley Williams	George Walton	11.12	6	Terrick Ramsey	Commerce	11.24
7	Jevius Terry	ELCA	11.31	7	Demetrius Simmon	Greenville	11.46
8	Grant Janke	Brookstone	11.55	8	Tre Butts	Twiggs County	11.56
			Δ	A			
		Heat 1				Heat 2	
1	Jayden Porch	Chattooga	11.28	1	Zach Andrews	GAC	11.28
2	Christopher Askew	Chattahoochee County	10.93	2	Travonte Chambers	Kendrick	10.95
3	Derrick Farrow	Bleckley County	10.82	3	Darius Slayton	GAC	10.83
4 5	Christian Drake Jared Miller	Pelham Greene County	10.62 11.10	4 5	Jaquivus Cannon Justin Parrish	East Laurens Metter	10.73 10.82
6	Jordan Mack	Wesleyan	11.27	6	Matavious Brooks	Brooks County	11.01
7	Tim Rose	Brooks County	11.03	7	Fredrick Nelson	Long County	11.01
8	Tydus Curtis	Calhoun	11.31	8	Daquan King	Josey	11.30
		Heat 1	A	AA		Heat 2	
1	Elijah Ross	Central Carroll	11.26	1	D'Andre Miller	New Hampstead	11.28
2	Torrie Battle	Thomson	11.12	2	Carlos Miller	Buford	11.19
3	Jamal McDaniel	Chapel Hill	10.85	3	Kevon Hudson	North Oconee	11.00
4	Marquice Dye	Elbert County	10.77	4	Andrew Slanton	Sonoraville	10.83
5	Darius Freeman	Cedar Grove	11.07	5	Tyshon Dye	Elbert County	10.99
6	Tyler Gibson	Peach County	11.14	6	Rico Johnson	Swainsboro	11.11
7	Dieon Sellers	Cedar Grove	11.21	7	Jordan Vann	Appling County	11.19
8	Barnett Bailey	Henry County	11.29	8	Christian Warczak	Woodward Academy	11.28
		Heat 1	AA	AA		Heat 2	
1	Asante Lloyd	Richmond Academy	11.14	1	Demetrius Williams	Monroe-Albany	11.15
2	Antonio Manson	Columbia	10.88	2	Brandon Thompson	Chestatee	10.88
3	Trent Terrell	Carrollton	10.89	3	Akebren Ralls	Mary Persons	11.13
4	Treyveon Herring	Fayette County	10.71	4	Kendarius Webster	Stockbridge	10.87
5	Demoton Boyd Nick Davis	LaGrange	10.83	5	Deion Reid	Redan Jonesboro	10.87
6 7	Johnathan Willman	Mary Persons NW Whitfield	10.88 10.94	6 7	Artemus Mitchell Ketwun Burns	Jonesboro Heritage	11.19 10.92
8	Clifford Lowe	Stockbridge	11.24	8	Alex Walker	Hephzibah	11.23
Ü	00.0 20.00	516511406					25
		Heat 1	AA	AAA		Heat 2	
1	Terry Lewis	Bainbridge	11.08	1	Kentravious Davis	Harris County	11.09
2	Deangelo Yancey	Mays	10.91	2	Asa Smith	Cedar Shoals	10.95
3	Jared Tucker	Stephenson	10.71	3	Andrew Johnson	Windsor Forest	10.75
4	Evan Berry	Creekside	10.54	4	Darius Watkins	Grovetown	10.59
5 6	Miles Wallace Kavion Williams	Sprayberry ML King	10.85 10.89	5 6	Jeremy Harden Terrell Hughes	Greenbrier Grovetown	10.61 10.83
7	Ronnie Hall	New Manchester	11.01	7	Marquett Simmons	Mt. Zion-Jonesboro	10.83
8	CJ Woods	Woodland Cartersville	11.13	8	Aaron Jones	South Paulding	11.12
		Heat 1	AAA	AA	A	Heat 2	
1	Dwayne Smith	Collins Hill	11.10	1	October Scott	Roswell	11.11
2	Alex Richemond	Centennial	10.96	2	Rashaude Gibbs	Langston Hughes	10.98
3	Devin Putmon	Kennesaw Mountain	10.76	3	Nelson Herring	Valdosta	11.03
4	Demetrius Duggans	Hillgrove	10.67	4	Kirvonte Benson	Marietta	10.80
5	James Richardson	Brunswick	11.11	5	Justin Leggett	Camden County	10.92
6	Nicholas Bradley	Shiloh	11.20	6	Josh Poole	Westlake	11.06
7	Devozea Gaines	Mill Creek	11.09	7	Kahsaan Wilkins	Campbell	11.08
8	Tavard Cooper	Lovejoy	11.24	8	Travis Collins	Archer	11.16



SPEC TOWNS



110 METER HURDLES

GEORGIA HIGH SCHOOL RECORDS NAT

NATIONAL HIGH SCHOOL RECORD

13.1

AAAA	13.34	Trammell, S.W. DeKalb	1996
AAA	13.64	Hawkins, West Fulton	1978
AA	13.7	Kingdom, Vienna	1981
Α	14.23	Johnson, Reidsville	1986

Dennis Brantley, Houston Worthing HS at Austin,Texas

1980

GEORGIA OLYMPICS 110 METER HURDLES BEST PERFORMANCE

SPEC TOWNS TROPHY

Either wearing the red and black of his University or the red, white and blue of his country, Spec Towns was the talk of the track world during the era of 1934-37. Almost every time he ran, a record fell. He was SEC High Hurdles champ in 1936 with a record of 14.1, set an Olympic record of 14.1 in Berlin among Nazi antagonism, and was the second Georgian to win a Gold Medal. No one really knows what Spec thought was his greatest show, but those that saw him do it rank his performance at the 1937 SEC Championship as his finest. Spec was first in the High Hurdles, first in the Low Hurdles, second in the High Jump, and third in the 100 yard dash. He left the High Jump to run the 100, went back to cleat 6'0"; left to set a record in the highs, promptly returned to high jump 6'2" and later won the Low Hurdles — what an athlete! Lest we forget, Spec also made his name in the days of cinder tracks, without starting blocks and running over hurdles made of 1x4's mounted on an "A" frame. College and Olympic hurdles are 3" higher than high school hurdles, which also add to the impressive "fetes" of the great Spec Towns. Spec retired as track coach at the University of Georgia where he developed 18 SEC champions, many of whom are recognized in this program. In 1968, he was elected to Georgia Hall of Fame and the Helms Track and Field Hall of Fame.

We salute a great athlete, who brought honor to his school, state and nation, and a great citizen, who by his leadership brought the best out of many others.

<u>G.O.</u>	YEAR	PARTICIPANT	TIME	SCHOOL	COACHED BY
1	1972	Anthony Norman	14.1	Carver	Erskin Boasman
II	1973	Anthony Norman	14.3	Carver	Erskin Boasman
III	1974	James Walker	13.7	West Fulton	Joseph Brown
IV	1975	James Walker	13.7	West Fulton	Joseph Brown
V	1976	Marvin Evans	14.2	Smith	Eugene Rhodes
VI	1977	Dexter Hawkins	14.0	West Fulton	Joseph Brown
VII	1978	Dexter Hawkins	13.64	West Fulton	Joseph Brown
VIII	1979	Willie Gault	14.16	Griffin	Erwin Ross
IX	1980	Melvin Hopkins	14.34	Cairo	Willie Jenkins
Χ	1981	Roger Kingdom	13.70	Vienna	Harry Ward
XI	1982	Emanuel Blakeley	14.1	Northside-Atlanta	Joseph Carpenter
XII	1983	Vinson Davis	14.07	Columbia	Brady Sigler
XIII	1984	Emanuel Blakeley	13.71	Northside-Atlanta	Joseph Carpenter
XIV	1985	Arnold Moore	14.28	Northside-Warner Ro	obins Terry Gallaher
XV	1986	Kelly Carter	13.95	S.W. DeKalb	Raymond Bonner
XVI	1987	Kelly Carter	13.96	S.W. DeKalb	Raymond Bonner
XVII	1988	Rodney Thompson	14.14	Fitzgerald	Jim Wells
XVIII	1989	Jeff Coleman	13.88	S.W. DeKalb	Ray Bonner
XIX	1990	Cedric Zachery	14.11	S.W. DeKalb	Napoleon Cobb
XX	1991	Matt Webb	14.25	McEachern	Ron Brookins
XXI	1992	Brandon Vann	14.24	Appling Co.	Jessie Massey
XXII	1993	Stanley Ridley	13.64	Central-Carrollton	Charlie Simpkins
XXIII	1994	Stewart Fleming	14.34	McEachern	Lee Gower
XXIV	1995	T. J. Nelson	13.88	Troup Co.	Lawrence Jeter
XXV	1996	Terrance Trammell	13.34	S.W. DeKalb	Napoleon Cobb
XXVI	1997	Terrance Trammell	13.41	S.W. DeKalb	Napoleon Cobb
XXVII	1998	Hassaan Stamps	14.05	McEachern	Lee Gower
XXVIII	1999	Corey Taylor	13.90	S.W. DeKalb	Napoleon Cobb
XXIX	2000	Joshua Walker	13.89	Stephenson	Don Sellars
XXX	2001	Joshua Walker	13.85	Stephenson	Don Sellars
XXXI	2002	Dexter Faulk	13.85	Stone Mountain	Ken Bailey
XXXII	2003	Aries Merritt	13.76	Wheeler	Chad Walker
XXXIII	2004	Dantrel Savage	14.02	Jordan	Russell Scott
XXXIV	2005	Tavaris Washington	13.96	Bainbridge	Larry Clark
XXXV	2006	Carl Mckenzie	13.96	S.W. DeKalb	Napoleon Cobb
XXVI	2007	William Wynne	13.72	McEachern	Michael Taylor
XXVII	2008	William Wynne	13.52	McEachern	Michael Taylor
XXXVIII	2009	Aleec Harris	13.86	Duluth	Chris Patterson
XXXIX	2010	Sir Paul Jones	13.85	Monroe	Octavia Jones
XL	2011	Jordan Moore	13.74	Union Grove E	ric Benton/Eric Daugherty
XLI	2012	Jordan Moore	13.45	M.L. King	Robert Freeman

XLII • 110 METER HURDLES CONTESTANTS • 2013

	. Λ-	PRIVATE		Heat	, Δ_	PUBLIC	
Heat			17.50	Heat	Braylen Robinson	Webster County	16.90
1 2	Ethan Ruhl Tae Carruth	Athens Academy Athens Christian	16.50 15.99	2	Tamarcus Thomas	Hancock Central	16.90
3	Darius Smith	Landmark Christian	15.13	3	Demarcus Lloyd	Dooly County	16.17
3 4	Kenny Selmon	Pace Academy	14.73	4	Dezmond Moran	Jenkins County	15.39
5	Christian Moore	First Presbyterian	15.10	5	Michael Cooper	Terrell County	16.61
6	Naim I Fareed	W. D. Mohammed	15.10	6	Jametavious Daniels	Dooly County	16.67
				7	Jainetavious Daniels Jalen Brown	Marion County	16.88
7 8	Darron Moore Sam Dobbs	First Presbyterian Landmark Christian	16.06 16.67	8	Tevis Dasher	Charlton County	16.00
8	Sam Dobbs	Landmark Christian	10.07	°	levis Dasiler	Chariton County	16.91
		Heat 1	A	A		Heat 2	
1	Blake Smith	Bremen	16.09	1	Quadrigus Mitchell	East Laurens	16.21
2	Trevor Shell	Temple	15.71	2	Justin Mccormick	Cook County	15.77
3	Trey Graham	Fitzgerald	14.82	3	Marquez Booker	Brooks County	15.30
4	Lawrence Austin	Lamar County	14.79	4	Tyrys Darrisaw	Brooks County	14.83
5	Cameron Seward	Westminster	15.29	5	Kendrick Presley	Oglethorpe County	15.19
6	Shai Brown	Laney	15.58	6	Charlie Woerner	Rabun County	15.31
7	Adrian Humphrey	Riverside Military	16.00	7	Darrius Mcmullen	Putnam County	15.85
8	Derek Pollard	Rabun County	16.73	8	David Hunter	Westside	16.59
		Heat 1	AI	AA		Heat 2	
1	Marques West	New Hampstead	16.80	1	Sam Siegel	Woodward Academy	16.90
2	Raveen Kent	Rockmart	15.91	2	DeMarcus Cunningham	Douglass	15.98
3	Elijah Hayes	Decatur	14.65	3	Jordan Davis	Thomson	14.90
4	Kevin Johnson	Appling County	14.46	4	Andrew Slanton	Sonoraville	14.63
5	Darrell Abernathy	Chapel Hill	15.41	5	Marquice Dye	Elbert County	14.79
6	Jaylen Easton	Brantley County	15.66	6	Joe Beach	St. Pius X	15.54
7	Jordan Character	Adairsville	16.38	7	Justin McCray	Buford	16.17
8	Lashawn Mobley	Appling County	17.33	8	Jermaine Wright	Washington County	17.04
		Heat 1	AA	AA		Heat 2	
1	Dubre Martin	Richmond Academy	15.47	1	Darvelle Smith	Eastside	15.55
2	Ronald Collins	Veterans	15.19	2	Andreas Ward	Statesboro	15.19
3	Xavier Gates	Woodland-Stockbridge	14.47	3	Warren Wright	Eagle's Landing	15.18
4	Jackie Childs	Westover	14.41	4	Taurean Ferguson	Jonesboro	14.52
5	Solomon Bolds	Sandy Creek	15.15	5	David Gilstrap	Marist	14.75
6	Ricky Nelson	Marist	15.35	6	Kalin Cook	Shaw	15.25
7	Rex Willis	Sandy Creek	15.46	7	Andrew Taylor	Statesboro	15.38
8	Pablo Berrios	Lanier	15.74	8	Doug Miller	Carrollton	15.58
		Heat 1	AAI	AAA		Heat 2	
1	Cameron Glenn	Stephenson	15.43	1	Elijah Green	Union Grove	15.66
2	Rick Barry	Hardaway	15.20	2	Mike Holloway	Arabia Mountain	15.21
3	Craig Sheffield	Windsor Forest	14.84	3	Taylor Brunskole	Starr's Mill	15.06
4	Myles Hunter	Heritage	14.47	4	Ja'Tarius Moore	Northside-Columbus	14.69
5	Daniel Roberts	Starr's Mill	14.85	5	Kevondre Hunt	Northside Warner Robins	14.83
6	Denzel Harper	Stephenson	15.19	6	Jordan Jackson	Kell	15.08
7	Jerome Cox II	Lakeside DeKalb	15.37	7	Terrance Jenkins	New Manchester	15.28
8	Derek Allen	Bainbridge	15.84	8	Ziere Diggs	Bradwell Institute	15.78
		Heat 1	AAA	AA	A	Heat 2	
1	Jomari Collie	Grayson	15.28	1	Ryan Nimely	Grayson	15.29
2	Will Somers	Johns Creek	14.86	2	Kylon Drones	Woodstock	14.88
3	Terrell Singleton	Kennesaw Mountain	14.37	3	Jay Lawson	Brookwood	14.51
4	Allan Frye	Campbell	14.11	4	Dyarius Tucker	Hillgrove	14.41
5	Jhibri Greer	Rockdale County	14.97	5	Devante Watts	Lowndes	14.50
6	Brandon McPherson	Berkmar Brungwiek	15.19 15.20	6	Orlando McKinley	Westlake	14.65
7 8	Samuel Myles Tanner Riddle	Brunswick	15.20 15.44	7 8	Martrice Moore Duronte Carter	McEachern	15.10 15.29
0	idililer Kluüle	North Forsyth	15.44	0	Duronte Carter	Newton	15.29



FREDDIE FREDERIKSON



800 METER RUN

GEORGIA HIGH SCHOOL RECORDS

NATIONAL HIGH SCHOOL RECORD

AAAA	1:51.75	Dunning, Campbell	2000
AAA	1:50.17	Mahoney, Marist	1999
AA	1:52.77	Scott, Lovett	1998
Α	1:49.618	Wanliss, Holy Innocents'	2011

PARTICIPANT

1:46.45

Michael Granville, Bell Gardens HS at Norwalk, CA

1996

COACHED BY

FREDDIE FREDERIKSON TROPHY LESTER MICKENS, CO-HONOREE

G.O.

YEAR

This guy was awesome - not big, just plain "gutty." Frederikson always did better than he could. Freddie won the 1500 meters at the Junior National Championship at Princeton in 1936 as a high school senior qualifying for U.S. Olympic Track team tryouts. In 1938, he won the SEC Lightweight Boxing Championship and was voted the meet's outstanding boxer. He was captain of his team. But on the track, if you didn't have at least 25% more natural talent - look out, he'd beat you. Ask anybody that ran the mile in the South during 1938, '39 and '40. Freddie was the champion. His best time as 4:22.0 and in the top 10 in the U.S.A.

Lester Mickens, cohonoree of this event, was Best Performance Winner and record setter in Georgia Olympics IV & V. He was awarded the H. J. Stegeman Trophy in Georgia Olympic V.

GEORGIA OLYMPICS 800 METER RUN BEST PERFORMANCE

SCHOOL

TIME

<u>u.u.</u>	IEAR	PARTICIPANT	IIIVIE	JCHOOL	COACHED BY
1	1972	Ricky Watson	1:54.00	Walker	Wayne Huey
II	1973	Ricky Watson	1:53.00	Walker	Wayne Huey
III	1974	Steve Cole	1:55.00	Briarwood	Ted Missildine
IV	1975	Lester Mickens	1:52.5	Gordon	Napoleon Cobb
V	1976	Lester Mickens	1:52.4	Gordon	Napoleon Cobb
VI	1977	Donald Hughes	1:52.7	N.E. Macon	Alvin Copeland
VII	1978	Jerome Williams	1:52.52	Therrell	Wallace Turner
VIII	1979	Kelvin Chester	1:55.05	Kendrick	Ben Scott
IX	1980	David Strahl	1:53.32	Tucker	Kirk Pfrangle
Χ	1981	Artis Johnson	1:54.07	Clarke Central	Steve Brooks
XI	1982	Carl Safford	1:55.03	Butler	Derrick Gilyard
XII	1983	Ken Kurilec	1:55.48	Walton	Lee Gower
XIII	1984	Tony Lewis	1:55.22	Gordon	Ted Smith
XIV	1985	Tony Williams	1:55.34	Avondale	Ron Greene
XV	1986	Mike Edwards	1:55.63	Gordon	Ronald Mitchell
XVI	1987	D'Juan Strozier	1:52.82	Woodland	Dennis Leath
XVII	1988	Neal Williams	1:54.09	Lassiter	Bryan Powell
XVIII	1989	Neal Williams	1:53.17	Lassiter	Bryan Powell
XIX	1990	Patrick Davis	1:54.38	Appling Co.	Jessie Massey
XX	1991	Hosein Burch	1:52.79	Tri-Cities	Dennis Leath
XXI	1992	Jackson Miranda	1:54.54	Darlington	Larry Baker
XXII	1993	Sidney Stegall	1:53.83	Cartersville	David Matherne
XXIII	1994	Milton Campbell	1:53.54	Douglass-Atlanta	Michael Sims
XXIV	1995	John Schroer	1:52.86	Wheeler	Craig Hines/Dave Ravenscraft
XXV	1996	Matt Day	1:53.63	Landmark Christian	Bill Thorn
XXVI	1997	Matt Day	1:54.60	Landmark Christian	Bill Thorn
XXVII	1998	lan Scott	1:52.77	Lovett	Sam Evins
XXVIII	1999	Brendon Mahoney	1:50.17	Marist	Mark Humes
XXIX	2000	Marcelo Dunning	1:51.75	Campbell	Mike McCloud
XXX	2001	Jonathan Fortenberry	1:55.82	Marietta	Roscoe Googe/James Richards
XXXI	2002	Stephen Downey	1:54.53	Westminster	Mark Cutbirth
XXXII	2003	Christopher Woods	1:54.31	Mays	Terry Davis
XXXIII	2004	Christopher Woods	1:54.83	Mays	Terry Davis
XXXIV	2005	Kirk Carter	1:56.21	Oconee County	Josh Mize
XXXV	2006	Rick Scheff	1:53.23	St. Pius X	Chad Garrison
XXXVI	2007	Marcelis Lynch	1:55.54	Parkview	Mark Whitley/James Tigue
XXXVII	2008	Marcelis Lynch	1:54.33	Parkview	Mark Whitley/James Tigue
XXXVIII	2009	Vince Brown	1:53.20	McIntosh	Lee Belknap
XXXIX	2010	Shaquille Walker	1:51.71	Richmond Hill	Jimmy Hires
XL	2011	O'Neal Wanliss	1:49.61	Holy Innocents'	Bill Railey
XLI	2012	Adel Yoonis	1:52.06	Wheeler	Greg Mitchell

LESTER MICKENS



XLII - 800 METER RUN CONTESTANTS - 2013

Heat	1 A -	PRIVATE		Heat	1 A -	PUBLIC	
1	Henry Dwyer	Athens Academy	1:54.99	1	Bryton Wenzel	Baconton	2:04.63
2	Robby Keough	Whitefield Academy	1:56.97	2	Robert Grooms	Randolph-Clay	2:08.17
3	Alex Cox	Darlington	1:58.22	3	Ismael Haynes	Terrell County	2:09.42
4	Grant Hicks	Mt. Pisgah	1:59.31	4	Ricky Bell	Telfair County	2:10.95
5	Avery Cypress	Darlington	2:00.46	5	Rickyeon Jenkins	Telfair County	2:10.17
6	Stockton McGuire	Landmark Christian	2:01.07	6	Will Archer	GMC	2:11.56
7	Chaney Westbrook	Athens Christian	2:02.17	7	Marlon Sapp, Jr.	Jenkins County	2:14.85
8	Morgan McNeill	George Walton	2:03.55	8	Radius Adams	Dooly County	2:15.39
		Heat 1	A	A		Heat 2	
1	Jag Gangemi	Westminster	2:00.56	1	Austin Dhillon	Westminster	2:00.89
2	Travet Witherspoon	Thomasville	2:04.89	2	Eddie Stafford	Spencer	2:02.91
3	Devaughn Bryant	Screven County	2:00.75	3	Carson Brown	Calhoun	2:01.73
4 5	Tony Jackson Tradd Porter	Cook County Jefferson	2:08.85 2:03.57	4 5	Jerry Butler Christan Stevens	Northeast-Macon Model	2:06.42 2:05.48
6	Josh Reid	Jefferson	2:06.60	6	Jake Morris	Wesleyan	2:05.46
7	Tuyen Bowles	Spencer	2:06.68	7	Eli Belflower	Bleckley County	2:06.72
8	Jordan Bryant	Mcintosh Co. Academy	2:09.53	8	Jaquan Zeno	Chattahoochee County	2:08.93
		Heat 1	A	AA		Heat 2	
1	David Bush	Chapel Hill	2:00.95	1	Calvin Tirrell	St. Pius X	2:01.25
2	John Isaac Smith	Oconee County	2:02.46	2	Quintavious Poole	Washington County	2:01.57
3	Paul McCloud	Chapel Hill	2:01.25	3	Drew Sands	Woodward Academy	2:01.94
4	Seth Chapman	North Hall	2:05.52	4	Harper Sigler	North Oconee	2:02.11
5 6	Billy Kuzel Ouintin Miles	Blessed Trinity North Hall	2:02.19 2:03.06	5 6	Tommy Morrison Kevin Bigsby	Cartersville Douglass	2:02.31 2:02.48
7	Ben Sowell	Blessed Trinity	2:03.08	7	Thomas Moore	North Oconee	2:04.38
8	Tyler Winslow	Buford	2:07.20	8	Johnny Vann	Appling County	2:06.19
		Heat 1	AA	AA		Heat 2	
1	Andrew Coggins	LaGrange	1:57.82	1	Romello Nalepa	Redan	1:59.21
2	Chavis Burns	Eagle's Landing	2:00.79	2	Demerius Williams	Rutland	1:59.40
3	Tyler Edenfield	Alexander	1:59.52	3	Michael Thurston	Marist	2:00.36
4	Thadeus Mitchell Drew Bellows	Jonesboro	2:01.42	4	Tyler Sheffel	Westover	2:00.91
5 6	Caleb Watson	Pickens Marv Persons	1:59.96 2:01.11	5 6	Frank Pittman Landon Moore	Marist Eastside	2:00.13 2:00.37
7	Jamal Mitchell	Shaw	2:01.21	7	Stefan Wah	Locust Grove	2:02.86
8	Bicary Daniels	Wayne County	2:03.96	8	Tyler Claxton	Perry	2:03.14
		Heat 1	AA	AAA		Heat 2	
1	Corey Jones	Richmond Hill	1:55.37	1	Patrick Fleming	Pope	1:57.07
2	Jedrek Higgins	Lakeside-DeKalb	1:58.77	2	Abraham Perez	Northside-Columbus	1:57.70
3	Taylor Huntley	McIntosh	1:58.33	3	Hunter Carter	Creekview	1:58.71
4	Alex Martinez	Winder-Barrow	1:59.40	4	Rahiim Aponte	Miller Grove	1:59.08
5 6	Daquante' Pearson Kevin Bivins	New Manchester Groves	1:59.53 2:00.00	5 6	Kameron Scott James Adams	SW DeKalb Starr's Mill	1:59.62 1:59.74
7	Rafael Salis	North Atlanta	2:00:00	7	Logan Hughes	Greenbrier	2:00.17
8	Matt Rhulin	Northview	2:01.60	8	Gunnar Stormark	Pope	2:00.20
		Heat 1	AAA	AA	A	Heat 2	
1	Cory Nicholls	McEachern	1:54.74	1	Andres Littig	North Gwinnett	1:55.71
2	Pedro Caballero	Brookwood	1:57.85	2	Nathan Riech	Milton	1:56.63
3	Adel Yoonis	Wheeler	1:55.08	3	Brian Sullivan	Walton	1:56.84
4	Tyler Woodrome	Mill Creek	1:58.56	4	Jeramey Hampton	North Gwinnett	1:57.92
5 6	Miles Dayoub Omar Scruggs	Milton Druid Hills	1:57.28 1:58.25	5 6	Kailon Brealond Maurice Montgometry	North Cobb Pebblebrook	1:57.51 1:57.83
7	Bryan Kamau	Shiloh	1:59.33	7	Erik Olsen	Johns Creek	1:59.41
8	Matt Tippins	Mill Creek	2:00.26	8	Malyyk Robinson	Morrow	1:59.55



PFRRIN WAIKFR



PERRIN WALKER

200 METER DASH



GEORGIA HIGH SCHOOL RECORDS

NATIONAL HIGH SCHOOL RECORD

20.13

AAAAA	20.94	Hill, Coffee Co.	2012
AAAA	21.15	Hill, Mays	2000
AAA	21.1	Adams, Rossville	1962
AA	21.4	McKay, Roosevelt	1982
Α	21.36	Daniel, Wrens	1984

Roy Martin, Dallas Roosevelt High School at Austin, TX

1985

GEORGIA OLYMPICS 200 METER DASH BEST PERFORMANCE

<u>G.O.</u>	YEAR	PARTICIPANT	TIME	SCHOOL	COACHED BY
1	1972	Billy Dixon	21.6	Crisp County	Willie Pickens
II	1973	Charles Hopkins	21.6	S.W. Macon	Wood Chapman
Ш	1974	Mack Greene	21.7	Dougherty	Kenneth Colquette
IV	1975	Mackel Harris	21.3	Americus	Alton Shell
V	1976	Melvin Lattany	21.5	Glynn Academy	Jimmy Howe
VI	1977	Melvin Lattany	21.6	Glynn Academy	Jimmy Howe
VII	1978	Richard Campbell	21.8	Hardaway	Grady Elmore
VIII	1979	Stanley Floyd	21.45	Dougherty	Rex Lynch
IX	1980	Edward Chambers	21.83	Hardaway	Sanford Isom
Χ	1981	Ronnie Dennis	21.65	Griffin	Erwin Ross
XI	1982	Samuel Graddy	21.49	Northside-Atlanta	Joseph Carpenter
XII	1983	Greg Moses	21.62	Clarke Central	Steve Brooks
XIII	1984	LoRenzo Daniel	21.46	Wrens	Marion Samuels
XIV	1985	Alfred Rawls	21.61	Wilcox Co.	Dennis Clack
XV	1986	Tony Brown	21.61	Warner Robins	Richard Fendley
XVI	1987	Eddie Miller	21.60	S.W. DeKalb	Raymond Bonner
XVII	1988	Rodney McCoy	21.75	Villa Rica	Robert Skinner
XVIII	1989	Wesley Russell	21.61	Franklin Co.	Ron Carter
XIX	1990	Hason Graham	21.39	S.W. DeKalb	Napoleon Cobb
XX	1991	Jermaine Chaney	21.60	West Hall	Tom Taylor
XXI	1992	Michael Barron	21.34	Northeast	Walter Daniel
XXII	1993	Derrick Stegall	21.32	Newnan	Lorenzo Ward
XXIII	1994	Jermaine Stringer	21.44	S.W. DeKalb	Napoleon Cobb
XXIV	1995	Eric Hall	21.50	Lithonia	Willie Andrews
XXV	1996	Bryan Harrison	21.18	Roswell	Chuck Cullen
XXVI	1997	Bryan Harrison	21.34	Roswell	Chuck Cullen
XXVII	1998	Clint Crenshaw	21.36	S.W. DeKalb	Napoleon Cobb
XXVIII	1999	Brian Sears	21.46	Liberty County	Bill Brock
XXIX	2000	Brandon Hill	21:15	Mays	Terry Davis
XXX	2001	Pedro Holiday	21:44	Pepperell	Kevin Hunt
XXXI	2002	Dexter Faulk	21.55	Stone Mountain	Ken Bailey
XXXII	2003	Michael Grant	21.17	Stephenson	Don Sellers
XXXIII	2004	Demiko Goodman	21.34	Newnan	Harold Goodman
XXXIV	2005	Justin Oliver	21.38	Redan	Willie Griffieth
XXXV	2006	Evander Wells	21.28	Stone Mountain	Charles Reeves
XXXVI	2007	Brandon Lowe	21.50	Banneker	Kevin Jefferson
XXXVII	2008	Travis Benton	21.54	Redan	Willie Griffieth
XXXVIII	2009	Eric Harris	21.18	Kell	Doug Orebaugh
XXXIX	2010	Wayman Storey	21.26	Morrow	Travis Hinton
XL	2011	Alexander Reese	21.20	Lassiter	Tom Jones
XLI	2012	Tyreek Hill	20.94	Coffee	Jerry Hill



XLII - 200 METER DASH CONTESTANTS - 2013

Heat '	1 A -	PRIVATE		Heat	1 A -	PUBLIC	
1	Nick Dawson	ELCA	22.94	1	Andrew Lee	Charlton County	23.56
2	Josiah Brooks	Athens Christian	22.81	2	Bernard Lumpkin	Terrell County	23.06
3	Demetris Robertson	Savannah Country Day	22.60	3	Cameron Mayweather	Hancock Central	22.51
4	Christian Coleman	OLM	22.50	4	Perfect Robinson	Twiggs County	22.27
5	Jevius Terry	ELCA	22.55	5	Raytez Jenkins	Central-Talbotton	22.30
6	Keon Douglas	Mt. Vernon	22.75	6	Jerkerious Scott	Terrell County	23.07
7	lan Winder	Darlington	22.83	7	Tre Butts	Twiggs County	23.22
8	Justin Brooks	Athens Christian	23.08	8	Marquail Middleton	Calhoun County	23.59
		Heat 1	A	A		Heat 2	
1	Nic McBride	Vidalia	22.72	1	Tommy Davis	Kendrick	22.77
2	Jaquivus Cannon	East Laurens	22.20	2	Jayden Porch	Chattooga	22.61
3	Jared Miller	Greene County	22.09	3	Jared Pepper	Model	22.51
4	Darius Slayton	GAC	22.08	4	Keyondre Wright	Greene County	22.18
5 6	Justin Parrish Matavious Brooks	Metter Brooks County	22.46 22.62	5 6	Mario Mcclendon Travonte Chambers	Bleckley County Kendrick	22.36 22.58
7	Derrick Farrow	Bleckley County	22.69	7	Tyler Williams	Screven County	22.66
8	Charles Mack	Wesleyan	22.86	8	Damion Cobb	Brooks County	22.77
		Heat 1	A	AA		Heat 2	
1	Thomas Wilson	Buford	22.44	1	D'Andre Miller	New Hampstead	22.74
2	Curtis Davenport	Central Carroll	22.28	2	Wesley Shaw	Woodward Academy	22.39
3	Tyler Gibson	Peach County	22.22	3	Dieon Sellers	Cedar Grove	22.23
4	Darius Freeman	Cedar Grove	21.80	4	Jamal McDaniel	Chapel Hill	21.88
5 6	Rico Johnson Tyshon Dye	Swainsboro Elbert County	22.04 22.34	5 6	Kevon Hudson Jordan Vann	North Oconee Appling County	21.91 22.25
7	Quinn Davis	Buford	22.43	7	Trey Barnett	Elbert County	22.40
8	K'Lan Harris	Henry County	22.84	8	Daemyon Hassell	Towers	22.75
		Heat 1	AA	AA		Heat 2	
1	Jermaine Baxley	Burke County	22.40	1	KeAndre Williams	West Laurens	22.42
2	Trent Terrell	Carrollton	21.98	2	Clark Jones, Jr	Lithonia	22.05
3	Deion Reid	Redan	21.82	3	Treyveon Herring	Fayette County	21.92
4	Ryan Clark	Banneker	21.44	4	Demoton Boyd	LaGrange	21.60
5 6	Nick Davis Trev Mixon	Mary Persons Cross Creek	21.99 22.19	5 6	Kendarius Webster Kibwe Troupe	Stockbridge Rutland	21.97 22.12
7	Adarius King	Crisp County	22.19	7	Johntaz Webb	Shaw	22.12
8	Craig Reddix	Westover	22.68	8	Jacob Keith	Heritage	22.56
		Heat 1	AAI	AAA	1	Heat 2	
1	Jasyn Stanley	Creekside	22.38	1	Kentravious Davis	Harris County	22.39
2	Darius Statham	Mays	22.14	2	Jared Tucker	Stephenson	22.16
3	Jonathon Jones	Arabia Mountain	21.86	3	Marquett Simmons	Mt. Zion-Jonesboro	21.88
4	Darius Watkins	Grovetown	21.58	4	Derrick White	Lithia Springs	21.79
5	Evan Berry	Creekside	21.81	5	Jeremy Harden	Greenbrier	21.70
6 7	Miles Wallace Asa Smith	Sprayberry Cedar Shoals	22.11 22.28	6 7	Kavion Williams Donte Williams	ML King Effingham County	21.92 22.21
8	Aaron Jones	South Paulding	22.61	8	CJ Woods	Woodland Carters	22.47
		Heat 1	AAA	AA	A	Heat 2	
1	Dwayne Smith	Collins Hill	22.75	1	James Richardson	Brunswick	22.78
2	Matt [*] Azemar	Johns Creek	21.99	2	Zachary Gunnz	Alpharetta	22.08
3	Kirvonte Benson	Marietta	21.96	3	Nicholas Bradley	Shiloh	22.47
4	Devin Putmon	Kennesaw Mountain	21.77	4	Demetrius Duggans	Hillgrove	21.80
5	Michael Cheeks	Mill Creek	22.25	5	Justin Leggett	Camden County Shiloh	22.07
6 7	Bingo Morton Quincy Perdue	Langston Hughes Lassiter	22.65 22.40	6 7	Grant Swinton Andrew Kwatang	Roswell	22.65 22.39
8	Nelson Herring	Valdosta	22.40	8	Brandon Roberts	Lowndes	22.80
	o o						



VASSA CATE



300 M INTERMEDIATE HURDLES

GEORGIA HIGH SCHOOL RECORDS NAT

NATIONAL HIGH SCHOOL RECORD

AAAAA	35.67	Wynne, McEachern	2007
AAAA	36.56	Trammell, S.W. DeKalb	1997
AAA	36.74	Grier, Westlake	2006
AA	36.82	Patterson, Henry Co.	2009
Α	38.05	Calhoun, Lanier Co.	1998

35.02

Reggie Wyatt, Riverside La Sierra, GA at Clovis, CA 2009

VASSA CATE TROPHY

Vassa Cate played first string halfback for three coaches at Georgia - Harry Mehre, Joel Hunt, and was Wally Butts' first captain in 1939. Vassa scored 8 touchdowns as a sophomore, all originating more than 30 yards away from the goal. He held the Sanford Stadium kickoff return record of 95 yards for 35 years. He also returned a kickoff against Mercer for 85 yards and had a 50-yard punt to beat Tulane 7 to 6. In track, Vassa was SEC 100 Yard Dash champion in 1938, 3rd in 1939, and 2nd in 1940. He was 2nd all three years in High Hurdles. He was SEC champion in 220 Low Hurdles in 1939 and in 1940 set a record that stood for 23 years at 23.1 seconds. He fell on the 8th hurdle in 1938 while leading the race.

Vassa was selected by Coach Mehre to the All Time All Mehre Team. He was elected to All Time All Southern Track Team. He was elected to State of Georgia Athletic Hall of Fame. He was voted outstanding player vs. Georgia Tech's '39 Orange Bowl Team. Vassa coached South Georgia All Stars in the Annual North-South Football Game. He coached at Riverside Military and his track team won G.I.A.A. He coached football and track at Waycross High and his track teams won 10 straight district and region championships. He served as principal of Calhoun High School for five years and served as Superintendent of Calhoun City Schools for 21 years. He retired in January of 1980.

Vassa Cate passed away at the age of 82 and will be missed by all.

GEORGIA OLYMPICS 300 METER INTERMEDIATE HURDLES BEST PERFORMANCE

G.O.	YEAR	PARTICIPANT	TIME	SCHOOL	COACHED BY
1	1972	Jeff Dudley	19.8	Columbia	James Casteel
II	1973	Anthony Norman	20.1	Carver	Erskin Boazman
III	1974	James Walker	38.3	West Fulton	Joseph Brown
IV	1975	James Walker	37.7	West Fulton	Joseph Brown
V	1976	Barry Crawford	38.3	Douglas Co.	Chester Forsh
VI	1977	Jeff Fain	38.3	Shamrock	Bill Chadwick
VII	1978	Dexter Hawkins	37.61	West Fulton	Joseph Brown
VIII	1979	Johnny Williams	38.92	Lowndes	Newman Sanchez
IX	1980	Stanley Blalock	38.48	Northside-Atlanta	James Jackson
Χ	1981	Stanley Blalock	38.53	Northside-Atlanta	Joseph Carpenter
XI	1982	Stanley Blalock	37.43	Northside-Atlanta	Joseph Carpenter
XII	1983	Vinson Davis	37.95	Columbia	Brady Sigler
XIII	1984	Emanuel Blakeney	37.20	Northside-Atlanta	Joseph Carpenter
XIV	1985	Tony McKennie	37.89	Collins	Barry Southerland
XV	1986	Kelly Carter	37.44	S.W. DeKalb	Raymond Bonner
XVI	1987	Kelly Carter	37.12	S.W. DeKalb	Raymond Bonner
XVII	1988	Rodney Thompson	37.78	Fitzgerald	Jim Wells
XVIII	1989	Eric Reeves	37.49	Shaw	Mike Stephens
XIX	1990	Cedric Zachery	37.61	S.W. DeKalb	Napoleon Cobb
XX	1991	Carlos Blake	37.71	S.W. Macon	Clyde Barden
XXI	1992	Abdul Pulliam	37.13	Stephens Co.	Jeff Burke
XXII	1993	Arthur Cannon	37.68	Redan	Perry Abrams
XXIII	1994	Craig Pickett	38.84	Bleckley Co.	Shelly Cranford
XXIV	1995	Angelo Taylor	37.53	S.W. DeKalb	Napoleon Cobb
XXV	1996	Angelo Taylor	36.83	S.W. DeKalb	Napoleon Cobb
XXVI	1997	Terrance Trammell	36.56	S.W. DeKalb	Napoleon Cobb
XXVII	1998	Hassaan Stamps	37.08	McEachern	Lee Gower
XXVIII	1999	Corey Taylor	37.24	S.W. DeKalb	Napoleon Cobb
XXIX	2000	Jonathan Walker	37.41	Dunwoody	Kevin Jernigan
XXX	2001	Joshua Walker	37.89	Stephenson	Don Sellars
XXXI	2002	Roy Cheney	36.91	Evans	David Machovec
XXXII	2003	Aries Merritt	36.71	Wheeler	Chad Walker
XXXIII	2004	Damian Prince	37.34	S.W. DeKalb	Napoleon Cobb
XXXIV	2005	Tavaris Washington	36.74	Bainbridge	Larry Clark
XXXV	2006	Tim Grier	36.74	Westlake	Rendell Jackson
XXXVI	2007	William Wynne	35.67	McEachern	Michael Taylor
XXXVII	2008	William Wynne	36.28	McEachern	Michael Taylor
XXXVIII	2009	Jamal Patterson	36.82	Henry County	Vincent Rosser
XXXIX	2010	Sir Paul Jones	37.00	Monroe	Octavia Jones
XL	2011	Jonathan Jones	37.39	Carrollton	Craig Musselwhite
XLI	2012	Jamario Calhoun	36.97	Cedar Shoals	Roger Edmonds



Heat	. Δ-	PRIVATE		Heat	. Д	- PUBLIC	
	Darron Moore		43.77	1 1	Edgar Duran	Claxton	44.05
1 2	James Davis	First Presbyterian Tallulah Falls	43.77 42.76	2	Evan Credeur	Claxton	43.46
3	Louis Jourdan	OLM	42.70	3	Titus Lawrence	Mitchell County	42.11
3 4	Kenny Selmon	Pace Academy	38.99	4	TJ Lowe	Twiggs County	42.04
5	Darius Smith	Landmark Christian	41.56	5	Roderick McKenzie	Calhoun County	42.28
6	Christian Yancey	ELCA	42.41	6	Demarcus Lloyd	Dooly County	43.72
7	Christian rancey Christos Martinez	Athens Christian	43.05	7	Dezmond Moran	Jenkins County	43.88
8	Marquise Christian	Athens Christian	44.38	8	Quatavious Brisco	GMC	44.27
	4			_	•		
		Heat 1	A	A		Heat 2	
1	Tucker Pearson	Riverside Military	42.12	1	Trevor Shell	Temple	42.14
2	Walker Green	Westminster	41.44	2	Adam Sanders	Westminster	41.55
3	David Hunter	Westside	40.79	3	Trey Graham	Fitzgerald	41.19
4	Lawrence Austin	Lamar County	39.70	4	Tyrys Darrisaw	Brooks County	40.45
5	Justin Harrison	Calhoun	40.74	5	Kendrick Presley	Oglethorpe County	40.55
6	Marquez Booker	Brooks County	41.68	6	Devaughn Bryant	Screven County	41.50
7	Justin McCormick	Cook	42.10	7	Adrian Humphrey	Riverside Military	41.92
8	Ryan Horton	Bryan County	42.25	8	Marcus Harris	Macon County	42.23
		Heat 1	A	AA		Heat 2	
1	Alie Kamara	Cross Keys	42.11	1	Jovan Patterson	Franklin County	42.34
2	DeMarcus Cunningham	Douglass	41.34	2	Justin McCray	Buford	41.61
3	Damian Sanders	Washington County	40.13	3	Tyler Terry	Central-Carroll	40.23
4	Kevin Johnson	Appling County	38.51	4	Wake Roberds	Oconee County	39.14
5	Joe Beach	St. Pius X	39.99	5	Elijah Hayes	Decatur	39.88
6	Rogerick Goss	Hart County	41.54	6	Malcom Lowe	Peach County	40.63
7	Jacob Chinn	Carver Columbus	42.05	7	Jaylen Easton	Brantley County	41.81
8	Shane Ward	Cedar Grove	42.41	8	Jordan Davis	Thomson	42.35
		Heat 1	AA	AA		Heat 2	
1	Ricky Nelson	Marist	41.05	1	Labrell Tumblin	Monroe-Albany	41.19
2	Andreas Ward	Statesboro	39.51	2	Lorenzo James	Eastside	40.60
3	Taurean Ferguson	Jonesboro	38.70	3	Rex Willis	Sandy Creek	38.97
4	Xavier Gates	Woodland-Stockbridge	38.42	4	Caleb Jonhson	Carrollton	38.79
5	Jackie Childs	Westover	39.37	5	Solomon Bolds	Sandy Creek	38.85
6	Ronald Collins	Veterans	40.44	6	Sean Daigre	Fayette County	40.23
7	Ricardo Murphy	Woodland-Stockbridge	41.05	7	Andrew Taylor	Statesboro	40.85
8	Ian Grandison	Redan	41.57	8	Alex Reynolds	NW Whitfield	41.41
		Heat 1	AA	AAA	1	Heat 2	
1	Joseph Spann	Ola	41.26	1	Derek Allen	Bainbridge	41.29
2	Cameron Glenn	Stephenson	40.00	2	Jordan Jackson	Kell	40.07
3	Kevondre Hunt	Northside Warner Robins	38.91	3	Daron Mittchell	Miller Grove	39.37
4	Christopher Morris	SW DeKalb	38.87	4	Rick Barry	Hardaway	39.01
5	Taylor Brunskole	Starr's Mill	39.41	5	Myles Hunter	Heritage	38.88
6	Amari Carter	Riverwood	39.99	6	Craig Sheffield	Windsor Forest	39.77
7	Justin McElroy	Cedar Shoals	40.56	7	Deon Davis	Richmond Hill	40.26
8	Chisom Nwaogu	Hiram	41.64	8	Ja'Tarius Moore	Northside-Columbus	41.56
		Heat 1	AAA	AAI	A	Heat 2	
1	Brandon Williams	Lovejoy	40.38	1	Kevin Lashley	East Coweta	40.39
2	Duronte Carter	Newton	39.48	2	Devante Watts	Lowndes	39.62
3	Dante Johnson	Campbell	38.43	3	Nathan Strother	Norcross	38.87
4	Allan Frye	Campbell	37.57	4	Dyarius Tucker	Hillgrove	38.29
5	Jeremy McDuffie	Shiloh	38.83	5	Christian Smith	Grayson	38.78
6	Josiah Robinson	Centennial	39.62	6	Chris Otis	Berkmar	39.40
7	Will Somers	Johns Creek	39.87	7	Terrell Singleton	Kennesaw Mountain	39.87
8	Rashad Hall	Berkmar	40.54	8	Kylon Drones	Woodstock	40.52



SAM BURKE



SAM BURKE

GEORGIA HIGH SCHOOL RECORDS

NATIONAL HIGH SCHOOL RECORD

3:07.40

AAAA	3:13.21	S.W. DeKalb	1987
AAA	3:15.32	Gordon	1984
AA	3:16.0	Lakeshore	1979
Α	3:21.33	Dooly County	1991

Hawthorne (CA) High School at Austin, TX

1985

GEORGIA OLYMPICS 1600 METER RELAY BEST PERFORMANCE

JAM DUIKL
TROPHY
Mention the name
Sam Burke and you men-
tion young people. For
over 30 years, Samuel F.
Burke served the Georgia
High School Association
as Executive Secretary.
Mr. Burke served as a
teacher, coach, principal
and superintendent. He
was 32nd degree KCCH
of the Scottish Rite, and
was active in church and
community.
He served as presi-
dent of the National Fed-
eration of High School
Athletic Association and
as a Consultant on State,
National and Interna-

tional Athletic Rules Committees. For 29 years, he was chairman of the High School Football Rules Committee. His lifetime membership in the Georgia Athletic Coaches Association and his appointment to the Georgia Sports Hall of Fame showed the high regard in which his colleagues held him. We appreciate the fine marks that Sam Burke left for the young people of this state.

G.O.	YEAR	SCHOOL		TIME	СОАСН
<u> </u>	1972	Henderson		3:18.1	Allen Moore
i II	1973	S.W. Macon		3:24.3	Woody Chapman
iii	1974	N.E. Macon		3:20.4	Alvin Copeland
IV	1975	N.E. Macon	TIE	3:18.5	Alvin Copeland
		S.W. Atlanta	TIE	3:18.5	James L. Jackson
V	1976	S.W. Atlanta		3:19.5	James L. Jackson
VI	1977	Douglass - Atlanta		3:21.0	Edward Pinkston
VII	1978	Baker		3:17.74	Paul Waldrop
VIII	1979	Lakeshore		3:17.1	David Sexton
IX	1980	Columbia		3:18.51	Brady Sigler
X	1981	Griffin		3:17.55	Erwin Ross
ΧI	1982	Griffin		3:17.06	Erwin Ross
XII	1983	Columbia		3:16.07	Brady Sigler
XIII	1984	Gordon		3:16.42	Ted Smith
XIV	1985	Griffin		3:16.84	Erwin Ross
XV	1986	S.W. Macon		3:17.24	Willie Goolsby
XVI	1987	S.W. DeKalb		3:14.31	Raymond Bonner
XVII	1988	Griffin		3:18.58	Erwin Ross
XVIII	1989	S.W. DeKalb		3:17.37	Raymond Bonner
XIX	1990	George		3:18.74	Leland Mangrum
XX	1991	S.W. DeKalb		3:17.65	Napoleon Cobb
XXI	1992	S.W. DeKalb		3:16.72	Napoleon Cobb
XXII	1993	Tri-Cities		3:15.40	Bill Collins
XXIII	1994	Douglass-Atlanta		3:15.54	Michael Sims
XXIV	1995	Crim		3:16.85	William Lester
XXV	1996	S.W. DeKalb		3:15.03	Napoleon Cobb
XXVI	1997	Mays		3:17.85	Terry Davis
XXVII	1998	McEachern		3:15.51	Lee Gower
XXVIII	1999	Stephenson		3:15.17	Bill Chadwick
XXIX	2000	Stephenson		3:20:36	Don Sellars
XXX	2001	Mays #1		3:18.79	Terry Davis
XXXI	2002	S.W. DeKalb		3:17.28	Napoleon Cobb
XXXII	2003	Douglass-Atlanta		3:15.94	Joe Paige, Sr.
XXXIII	2004	Redan		3:16.02	Willie Griffieth
XXXIV	2005	Redan		3:14.10	Willie Griffieth
XXXV	2006	Marietta		3:17.06	Roscoe Googe/James Richards
XXXVI	2007	McEachern		3.16.95	Michael Taylor
XXXVII	2008	Douglass-Atlanta		3:14.36	Joe Paige
XXXVIII	2009	Cedar Grove		3:15.87	Ray Bonner
XXXIX	2010	Tucker		3:15.71	Todrick Malone
XL	2011	South Gwinnett		3:16.82	Sharard Pritchett
XLI	2012	Stone Mountain		3:15.28	John Williams

XLII • 1600 METER RELAY CONTESTANTS • 2013

Lane	Heat Number 1 A-PRIVATI	E		Lane	Heat Number 1		
Laпе 1	Patrick Hague, Barron Jones, Connor Jones,	First Presbyterian (A)	3:39.93	Lane 1	Darius Britt, Alexus Davis, Clark Jones, Jr., Akillion Parks,	Lithonia (A)	3:25.46
2	William Roddenberry, Sam Lui, Sonny Bailey Jordan Brown, Xori Johnson, Kenny Selmon,	Pace (A)	3:31.61	2	DeAndre Vickers, Jr., Dannito Dixon Caleb Jonhson, Cassidy Emory, Blake Hamil, Jarel Rowe,	Carrollton (A)	3:22.59
3	Reid Williams, Joshua Rogers Cole Higbie, Austin Hoover, Stockton McGuire,	Landmark Christian (A)	3:29.23	3	Marquis Barnes, DeAntoine Cammons Solomon Bolds, Jarrod Stanley, Rex Willis, Biko Hemphill,	Sandy Creek (A)	3:22.33
4	Sam Dobbs, Darius Smith, Taylor Snyder Reeves Brown, Alex Cox, Avery Cypress, Carter Dingler,	Darlington (A)	3:25.61	4	Devon Lewis, Eric Sweeney Kibwe Troupe, Demerius Williams, Darius Cooper,	Rutland (A)	3:20.55
5	Chandler Duggan, Ian Winder	Athens Christian (A)	3:31.62	5	Deandre Person, Brandon Bawn, Dearius Oliver Damar Chanis, Ryan Clark, Kden Johnson, Raynard Joseph, Xavier Poole-Fortson	Banneker (A)	3:24.22
6	Levi Cummings, Josiah Brooks, Chaney Westbrook, Justin Brooks, Jay Acker, Tae Carruth Christian Coleman, Chibueze Emefo, Louis Jourdan,	OLM (A)	3:37.87	6 7	Adrian Bell, Raheim Jennings, Alan Potts, Deonte Hollaway, Tamyrik Fields	Hephzibah (A)	3:24.78
7	Delfayeo Matthews, Jameson Vest, William Rohling			•	David Whitehead, Lavonte Williams, Kalin Cook, Bishop Davis, Johntaz Webb	Shaw (A)	3:24.77
8	Max Aden, Ian Ainsworth, Grant Hicks, Carson Howe, John O'Connor Brent Blackwell, Evan Bohannan, Gerald Mitchell, John Towne	Mt. Pisgah (A) North Cobb Christian (A)	3:38.50 3:40.50	8	Kevin McCauley, Marquiese Martinez, Carl King, Tymashyte Kendrick, Kevin Williams, Demetrius Williams	Monroe Albany (A)	3:27.65
	A-PUBLIC			Lane	Heat Number 2 Chris Williamson, Dajuan Harding, Rashawn Harris,	Liberty County (A)	3:25.71
Lane	Heat Number I		2 42 02	2	Jordan Waters, Myles Philpot Craig Reddix, Scott Sanders, Marquis Jones, Tyler Sheffel,	Westover (A)	3:23.99
1	Roderick McKenzie, Isaiah Hallmon, DaJohn Williams, Xavier Johnson, Ian Johnson, Robert Howard	Calhoun County (A)	3:43.82	3	Quidez Carter, Jaelon Benjamin Ricardo Murphy, Dillion Watson, Adonis Spinks, Xavier Gates	Woodland Stockbridge (A)	3:23.57
2	Zadarian Moses, Marquis Butts, Raheem Gardner, Kelsey Terry, Brandon Brown, Josiah McCoy	Webster County (A)		4	Christian Santiago, Trey Mixon, Lee Hemrick,	Cross Creek (A)	3:21.62
3	Blake Mathis, Rokeem Johnson, DeWalt Davis, Jerkerious Scott, Jah'leel Hicks, Bernard Lumpkin	Terrell County (A)	3:37.67	5	Devon Diamond, Markell Holliday Blake Bastian, lan Grandison, Romello Nalepa,	Redan (A)	3:21.78
4 5	Brandon Wilmore, Tre Butts, Andrevious Johnson, Perfect Robinson Quatavious Brisco, Markel Jones, Malik Bradley,	Twiggs County (A) GMC (A)	3:34.77 3:36.99	6	Deion Reid, Calvin Simpson, Michael Waters Mark Harris, Ken Hike Jr., Antonio Manson, Denzel Franklin	Columbia (A)	3:24.63
6	Taylor Payne, Colby Lawrence, Quan Wright Jerreal Cammon, Dericus Ford, Aavier McGhee,	Greenville (A)	3:41.47	7	Landon Moore, Darvelle Smith, Derrick Jackson, Jamal Hardge, Taj Horton, Cameron Bond	Eastside (A)	3:24.30
7	Elijah Amie, Demetrius Simmon Bryce Cosby, Tra Minter, Jonathan Thompson,	Schley County (A)	3:42.48	8	Alexander Akil, Cymeon Burden, Chavis Burns, Aaron Dore, Jeremy Harris, Leonard Mason	Eagle's Landing (A)	3:27.10
8	Dominique Morgan, Gavyn Crawford, Dontravious Carter Roy Pound, Albert White, Rickyeon Jenkins,	Telfair County (A)	3:44.97				
8	Ricky Bell, Jordy Towns, Devin Edwards	leifair County (A)	3:44.97				
	AA				AAAA		
Lane	Heat Number 1			Lane	Heat Number 1	Distance of LULIAN	2.2777
1	Deion Curry, Lorenzo Davis, Jonathan Davison, Chris Lee, Tyrek Lyles, Fred Means	Early County (A)	3:34.93	1	Deon Davis, Darryl Dunham, Corey Jones, Zarrius Walker, Naldre' Williams	Richmond Hill (A)	3:27.76
2	Brett Moss, Keidron Isham, Carson Brown, Paco Ramirez, Nik Johnson Henry Collins, Charles Mack, John McClesky,	Calhoun (A) Wesleyan (A)	3:30.73 3:26.80	2	Abraham Perez, Ventavius Sears, Ja'Tarius Moore, JaTaurean Moore, Damontry Myers, Tyrris Mitchell	Northside Columbus (A)	3:25.32
4	David Monte, Jake Morris, John Walker Micah Abernathy, Javon Largie, Chris Williams,	GAC (A)	3:26.58	3	Marcus Smith, Aymir Taylor, Rahiim Aponte, Daron Mittchell, Karon White, Jerico Carmichael	Miller Grove (A)	3:22.47
5	Darius Slayton, Jaelen Venable, John Parker			4	Jeremiah Barber, Chris Hudley, Andrew Nsuk, Joshua Simmons, Marquett Simmons, Marquis Williams	Mt. Zion Jonesboro (A)	3:20.87
	Nygel Lewis, Jerry Butler, Davion Anderson, Quartez Lester, Dequan Johnson, Kecory Denson	Northeast Macon (A)	3:33.06	5 6	Samari Bates, Miles Jones, Connor McKnight, Matthew Rather Evan Berry, Malik Davis, Demaurian Franklin,	Dunwoody (A) Creekside (A)	3:22.46 3:23.95
6	Sam Jackson, Tony Jackson, Anthony Johnson, Justin Mccormick, Zack Williams	Cook County (A)	3:35.57	7	Jasyn Stanley, Deantre Turman, Chris Sanders CJ Stone, Myles Hunter, Malik McCrary, Jeremy Milton, Kimari Neal	Heritage (A)	3:27.40
7	Gage Lawson, James Howard, Josh Reid, Tradd Porter, Alex Parrish, Andrew O'Cock	Jefferson (A)	3:34.81	8	Jared Baldwin-Brown, Silas Greene, Andre Houser-Cross, Demarquis Polite, Kavion Williams, Romelo Shumake	MLK (A)	3:28.13
8	Denzel Butler, Malik Kelly, Justin Parrish, Lenton Williams	Metter (A)	3:41.52		Serial quist once, terrori Villianis, torreto sharrate		
Lane	Heat Number 2			Lane	Heat Number 2		
1	Rahjee Brown, Simean Robinson, Brandon Scott, Cortavious Stepney, Arzayan Smith	Jordan (A)	3:38.65	1	Aaron Jones, Timothy Smalls, Chandler Burks, Josh Hill, Anthony Carattini, Dakota Brinkley	South Paulding (A)	3:27.82
2	Temperance Simmons, Broderick Allen, Jmaan Bostic, Assante Manner, Aaron Duffie	East Laurens (A)	3:32.44	2	Donte Williams, Marcel Henderson, Kevin Smith, Tyjon Williams Jalen Smith, Darius Statham, Terrence Wheeler,	Effingham County (A) Mays (A)	3:26.08 3:23.58
3	Antone Bunbury, Chance Harkins, Quontavious Smith, Devaughn Bryant, Tyler Williams, Desmond White	Screven County (A)	3:32.41	4	Tiaunte Waters, Deangelo Yancey Asa Smith, Tomara Lowe, Breshawrd Cooper,	Cedar Shoals (A)	3:22.29
4	Walker Green, Austin Dhillon, Adam Sanders, Jag Gangemi, Jordan Flowers, David Mitchell	Westminster (A)	3:29.96	5	Justin McElroy, Tay Bowen, Tyler Hitchcock	Northgate (A)	3:21.51
5	Treston Mohone, Quintavious Waller, Darrius Mcmullen, Gary Waller, Terry Dorsey, Damian Brannon	Putnam County (A)	3:31.72		Malik Wade, Adrian Tolbert, Logan Langner, Benton Washington, Jie Smith, Garrett Stephens Brandon Hightower, Terrance Jenkins, Darius Meabon,	_	
6	Gabe Carrillo, Voltaire Driver, Josh Johnson, Jesse Prater, Blake Smith, Evan Stiles	Bremen (A)	3:34.09	6	Jaelin Morgan, Daquante' Pearson, Tyler Simmons	New Manchester (A)	3:23.67
7	Devarious Smith, Demarcus Grant, Tomarkus Young, DJ Binns, William Smith, Jaquavious Blackburn	Washington-Wilkes (A)	3:33.05	7 8	Alton Miller, Jovante Ross, Derek Allen, Terry Lewis, Justin Baker James Elizer, Dylan Martin, Greg Veneziale, Melik Williams	Bainbridge (A) North Paulding (A)	3:26.66 3:27.90
8	Donald Bonner, Kenneth Byrd, James Johnson,	Jeff Davis (A)	3:39.22				
	Durran Gonzalez, Kelley Barnes, Jarrod Sims						
Lane	Heat Number 1			Lane	Heat Number 1		
1	Quinn Davis, Justin McCray, Trey Neal, Colston Vukanavich, Thomas Wilson, Tyler Winslow	Buford (A)	3:31.57	1	Jeramey Hampton, Andres Littig, John Rooke,	North Gwinnett (A)	3:25.56
2	Cristian Padilla, Samuel McDade, Christian Newkirk, Joshua Lewis, Alie Kamara	Cross Keys (A)	3:29.14	2	Jordan Thomas, Taylor Miller, Thomas Quirin Marcus Beasley, Brian Francois, Rontavious Banks, Khorvon Nelson	Alcovy (A)	3:23.60
3	Christian Warczak, Michael DeShay, Wesley Shaw,	Woodward (A)	3:26.54	3	Madison Evans, Tanner Hayes, Daniel Meier, Obos Ikpefan, Andrew Kwatang, Drew Kelley	Roswell (A)	3:21.65
4	Kyle Hawkins, Drew Sands, Sam Siegel Nicholas Everett, Darius Freeman, Adrian Green, Daletavious Mcgee, Demetrius Pinkett, Shane Ward	Cedar Grove (A)	3:22.75	4	Jalil Braxton, Andy Cadley, Martrice Moore, Cory Nicholls, Cedric Nicholson, Rajon Wright	McEachern (A)	3:19.48
5	Matt Gehr, Wake Roberds, Grant Williams, Zach Willis,	Oconee County (A)	3:28.21	5 6	Jeremy McDuffie, Cameron Stewart, Nicholas Bradley, Grant Swinton Amodre Bolden, Trae Bonner, Aaron Davis, English Johnson,	Shiloh (A) Luella (A)	3:22.15 3:24.93
6	Chase Major, John Isaac Smith Sean Harner, Ross Morris, Trey Clark, Rogerick Goss.	Hart County (A)	3:28.87	7	Kelly Thompson, Malik Torrance		
7	Derickus Mattox, Raques Daniel Rashon Johns, Jamarcus Morrissette, David Bush,	Chapel Hill (A)	3:31.46	•	Gabe Blackmon, Treymane Flagler, Keshawn Stubbs, John Willingham, Josh Willingham	Westlake (A)	3:24.38
8	Eric Marion, Spencer Carroll, Paul McCloud Andrew Bergin, Coley Laudermilk, Dalton Whitfield.	White County (A)	3:33.99	8	Marc Griffiths, Joseph Wright, Chaz Mapp, TJ Warren, Alonzo Allen, Malik Dawkins	Rockdale County (A)	3:26.66
Lane	Maurice Sutton, Caleb Stephenson, Will Gearing Heat Number 2			Lane	Heat Number 2		
1	Anthony Kimble, Jacob Chinn, Ohalif Kimbrough.	Carver Columbus (A)	3:32.66	1	Erik Olsen, Scott Mohr, Sachit Gowda, Matt Azemar, Vincent Myers, Ian Lu	Johns Creek (A)	3:26.29
2	Arevett Lewis, Kiante Walton, Tailik Quarterman Matthew Alford, Kawon Bryant, Nick Colvin,	North Oconee (A)	3:30.32	2	Shemar Rannie, Alex Grady, Duronte Carter, Malik Frankllin, Christian Scott, Jamal Ridgel	Newton (A)	3:23.89
3	Kevon Hudson, Harper Sigler, Cole Thornton Cooper Metzler, Fred Dorsey, Calvin Tirrell, Joe Beach,	St. Pius X (A)	3:28.10	3	Tosin Balogun, Rhondell Chandler-Sampson, Aares McCall, Christian Smith, Brandon Tillman	Grayson (A)	3:23.27
4	Thomas O'Leary, Michael Wieland Justin Moore, Derrix Henry, Jordan Vann, Kevin Johnson	Appling County (A)	3:24.98	4 5	Jeswic Fletcher, Allan Frye, Dante Johnson, Kahsaan Wilkins, Slyvester Holmes Allen Eckles, Braden Canamare, Tyler Woodrome, Michael Cheeks,	Campbell (A) Mill Creek (A)	3:20.74 3:21.83
5	George Blease, Tyler Gibson, Zachorey Hart, Malcom Lowe Quintavious Poole, Chris Bonner, Joshua Burden,	Peach County (A) Washington County (A)	3:25.06 3:28.21	6	Brandon Holley, Matt Tippins DeVontae Jackson, Antoneo West, Brandon Williams,	Wheeler (A)	3:24.92
7	Quintavious Foole, Clinis Bolinier, Jostida Burderin, Damian Sanders, Marcus Cannon, Jermaine Wright Omar Bandeh, Kevin Bigsby, Demetrius Brogdon,	Douglass (A)	3:31.00	7	Adel Yoonis, Nate McCray Kirvonte Benson, Simeyon Bobbett, Tavarious Burnett,	Marietta (A)	3:24.08
8	Omar banden, Kevin bigsoy, Demetrius brogdon, DeMarcus Cunningham, Michael Holmes, Ladarrius Jackson Jacob Burgess, Michael Heinze, Kenneth Coleman,			8	Orlando Frazier, Peter Savic, Khayvonn Benson		
0	Jacob Burgess, Micheal Heinze, Kenneth Coleman, Kwon Williams, Jay Crawford, Noah Carlisle	West Hall (A)	3:32.74	ō	John Faucher, Zachary Gunnz, Andre Harton, Matias Lepparanta, Deandre Watkins	Alpharetta (A)	3:26.43



GHSA WHEELCHAIR DIVISION

STATE RECORDS					
	<u>YEAR</u>	PARTICIPANT	TIME/DISTANCE	SCHOOL	
200 M	2004	Zach Bobowski	31.87	South Forsyth	
800 M	2004	Zach Bobowski	2:01.07	South Forsyth	
SHOT PUT (CLASS 1)	2009	David Cathers	22'9"	Gordon Central	
SHOT PUT (CLASS 2)	2007	Drew Hoeinstein	13′ 1-1/2″	Chapel Hill	

GEORGIA OLYMPICS 200 METER BEST PERFORMANCE

G.O.	YEAR	PARTICIPANT	TIME	SCHOOL
XXXV	2006	Travis Golden	37.07	Chapel Hill
XXXVI	2007	Jessy Karcher	38.18	Lee County
XXXVII	2008	Jay Harn	36.77	Banks County
XXXVIII	2009	Jamaal Evans	34.67	Towers
XXXIX	2010	Alex Reed	35.869	Mill Creek
XL	2011	Martinez Johnson	39.630	Buford
XLI	2012	Martinez Johnson	37.590	Buford

GEORGIA OLYMPICS 800 METER BEST PERFORMANCE

G.O.	YEAR	PARTICIPANT	TIME	SCHOOL
XXXV	2006	Travis Golden	2:28.32	Chapel Hill
XXXVI	2007	Jessy Karcher	2:29:03	Lee County
XXXVII	2008	Jay Ĥarn	2:27.31	Banks County
XXXVIII	2009	Jamaal Evans	2:24.090	Towers
XXXIX	2010	Alex Reed	2:23.959	Mill Creek
XL	2011	Martinez Johnson	2:58.210	Buford
XLI	2012	Martinez Johnson	2:56.810	Buford

GEORGIA OLYMPICS SHOT PUT (CLASS 1) BEST PERFORMANCE

G.O.	YEAR	PARTICIPANT	DISTANCE	SCHOOL
XXXV	2006	Travis Golden	19′ 10-1/4″	Chapel Hill
XXXVI	2007	Jay Harn	19′ 3″	Banks County
XXXVII	2008	David Cathers	20′5″	Gordon Central
XXXVIII	2009	David Cathers	22'9"	Gordon Central
XXXIX	2010	Alex Reed	18′ 6-1/4″	Mill Creek
XL	2011	Bradley Farmer	18'2"	Loganville
XLI	2012	Minsoo Kim	10′ 10″	Houston County

GEORGIA OLYMPICS SHOT PUT (CLASS 2) BEST PERFORMANCE

G.O.	YEAR	PARTICIPANT	DISTANCE	SCHOOL
XXXV	2006	Chris Hood	8′ 8-1/2″	Jones County
XXXVI	2007	Drew Hoeinstein	13′ 1-1/2″	Chapel Hill
XXXVII	2008	Drew Hoeinstein	9'6-3/4"	Chapel Hill
XXXVIII	2009	Austin Childers	9'4-3/4"	Gordon Central
XXXIX	2010	Austin Childers	12′ 8-3/4″	Gordon Central
XL	2011	Austin Childers	12′5″	Gordon Central



XLII • WHEELCHAIR CONTESTANTS • 2013

SHOT PUT (CLASS 1)

1	Travis Underwood	Northside Columbus	8-08.00
2	Logan Caudle	Gordon Central	11-06.50
3	William Moore	Houston County	15-02.00

800 METER RACE

Lane

1	William Moore	Houston County	3:24.00
2	Travis Underwood	Northside Columbus	3:56.33
3	Logan Caudle	Gordon Central	4:07.83

200 METER RACE

Lane

2	William Moore	Houston County	42.00
3	Travis Underwood	Northside Columbus	50.20
4	Logan Caudle	Gordon Central	52.29









GEORGIA OLYMPICS

STATE RECORD AWARD

This plaque will be awarded to anyone in any classification who ties or breaks the existing State record during the three days of the Georgia Olympics. It can be either in the preliminaries or the finals. If a record is broken in a preliminary heat and the new record is later broken in another preliminary heat, only 1 plaque will be awarded to the latter. If this record is broken in the finals, an additional plaque will be awarded. Record Plaques for Friday's field events and running preliminaries will be presented during the Final Session Opening Ceremonies, Saturday morning at 11:00 a.m. Plaques for Saturday finals will be shipped after the event.

BEST PERFORMANCE TROPHIES & MEDALLIONS

The trophies and medallions are for the best performance in each event, regardless of classification, and are given by the community of Jefferson. These awards are named for outstanding individuals who have excelled in their events.

TEAM TROPHIES

These are amongst the most coveted in the state. A trophy is awarded to the first four high point teams in each classification. These trophies will be presented at the conclusion of the meet on Saturday.











MORRIS M. BRYAN MEMORIAL TROPHY OUTSTANDING PERFORMER

In the spirit of how Morris conceived, guided and nurtured the Georgia Olympics, we wanted to name a trophy in memory of him. After much thought and consideration of a variety of ideas and approaches to the type recognition we wanted the trophy to be, we arrived at trying to select the outstanding performer that emerges from all of the sessions of the Georgia Olympics.

There were several ways this could be done. What we considered to be the fairest, most objective method is a point system as follows:

- Award 10 points for each Record Plaque won. If relay team on which he runs sets a record, score 2-1/2 points.
- Award 20 points for each Best Performance Trophy won. If relay team on which he runs wins the Best Performance Trophy, score 5 points to the individual.
- Award 1 point for each point scored by the individual in a final event.

 The individual with the highest point total after the mile relay Saturday afternoon will be the winner. In the event of a tie, duplicate trophies will be awarded.

MORRIS M. BRYAN



The Jefferson Track Club is proud to present this trophy at the Georgia Olympics and hope it will become the most prestigious of all the awards and worth an extra effort toward excellence on the part of the participants.

MORRIS M. BRYAN TROPHY WINNERS

G.O.	YEAR	NAME	SCHOOL	CLASS	<u>POINTS</u>
XIV	1985	Alfred W. Rawls	Wilcox County	Α	51
XV	1986	Kelly Carter	S.W. DeKalb	AAAA	62 TIE
		Alex Shell	Carrollton	AAA	62 TIE
XVI	1987	Kelly Carter	S.W. DeKalb	AAAA	87-1/2
XVII	1988	Travis Grindstaff	Etowah	AAAA	80
XVIII	1989	Walter Tate	Clarkston	AAA	70
XIX	1990	Hason Graham	S.W. DeKalb	AAAA	63-1/2
XX	1991	Jermaine Chaney	West Hall	AA	62-3/4
XXI	1992	Eric O'Brien	Westminster	AAA	60
XXII	1993	Adam Nelson	Lovett	Α	70
XXIII	1994	Milton Campbell	Douglass-Atlanta	AAAA	80
XXIV	1995	Angelo Taylor	S.W. DeKalb	AAAA	50-1/2
XXV	1996	Matt Day	Landmark Christian	Α	77-1/2
XXVI	1997	Terrance Trammell	S.W. DeKalb	AAAA	74
XXVII	1998	Hassaan Stamps	McEachern	AAAA	74-1/2
XXVIII	1999	Corey Taylor	S.W. DeKalb	AAAA	60
XXIX	2000	Lee Thomas	Shaw	AAA	59.50
XXX	2001	Pedro Holliday	Pepperell	AAA	70
XXXI	2002	Dexter Faulk	Stone Mountain	AAAA	60.5
XXXII	2003	Michael Grant	Stephenson	AAAA	67.5
XXXIII	2004	O'Darine Bassett	Carrollton	AAA	77
XXXIV	2005	Justin Oliver	Redan	AAAA	85
XXXV	2006	Trey Charles	Marietta	AAAA	77.5
XXXVI	2007	Ben Hubers	McEachern	AAAA	80
XXXVII	2008	Christian Taylor	Sandy Creek	AAA	135
XXXVIII	2009	Raymond Higgs	Athens Christian	Α	70.5
XXXIX	2010	Davis Fraker	McIntosh	AAAA	70
XL	2011	O'Neal Wanliss	Holy Innocents'	Α	50
XLI	2012	Tyreek Hill	Coffee County	AAAA	100

HERMAN J. STEGEMAN AWARD HIGH POINT CHAMPION

The Herman J. Stegeman Trophy will be presented to the individual scoring the highest number of points during the meet scored on the same basis as credit given to his team, including one-fourth of any points received by a relay team on which he participated.

In the event of a tie, the winner will be selected on the basis of record set or the most outstanding performance amongst those trying.

HERMAN J. STEGEMAN was a prep and college star in four sports and later coached them all at the University of Georgia, but he always considered track his first love. As a collegiate middle-distance runner, he was a member of the University of Chicago national champion mile relay team. At Georgia, where he served as Director of Athletics, he coached the track team from almost the moment he set foot on the campus in 1919 until a year before his death in 1939.

HERMAN J. STEGEMAN



H. J. STEGEMAN TROPHY WINNERS - HIGH POINT INDIVIDUALS

AAAAA

G.O.	YEAR	PARTICIPANT	SCHOOL	POINTS	G.O.	YEAR	PARTICIPANT	SCHOOL	POINTS
XXX	2001	Derrick Tinsley	Marietta	25.5	XXXVII	2008	William Wynne	McEachern	29
XXXI	2002	Reggie Witherspoon	Wheeler	21.5	XXXVIII	2009	Nabil Mubarak	Grayson	20
XXXII	2003	Michael Grant	Stephenson	22.5	XXXIX	2010	Kirubel Erassa	Grayson	18
XXXIII	2004	Justin Oliver	Redan	39			Tyler Anyan	Brookwood	18
XXXIV	2005	Justin Oliver	Redan	35			Martin Jenkins	Centennial	18
XXXV	2006	Trey Charles	Marietta	32.5	XL	2011	Torri Tillman	Peachtree Ridge	28.75
XXXVI	2007	Trey Charles	Marietta	31.5	XLI	2012	Tyreek Hill	Coffee	30

AAA (AAA until 1979)

G.O.	YEAR	PARTICIPANT	SCHOOL	POINTS	G.O.	YEAR	PARTICIPANT	SCHOOL	POINTS
II	1973	Charles Hopkins	S.W. Macon	22-1/2	XXII	1993	Ben Boyd	Lassiter	20
Ш	1974	Jerome Hutchins	N. E. Macon	24			Andre Bryant	N'side WR	20
IV	1975	Nate Cooper	Clarke Central	20	XXIII	1994	Milton Campbell	Douglass, Atlanta	25
V	1976	Melvin Lattany	Glynn Academy	20	XXIV	1995	Angelo Taylor	S. W. DeKalb	30-1/2
VI	1977	Melvin Lattany	Glynn Academy	20 20 20 20 22	XXV	1996	Angelo Taylor	S. W. DeKalb	35
		Barry Crawford	Douglas County	20	XXVI	1997	Terrance Trammell	S. W. DeKalb	24
VII	1978	Tony Rambo	Therrell	22	XXVII	1998	Levaughn Campbell	Mays	28-1/2
		Richard Campbell	Hardaway	22	XXVIII	1999	Corey Taylor	S.W. DeKalb	20
VIII	1979	Stanley Floyd	Dougherty	21	XXIX	2000	Brandon Hill	Mays	22-1/2
IX	1980	Ronald Davis	Columbia	20-1/2	XXX	2001	Xavier Goodard	Cedar Shoals	22
X	1981	Stanley Blalock	Northside, Atlanta	22	XXXI	2002	Dexter Faulk	Stone Mountain	20.5
XI	1982	Ronnie Dennis	Griffin	24-1/2	XXXII	2003	Brent Pettway	Griffin	23.5
XII	1983	Vinson Davis	Columbia	25	XXXIII	2004	Alonzo Spurley	McNair	22
XIII	1984	Arnold Greer	Clarke Central	21	XXXIV	2005	Tim Grier	Hiram	24-1/4
XIV	1985	Darrin Brown	Clarke Central	20 22 22	XXXV	2006	Evander Wells	Stone Mountain	26-1/4
XV	1986	Kim Carter	S. W. DeKalb	22	XXXVI	2007	Eric Berry	Creekdale	26
XVI	1987	Kelly Carter	S. W. DeKalb	22	XXXVII	2007	Taylor Lord	Chapel Hill	20
XVII	1988	Travis Grindstaff	Etowah	20	XXXVIII	2009	Andre Carter	Alexander	20
XVIII	1989	Hason Graham	S. W. DeKalb	22-1/2		2009		Madison County	25 28 20
XIX	1990	Hason Graham	S. W. DeKalb	23-1/2	XXXIX		Jamal Cooper		28
XX	1991	Kevin Graham	Riverdale	20	XL	2011	Dequadis Tucker	Carver, Atlanta	20
XXI	1992	Ernest Lowe	Valdosta	20	XLI	2012	Devon Williams	Kell	23

AAA (AA until 1979)

G.O.	YEAR	PARTICIPANT	SCHOOL	POINTS	G.O.	YEAR	PARTICIPANT	SCHOOL	POINTS
II	1973	Anthony Norman	Carver, Atlanta	23	XXIII	1994	Marc Turner	Shamrock	20
III	1974	James Walker	West Fulton	21-1/2	XXIV	1995	Craig Geter	Monroe, Albany	28
IV	1975	James Walker	West Fulton	22-1/2	XXV	1996	Dwight Phillips	Tucker	30-1/2
V	1976	Lester Mickens	Gordon	23	XXVI	1997	Kendrell Hardman	Elbert County	26
VI	1977	Lorenzo Cooper	Winder-Barrow	20-1/4	XXVII	1998	Jimmy Kelly	Burke County	19
VII	1978	Allen Buford	Lakeshore	32	XXVIII	1999	Lawrence Johnson	Monroe, Albany	21
VIII	1979	Mike Durham	Calhoun	26	XXIX	2000	Lee Thomas	Shaw	29-1/2
IX	1980	Willie Smith	Carrollton	22-1/2	XXX	2001	Custavian Quarterman	Westover	20
X	1981	Arthur Boykin	Carrollton	26			Jason Samples	Swainsboro	20
XI	1982	Jerome Winters	Carrollton	30			Pedro Holiday	Pepperell	20
XII	1983	Steve Hicks	Carrollton	23	XXXI	2002	Justin Jones	Carrollton	23
XIII	1984	Emanuel Blakeney	N'side Atlanta	24	XXXII	2003	Justin Jones	Carrollton	25
XIV	1985	Benjamin Favors	Walker	23	XXXIII	2004	O'Darine Bassett	Carrollton	27
XV	1986	Alex Shell	Carrollton	32	XXXIV	2005	Ricardo Lockette	Monroe	25-1/2
XVI	1987	Charlie Parks	Butler	32-1/2	XXXV	2006	Tim Grier	Westlake	30
XVII	1988	Rodney McCoy	Villa Rica	26	XXXVI	2007	Christian Taylor	Sandy Creek	35
XVIII	1989	Wesley Russell	Franklin Co.	24	XXXVII	2008	Christian Taylor	Sandy Creek	35
XIX	1990	John Wynn	Carrollton	30-1/2	XXXVIII	2009	Damian Johnson	Burke County	30.5
XX	1991	Octavius Terry	Creekside	20-1/2	XXXIX	2010	Sir Paul Jones	Monroe	28.5
XXI	1992	Montrell McClendon	Carrollton	20-1/2	XL	2011	Jonathan Jones	Carrollton	28.25
XXII	1993	Montrell McClendon	Carrollton	30	XLI	2012	Jonathan Jones	Carrollton	32

H. J. STEGEMAN TROPHY WINNERS - HIGH POINT INDIVIDUALS

AA (A until 1979)

G.O.	YEAR	PARTICIPANT	SCHOOL	POINTS	G.O.	YEAR	PARTICIPANT	SCHOOL	POINTS
II	1973	Ronnie Davis	Rockmart	20-1/2	XXIII	1994	Chandler Teasley	Franklin County	24
III	1974	Robert Kondelin	Carrollton	20	XXIV	1995	Chandler Teasley	Franklin County	23
		Ralph King	St. Pius X	20	XXV	1996	Kendrell Hardman	Elbert County	21-1/2
	4075	Grey Mann	Lithonia	20	XXVI	1997	Sedrick Hodge	Westminster	28-1/2
IV	1975	William Breeding	Greene Co.	26	XXVII	1998	Reggie Brown	Carrollton	30
V	1976	Edward Stegall	Russell	24-1/2	XXVII	1998	Kareem Bland	Cedar Grove	30
VI	1977	Larry Kinnebrew	East Rome	26	XXVIII	1999	Donnie Hughes	Elbert County	24
VII VIII	1978 1979	Larry Kinnebrew Allen Buford	East Rome Lakeshore	22 33	XXIX	2000	Donnie Hughes	Elbert County	23-1/2
IX	1979	Roger Kingdom	Vienna	33 31	XXX	2001	Sergio Daniel	Crim	21.5
X	1981	Roger Kingdom	Vienna	31 33	XXXI	2002	Kenderous Wylie	Washington-Wilkes	24.5
ΧI	1982	Anton Daniels	West Rome	30	XXXII	2003	Kalonji Holmes	Claxton	22.5
ΧII	1983	John McDowell	Pike County	22-1/2	XXXIII	2004	Darius Williams	Early County	22.5
XIII	1984	Jeffery Daniel	Smith	27-1/2	XXXIV	2005	David Pender	Charlton County	32.5
XIV	1985	Chris Cook	Pike County	26-1/4	XXXV	2006	David Pender	Charlton County	35
XV	1986	Chris Howard	West Laurens	20	XXXVI	2007	Hunter Treadway	Greater Atlanta Chr.	20
		Chris Keen	Jefferson	20			Dan Wylie	Washington Wilkes	20
		Rupert Williams	Mitchell-Baker	20			Cornelius Tyler	Screven County	20
XVI	1987	Bobby Strozier	Woodland	26-1/2	XXXVII	2008	Jonathan Roby	Jeff Davis	25
XVII	1988	Chris Keen	Jefferson	24-1/4	XXXVIII	2009	Cornelius Roberts	Screven County	28
XVIII	1989	Rodney Thompson	Fitzgerald	26-1/2	XXXIX	2010	Josh Kles	Jefferson	20
XIX	1990	Forest Johnson	Perry	25			Justin Scott-Wesley	Mitchell County	20
XX	1991	Coswell Sims	Jackson	30	XL	2011	Valdon Cooper	Elbert County	29
XI	1992	Mike Alridge	Tri-County	30-1/2	XLI	2012	Jabrelle Crawford	Putnam County	24.5
XXII	1993	Derrick Binns	Wash. Wilkes	22-1/2			222.22.2.4.11014	county	
		Corey Hutchinson	Crim	22-1/2					

A (B until 1979)

G.O.	YEAR	PARTICIPANT	SCHOOL	POINTS	<u>G.O.</u>	YEAR	PARTICIPANT	SCHOOL	POINTS
II	1973	Don Davis	S. E. Bulloch	32	XXI	1992	Marlo Worthen	Warren County	28
III	1974	William Meadows	Brookstone	30	XXII	1993	Sedrick Jackson	Calhoun County	26 26 33
IV	1975	Billy Meadows	Brookstone	20	XXIII	1994	Kevin Bradley	Pacelli	26
V	1976	Gwain Durden	Reidsville	35 29	XXIV	1995	Jobe Hannan	Charlton County	33
VI	1977	Gwain Durden	Reidsville		XXV	1996	Champ Bailey	Charlton County	27-1/2
VII	1978	Marc Mason	Jefferson	20-1/2	XXVI	1997	Travis Williams	Pelham	25
VIII	1979	Herschel Walker	Johnson Co.	34-1/2	XXVII	1998	Travis Williams	Pelham	29-1/2
IX	1980	Herschel Walker	Johnson Co.	32	XXVIII	1999	Travis Williams	Pelham	30-1/2
X	1981	Frank Evans	G.A.C.	31-1/2	XXIX	2000	Chris Presley	Darlington	23-1/2
XI	1982	Tyrone Sorrells	Buford	24-1/2	XXX	2001	Pedro Powell	Hawkinsville	26-1/2
XII	1983	Wesley Greer	Dawson	20	XXXI	2002	Pedro Powell	Hawkinsville	22-1/2
		James Hardman	Jefferson	20	XXXII	2003	Kendall Cooper	Jenkins County	23
		Archie Robinson	Calhoun	20 20	XXXIII	2004	Joshua Lake	Jenkins County	20-1/2
XIII	1984	Hosea McCray Lorenzo Daniel	Metter Wrens		XXXIV	2005	Kendrick Tobie	Jenkins County	24-3/4
XIV	1984	Shannon Sharpe	Glennville	43-1/2	XXXV	2006	Daniel Black	Eagles Landing Chr.	26.5
XV	1985	Eddie Johnson	Reidsville	21-1/2 27	XXXVI	2007	Jake Lethbridge	Our Lady of Mercy	21.5
XVI	1987	Johnny Davis	Monticello	26	XXXVII	2008	Jake Lethbridge	Our Lady of Mercy	22
XVII	1988	Johnny Davis	Monticello	26	XXXVIII	2009	Raymond Higgs	Athens Christian	30.5
XVIII	1989	Edcardo Howard	Dooly County	23-1/2	XXXIX	2010	Travis Tucker	Irwin County	26
XIX	1990	Anthony Collins	Oglethorpe	34	XL	2011	Justin Scott-Wesley	Mitchell County	22.5
XX	1991	Anthony Collins	Oglethorpe	32	XLI	2012	Maricio Askew	Bowdon	22

W.C. (BILL) FORDHAM AWARD HEAD COACH OF EACH WINNING TEAM

A handsome plaque will be presented to the head coach of the winning team in each of the five classifications. The plaque has a place for a picture. We feel sure the winning coach will want to insert a picture of his team that provided him with the plaque.

BILL FORDHAM



COACH	POINTS	TEAM	CLASS	<u>YEAR</u>
Mark Kelley	40 points	Brookwood	AAAAA	2012
Doug Orebaugh	48 points	Kell	AAAA	
Craig Musselwhite	58 points	Carrollton	AAA	
Robert Childs	46 points	Putnam County	AA	
Tim Cummings	63 points	Athens Christian School	Α	
David Snell	20 points	Buford	Wheelchair	

MEET OFFICIALS INSPIRED VOLUNTEERS RETURN TO JEFFERSON YEAR AFTER YEAR

BY STEPHEN BLACK

Volunteers who work behind the scenes in any event are often unsung. They are always, however, vital to the execution of the event, no matter what type of occasion it may be.

The Georgia Olympics (the GHSA boys track and field state championship meet), are no different, as several volunteers congregate annually at Jefferson to make sure the meet runs as smoothly as Herschel Walker used to glide down the track. Men and women with varying backgrounds and fields of expertise have donated their time to be here, and many of these meet officials have been coming since the inception of the Georgia Olympics in 1972.

The meet officials oversee specific events, such as the pole vault, while others have more of a general role in monitoring conduct and handing out awards.

One thing the meet officials have in common is they have been asked back by the Georgia Olympics for multiple renditions of the annual affair. One of those gentlemen is Scott Tolbert, a Jefferson attorney who has been volunteering at the meet since high school.

"I was a pole vaulter at Jefferson," said Tolbert. "I started officiating in 1984. Coach (Jack) Keen asked me to assist at the pole vault event and I did. After a few years of college and law school, that got him a little more comfortable in my abilities to be an official and Coach Keen elevated me to head pole vault official. So that's basically what I have been doing for 30 years."

Other officials, such as Bolling DuBose, Gary Glenn, Raymond Hobby, Dennis Horne, William Howington, Richard Patterson, Scott Tolbert, Mike Van Winkle and Jeff Whitfield have been working the Georgia Olympics for as long or longer than Tolbert. All share one common reason for coming back: the enjoyment they get from officiating one of the most unique high school athletics events in the nation.

"The camaraderie amongst the folks, it takes a lot of people to run off that state track meet," said Howington, an official since 1972. "(Jefferson is) a small town and you know pretty much everybody and it's the same ones every year pretty much. I enjoy the whole

meet atmosphere. You have all the great athletes from every classification in one spot."

Morris Bryan, Jr. and brother Tom partnered with the city of Jefferson to get the event rolling in 1972, and it has been a raging success ever since. The meet is now woven into the fabric that is Jefferson.

"When it first started in Jefferson, it was kind of an oddity," said Howington. "But it's grown every year and it's become a point of pride for the people of Jefferson. It's a lot of state championships going on in one spot."

While Jefferson High School has been successful in many levels of high school athletics, most especially its wrestling program which boasts a whopping 29 state titles, the town of Jefferson has become synonymous with the Georgia Olympics.

MEMORABLE MOMENTS ...

Meet officials that have been here as long as Howington have witnessed some of the nation's best athletes. Since 1972, Roger Kingdom, Sam Graddy, Herschel Walker and Reese Hoffa, among many others, have graced the Georgia Olympics with their talents before representing their country in the international Olympics. While seeing these elite athletes in action was a thrill for those in attendance, some of the more memorable events were from lesser-known athletes.

"(Jefferson pole vaulter) Chris Keen was far and away the best by several feet and it was just an amazing sight to watch him vault," said Tolbert. "His approach to the pole vault was unbelievable to watch."

Keen competed in the Georgia Olympics from 1985-1988 for the Dragons before accepting a football scholarship to Florida State. Keen was also a state champion wrestler in high school.

Hiawatha Berry is a name not known by many, but his accomplishments at Jefferson provoke mythical comparisons. Berry was a star athlete at Winder-Barrow in the mid-80s who went on to play football for the Georgia Bulldogs, but not before sending shockwaves through the state of Georgia's track and field community.

"Hiawatha Berry was an unbelievable discus thrower," said Tolbert. "Where we were, stationed at the pole vault, we had to watch for his discus because it would fly over there where we're at. He was throwing the discus onto the track. It was incredible what he'd do."

Berry's discus throw of 197 feet, 10 inches still stands as the state's all-time record in the event. The throw not only shattered previous records, it left indelible memories in those who saw it.

"I was quoted in the AJC when Hiawatha Berry broke the state discus record, I told them I thought we'd have to splice the tapes together to measure it," said Gary Glenn, who has been involved in the Olympics since the beginning. "It was just a phenomenal throw."

Out of all the meet officials interviewed for this story, each of them recalled Berry's throw. But in addition to Berry's mammoth discus throw, one of the more famous athletes to compete in Jefferson made news in a sport many didn't think he competed in.

"Roger Kingdom was a great hurdler in the state of Georgia," said Dennis Horne, an official since 1972. "I had him in the discus. Not big, about 5-8, 160 pounds, and he ends up winning the discus."

It does not come as a surprise, to find out that Kingdom, who as Horne stated was a champion in hurdles, was the overall points leader for two consecutive Georgia Olympics (1980 and 1981) due to his mastery of not one, but multiple events.

Tolbert noted that while there has been a consistent flow of great athletes through Jefferson over the years, a few things have changed.

"Better athletes, stronger athletes and, probably more than anything, better coaching," he noted. "I think the coaches have done a heck of a job in coaching their competitors now."

Glenn said that while watching great athletes compete is a major draw to the games, seeing the honorary meet directors speak is awe-inspiring.

"I enjoyed watching Jessie Owens speak at one of the early (Georgia Olympics)," he said. "He was a great sprinter and long jumper himself."

GEORGIA OLYMPICS



MEN AT WORK ...

While watching the games as well as famous guests, officials still have a job to do. And at the Georgia Olympics, they fulfill their roles very well. Many track and field meets take place across the state throughout the school year, but the state meet is by far the most important - and credible - as state records can only be set and broken at the Georgia Olympics.

"We know we've got good officials," said Glenn. "We know weather conditions are going to be monitored and we know things are going to be done right. We have people with vast experience running these things. One of the main things is seeing all the people of Jefferson coming together to do this, and they've been doing it since 1972."

Each official has his own role to play. While the meet official at the pole vault has a set of rules to enforce, another at the track has an entirely different set of things to look for.

"What you look for mostly is the tape on the pole, the weight rating on the pole," said Tolbert of his role as pole vault official. "A competitor is not supposed to have a pole rated lighter than his body weight. That is something we look for. The ability for the competitors not to get hurt is something else to (monitor) as well."

Howington, meanwhile, has a much different job at the triple jump pit.

"In the triple jump, you have to watch and make sure they don't take off in front of the toe board. And they have to land on the foot they took off from, they have to step, then jump into the pit and they can't come out of the pit backwards," he explained.

Glenn is at the shot put; a short, but intense field event that sometimes causes competitors to lose control of their emotions.

"I remember one time we had to disqualify a kid for uttering an expletive very loudly twice, and the head meet official happened to be standing right by me when he did that," Glenn remembered. "It wasn't muttered under his breath, so the ruling was we had to disqualify him."

Meet officials, regardless of their individual functions, have an important role in the Georgia Olympics each year. Without their honest eyes and judicious minds, the much-anticipated event would not mean as much to the people of Georgia. As it stands, however, the job the officials carry out each year remains one of the main reasons why the Georgia Olympics is one of the most respected meets in all of high school sports.













FINAL RESULTS OF GEORGIA OLYMPICS XLI, 2012

CLASS AAAAA - BOYS	400 METER DASH 1. Martez Hester, North Cobb 47.26	CLASS AAAA - BOYS	400 METER DASH 1. Michael Newton, Sprayberry 46.62
	2. Alexander Reese, Lassiter 47.92	DIGGUE TUDOW	2. Ryan Clark, Banneker 47.67
DISCUS THROW	3. Obos Ikpefan, Roswell	DISCUS THROW	3. Sidney Buchannon, Creekside 47.93
1. Shaquille Bryant, Tift County 164-10	4. Mark Watts, South Gwinnett 48.45	1. Jordan Chambers, Kell160-03	4. Ventavius Sears, Northside-Col 48.14
2. Trevor Joyce, Mill Creek161-02	,	2. Kenneth Brinson, Marist	,
3. Alex Armah Jr., Dacula149-10	100 METER DASH	3. Donald Daley, Redan152-03	100 METER DASH
4. Durum Alarms, Dacula149-08	1. Tyreek Hill, Coffee10.44	4. Delando Crooks, Carver-Atl 147-04	1. Quenshaun Watson, Clarke Cent 10.54
	2. Tadashi Pinder, Luella 10.70		2. Alex Phillips, Fayette County 10.66
HIGH JUMP	3. Demetrius Duggans, Hillgrove 10.71	HIGH JUMP	3. Evan Berry, Creekside10.67
1. Brandon Goodman, Etowah 6-10.00	4. Edra Gipson, Valdosta 10.81	1. Jalen Langston, Chapel Hill 6-06.00	4. Avery Sweeting, Brunswick 10.77
2. Bilal Abdullah, Brookwood 6-10.00		2. Austin Card, Pope 6-06.00	
3. Jordan Southerland, Marietta 6-08.00	110 METER HURDLES	3. Ontario Williams, Effingham Co 6-04.00	110 METER HURDLES
4. Anthony Hosendolph, Bradwell In 6-04.00	1. Jordan Moore, M.L. King 13.45	4. Brandon Thompson, Woodland-Car 6-02.00	1. Devon Williams, Kell 14.18
4. Victor Brannan, McEachern 6-04.00	2. Alan Frye, Campbell 14.31		2. Taurean Ferguson, Jonesboro 14.32
	3. Devonte Watts, Lowndes 14.39	LONG JUMP	3. Tye Richardson, Sprayberry 14.37
LONG JUMP	4. Sam Davies, Collins Hill14.52	1. Jamario Calhoun, Cedar Shoals 23-05.25	4. Troy Howard, Redan 14.52
1. Tyreek Hill, Coffee23-11.00	OOO METER RUN	2. Kenneth Fisher, Tri-Cities 23-05.00	OOO METER RUN
2. Joshua McCullan, Bradwell In22-08.50	800 METER RUN	3. Demian Sevciuc, Johns Creek 23-03.0	800 METER RUN
3. Curtis Whisby, Norcross 22-08.25	1. Adel Yoonis, Wheeler 1:52.06	4. Myles Everett, Pope23-03.00	1. Brandon Coombs, Greenbrier 1:52.85
4. Malik Frankllin, Newton 22-05.25	Kisean Smith, Brookwood 1:52.12 Thomas Miller, Westlake 1:52.87		 Dontavius Wright, Salem 1:53.18 Brent Reynolds, Lakeside-DeK1:54.61
	4. Andres Littig, North Gwinnett 1:53.56	POLE VAULT	4. Austin Erickson, Chattahoochee1:55.32
POLE VAULT	4. Andres Littig, North Gwilliett 1.55.50	1. Austin Eckenroth, Flowery Br15-05.75	4. Austin Erickson, Ghattanoochee 1.55.52
1. James Wenk, Harrison15-06.00	200 METER DASH	2. Nathan Daniel, Marist15-00.00	200 METER DASH
2. Matthew Morris, P'tree Ridge15-00.00	1. Tyreek Hill, Coffee 20.94	3. Richard Berthold, Starr's Mill14-06.00	1. Ayrian Evans, Morrow
3. Justin Grose, Brookwood 14-00.00	2. Amba Etta-tawo, McEachern 21.70	4. Jeff Jernigan, Lakeside-DeK14-00.00	2. Sidney Buchannon, Creekside 21.63
4. Taylor Wood, Kennesaw Mt 14-00.00	3. Demetrius Duggans, Hillgrove 21.81	•	3. Michael Newton, Sprayberry 21.65
	4. Tadashi Pinder, Luella 21.89	SHOT PUT	4. Evan Berry, Creekside21.77
SHOT PUT	·	1. Jordan Chambers, Kell54-01.50	
1. Willie Holloway, East Coweta54-07.00	300 METER HURDLES	2. Dewey Hilliard, Ware County 54-01.25	300 METER HURDLES
2. Alex Armah Jr., Dacula 52-05.00	1. Alan Frye, Campbell 37.46	3. Roc-M Nesbitt, Carver-Atl 53-08.75	1. Devon Williams, Kell 37.45
3. Amos Harper, Stephenson 52-00.50	2. Josh Mulder, Centennial 38.81	4. Marco Vahoua, Pope52-09.00	2. Rick Barry, Hardaway 38.02
4. Durum Alarms, Dacula51-09.00	3. Arius Gilstrap, Hughes 39.23		3. Taurean Ferguson, Jonesboro 39.06
	4. Dennis Gillespie, Norcross 39.41	TRIPLE JUMP	4. Tye Richardson, Sprayberry 39.42
TRIPLE JUMP		1. Jamario Calhoun, Cedar Shoals 49-09.00	
1. Malcom Jackson, N. Gwinnett48-01.50	3200 METER RUN	2. Ventavius Sears, Northside-Col 47-04.00	3200 METER RUN
2. Travis Redmond, Wheeler 46-01.75	1. Josh Brickell, Peachtree Ridge 9:10.40	3. Myles McDavid, Evans 46-08.50	1. Sid Vaughn, Lakeside-Evans 9:20.06
3. Markell McKee, Bradwell In 46-00.25	2. Kenan Farmer, Walton 9:19.64	4. Joseph Spann, Ola	2. Trevor Grant, Lambert 9:21.28
4. JT Tolbert, Norcross 45-11.50	 Morgan Malanoski, Brookwood 9:23.89 Kevin Mills, Peachtree Ridge 9:24.11 	2000pii Opaiiii, 010 iiiiiiiiiiiiii 40-00.00	Brad Hort, McIntosh 9:24.60 Michael Thurston, Marist 9:27.70
	4. Reviii mins, i cachiree muye 5.24.11	4X100 METER RELAY	4. Michael Harston, Marist 5.27.70
4X100 METER RELAY	4X400 METER RELAY	1. Creekside (Davion Tookes, Durrell Cole-	4X400 METER RELAY
1. Luella (Brian Walcott, Ralph Rawles, Otis	1. McEachern (Cameron Gamble, Brandon Davis,	man, Evan Berry, Elliott Berry	1. Sprayberry (Michael Newton, Patrick Dubois,
Washington, Tadashi Pinder) 41.54	Rajon Wright, Amba Etta-tawo)3:17.51	2. Upson-Lee (Dontavius Tucker, Deion	Tye Richardson, Willy Dorcin)3:17.61
2. Walton (Cody Richardson, Daron Blaylock,	2. Westlake (Jahi Gilkey, Josh Willingham,	Wilkins, Jared Jordan, Cory Moss) 41.73	2. Mays (Jarrel Jackson, Jacquawn Lockhart,
T'Qwan Robinson, AJ Collins) 41.77	Landon Jenkins, Thomas Miller) 3:17.84	3. Fayette County (Treveyon Herring, Alfonso	Terrence Wheeler, Dante Johnson)3:19.22
3. Valdosta (Dominique James, Trey Haygood,	3. Campbell (Tyshawn Smith, Alan Frye,		3. Morrow (Adolphus Gray, Ayrian Evans,
Yardley Payne, Devontay Hamilton) 41.91	Davier Brewster, Arviel Jenkins) 3:18.46	Alexander, Alex Phillips, Jordan Nedd)42.01 4. Morrow (Adolphus Gray, Ayrian Evans,	James Alexander, Xavier May) 3:20.26
4. M.L. King (Byron Burney, Kavion Williams,	4. Mill Creek (Zac Davis, Alonzo Collins,		4. Whitewater (Jason Menko, Jelani Courtney,
Jordan Moore, Carnell Boyd)41.92	Dylan Russell, Michael Cheeks) 3:19.27	James Alexander, Xavier May) 42.22	Orlando Battle, Michael Cofer) 3:20.55
1600 METED DIIN	HIGH POINT COMOOLO	1600 METER RUN	Well Bourt College
1 Adal Yoonis Wheeler 4:16 23	HIGH POINT SCHOOLS	1. Patrick Fleming, Pope 4:18.10	HIGH POINT SCHOOLS
1. Adel Yoonis, Wheeler	1. Brookwood	2. Brandon Coombs, Greenbrier 4:19.55	1. Kell
Brian Sullivan, Walton 4:17.50 Josh Brickell, Peachtree Ridge 4:17.94	2. Coffee	3. Sid Vaughn, Lakeside-Evans 4:19.73	2. Sprayberry 37 3. Creekside 35
•	3. Wheeler	4. Brad Hort, McIntosh 4:19.73	3. Ureekside
4. Drew Kelley, Roswell 4:18.76	J. WIIGGIGI	4. Diau Hort, Michillosii 4:21.08	4. i upc



FINAL RESULTS OF GEORGIA OLYMPICS XLI, 2012

1. Tamaric Johnson, Stone Mt
1. Dontrevious Ousley, Westover 192-05 2. Davonte Lambert, Burke Co 171-08 3. Shawayne Lawrence, Eagle's Land 157-04 4. Derrick Akins, Westover 156-11 1. Quayvon Hicks, Pierce County 155-03 2. Roscoe Byrd, Albany 152-06 3. Josh Bowling, Sonoraville 148-10 4. DJ Prather, Gordon Central 144-10 2. Brandon Thompson, Chestatee 10.89 3. Stanton Truitt, Monroe Area 10.97 4. Wake Roberds, Oconee County 48.53 4. Wake Roberds, Oconee County 48.53 5. Aeyondre Wright, Greene Co 50.11 4. Micah Abernathy, GACS 50.43 5. Lavondre Wright, Greene Co 50.11 6. Micah Abernathy, GACS 50.43 6. Micah Abernathy, GACS 100 METER DASH 7. DJ Prather, Gordon Central 144-10 8. Micah Abernathy, GACS 100 METER DASH 9. DJ Prather, Gordon Central 144-10 9. Micah Abernathy, GACS 100 METER DASH 9. DJ Prather, Gordon Central 144-10 9. Micah Abernathy, GACS 100 METER DASH 9. DJ Prather, Gordon Central 144-10 9. Micah Abernathy, GACS 100 METER DASH 9. DJ Prather, Gordon Central 144-10 9. Micah Abernathy, GACS 100 METER DASH 9. DJ Prather, Gordon Central 144-10 9. Micah Abernathy, GACS 100 METER DASH 9. DJ Prather, Gordon Central 144-10 9. Micah Abernathy, GACS 100 METER DASH 9. DJ Prather, Gordon Central 144-10 9. Micah Abernathy, GACS 100 METER DASH 9. DJ Prather, Gordon Central 144-10 9. Micah Abernathy, GACS 100 METER DASH 9. DJ Prather, Gordon Central 144-10 9. Micah Abernathy, GACS 100 METER DASH 9. DJ Prather, Gordon Central 144-10 9. Micah Abernathy, GACS 100 METER DASH 9. DJ Prather, Gordon Central 144-10 9. DJ Prather, Gordon Cen
1. Dontrevious Ousley, Westover
3. Shawayne Lawrence, Eagle's Land 157-04 4. Derrick Akins, Westover
4. Derrick Akins, Westover
1. Devon Lewis, Sandy Creek
HIGH JUMP 3. Stanton Truitt, Monroe Area 10.97 HIGH JUMP 3. Lavondre Nelson, GAC
5. Statituti Ifutit, Molitoe Afea 10.97
1. Brandon Hudson, Westover 6-04.00 4. Timothy Barnes, Drew
3. Malik Broughton, Veterans 6-04.00 110 METER HURDLES 3. Brady Swilling, North Murray 6-06.00 110 METER HURDLES
4. Darrell Rawlings, Walnut Grove 6-04.00 1. Jonathan Jones, Carrollton 13.69 4. JaDarrell Sullivan, Northeast Macon 6-06.00 1. Marquice Dye, Elbert County 14.55
2. Franklin Bryant, Rutland
LONG JUMP 3. Olajuwon Harris, Cartersville 14.91 LONG JUMP 3. Will Patterson, Fannin Co 14.93
1. Jonathan Jones, Carrollton 23-11.00 4. Jackie Childs, Westover
2. Damarcus Simpson. LaFavette23-09.25 2. DeJuan Miley, Brooks Co 21-05.25
3. Kevin Williams, Monroe-Albany 23-07.25 800 METER RUN 3. Kawon Bryant, North Oconee21-05.25 800 METER RUN
1. Zane Coburn, Grady
2. Adam Jones, Columbus 1:34.46 2. Djiby Sy, Decatur
3. Malik Epps, North Atlanta1:54.97 POLE VAULT 3. Malik Epps, North Atlanta1:54.97 4. Chris Burnett, Woodward1:55.46 POLE VAULT 3. Justin Whitman, Oglethorpe Co1:58.39 4. Jerrod Williams, Albany1:58.93
1. Tray Oates, Allatoona
2. Dolphurs Hayes, Westover 15-06.00 200 METER DASH 2. Issac Tony, North Oconee 13-06.00 200 METER DASH
3. Tyler Craig, Pickens14-00.00 1. Tamaric Johnson, Stone Mt
4. Hunter Arnold, Allatoona 13-06.00 2. DeAndre McBride, Drew
3. Brandon Thompson, Chestatee 21.81 3. Maurice Freeman, Oglethorpe Co22.26
SHOT PUT 4. R.J. Lowery, Carrollton
1. Davonte Lambert Burke Co 55-09.75 1. Dakota Ball, Pepperell 54-04.50
2. Shawayne Lawrence Eagle's Land 52-08.5 300 METER HURDLES 2. Quayyon Hicks, Pierce Co 52-01.25 300 METER HURDLES
3. Jared Johnson, Sandy Creek 51-10.25 1. Jonathan Jones, Carrollton
4. Don Mills, Westover
4. Franklin Bryant, Rutland
TRIPLE JUMP
1. Quincy Tiller, Towers
2. Montres Kitchens, Burke Co 45-11.00
4 Veccom Nicholog Coder Crays 44 00 00 2. Treston Joines, Octobrilla Science S
J. Ulli S Aniis, muudi
4. Paul McNeil, St. Pius X
1. Monroe Area (Demek Kemp, Kwan Brooks, 4X400 METER RELAY 1. Lamar County (Brandon Higdon, Antwan Wal-
Junior Reed, Stanton Truitt)
2. Carrollton (Rahmone Swint, R.J. Lowery, Scott, Korey Bryant, Aaron Sibley)3:15.28 2. Putnam County (Jabrelle Crawford, Carl ner, Brandon Cole, Darrius Mcmullen)3:18.64
Jonathan Jones, Trey Chivers) 41.93 2. Rutland (Michon Craig, Kibwe Troupe, De-Buckner, Brandon Cole, Gary Waller)
3. Drew (Jadarius West, DeAndre McBride, merius Williams, DeAndre' Persons)3:22.36 3. Elbert County (Tevin Flemming, Marquice Adams, Christian Williams)
Andreius McBride, Timothy Barnes)42.13 3. Urew (Deangre McBride, Andreius McBrid
4. West Laurens (Jalon Gordon, Dayton Birch, Jadarius West, Miles Cosby)3:20.84 4. West Laurens (Jalon Gordon, Dayton Birch, Justin Whitman, Maurice Freeman)3:23.12
KeAndre' Williams, Demerius Green)42.64 4. Appling County (Dennis Williams, Jeremy
Wesley Shaw, Nathaniel Johnson)3:21.64 Frillip Moore, Mican Aperiatiny) 42.49 Hayes, Justin Moore, Derrix Henry)3:23.34
1600 METER RUN HIGH POINT SCHOOLS 1600 METER RUN HIGH POINT SCHOOLS
1. Zane Coburn, Grady
2. Adam Jones, Columbus
3. Chris Burnett, Woodward
4. Calvin Tirrell, St. Pius X



FINAL RESULTS OF GEORGIA OLYMPICS XLI, 2012

CLASS A - BOYS

DISCUS THROW
1. James Deloach, Jenkins Co 156-05
2. Joseph Ruggiers, Athens Christ140-06
3. Reed Mcguire, Landmark Chr 137-10
4. Chase Tolbert, Darlington 137-09

HIGH JUMP

•••	······
	1. Zach Lillie, Athens Christian 6-06.00
	2. Ed'Ricus Williams, Warren Co6-04.00
	3. Babatunde Sanusi, Greenforest6-04.00
	4. Demarcus Daniels, Turner Co 6-02.00

LONG JUMP

1. Maricio Askew, Bowdon 22-06.50
2. Terry Williams, Wheeler Co 21-01.00
3. Denzel Franklin, Pace Acad 21-01.00
4. Dekerrio Ramsey, Commerce 21-01.00

POLE VAULT

1. Levi Cummings, Athens Chr 13-06.00
2. Skyler Toney, Riverside Mil 13-00.00
3. Jason Grimes, Holy Innocents'12-00.00
4. Alex Cox, Darlington12-00.00

SHOT PUT

1. Jordan Pickerell, Athens Chr5	2-11.50
2. Jonathon Taylor, Jenkins Co 5	0-05.50
3. James Deloach, Jenkins Co 4	9-05.00
4. Mikey Ramsay, Walker4	9-02.00

TRIPLE JUMP

1. Demetrius Mc	Whorter, Athens Ch.	45-04.00
2. Joc Johnson	, Marion County .	44-09.00
3. Dekerrio Rar	msey, Commerce .	43-07.00
4. Nigel Matthe	ews, Darlington	42-07.25

4x100 Meter Relay

1. ELCA (Seth Moore, Sebas	stian Hicks
Bryson Durden, Joe Walker)	42.39
2. Bowdon (Maricio Askew,	Chris Keith
Marcus Thurman, Alonzo Wyatt	i) 42.54
3. Hancock Central (Dequante Mo	rris, Camero
Brown, Darius Little, Jaiylon Lund	ly)42.58
4. Mt. Paran (Nick Caras, Ryan Si	heffield, Con
non Claussen Josh Brownsworth	h) 43 23

1600 METER RUN

1. Cameron Thornton, Whitefield .	4:20.74
2. Robby Keough, Whitefield	4:21.56
3. Bradley Gossett, Wesleyan	4:22.38
A Cameron Colline Darlington	4·27 06

400 METER DASH

1.	Cole Warren, Wesleyan	49.03
2.	Seth Moore, ELCA	49.23
3.	Delfayeo Matthews, Our Lady	50.90
4.	Kobias Trice, Central-Talbott	51.19

100 METER DASH

1. Maricio Askew, Bowdon	10.55
2. Jalen Myrick, Savannah Christ	10.69
3. Jordan Sartor, Our Lady Mercy	10.85
A Casov Adams Hancock Control	11 00

110 METER HURDLES

1. Jabari Wilson, Warren County 14.38
2. Christian Moore, First Presby 15.28
3. Kenny Selmon, Pace Academy 15.42
4. Cameron Gibson, Darlington 15.52

800 METER RUN

1. Cameron Collins, Darlington	1:57.21
2. Alex Cox, Darlington	1:57.38
3. Jihad Raggae, WashWilkes	1:57.7
4. Will Hayes, Athens Christian	1:58.07

200 METER DASH

1. Jordan Sartor, Our Lady Mercy 21.6	5
2. Cole Warren, Wesleyan 22.3	6
3. Glen Harris, Pace Academy 22.6	4
4. Jerkerious Scott, Terrell Co 22.6	9

300 METER HURDLES

 Kenny Selr 	non, Pace Academy	39.03
2. Jabari Wils	son, Warren County.	39.87
3. Zander Yos	st, Wesleyan	39.95
4. Marcus Th	urman, Bowdon	40.62

3200 METER RUN

1. Bradley Gossett, Wesleyan	9:33.79
2. Josiah Jenkins, Athens Christ	9:35.76
3. Calvin Henry, Galloway	9:41.88
4. Reilly Friedman, Galloway	9:48.5

4x400 METER RELAY

1. Pace Academy (Glen Harris, Jeffrey Jones
Kenny Selmon, Denzel Franklin) 3:23.78
2. ELCA (Tal Covington, Seth Moore, Bryson
Durden, Joe Walker) 3:23.93
3. Wesleyan (Bradley Gossett, Doug Mohme
Cole Warren, Takim Williams) 3:26.64
4. Darlington (Alex Cox, Jesse Baker, Cam-
eron Collins. Kendrick Rhea) 3:31.35

HIGH POINT SCHOOLS

IUITT OINT SUITOULS	
1. Athens Christian	63
2. Darlington	60
3. Wesleyan	50
4. Pace Academy	38

WHEELCHAIR DIVISION - INDIVIDUAL RESULTS

WHEELCHAIR	SHOT PUT - CLASS 1		
Place	Name	School	Distance
1	Minsoo Kim	Houston County	10' 10"
WHEELCHAIR	800 METER RACE		
Place	Name	School	Time
1	Martinez Johnson	Buford	2:56.81
·		Duioru	2.00.01
WHEELCHAIR	200 METER RACE	School	2.00.01

Buford

Houston County

Martinez Johnson

Minsoo Kim







37.59

53.39

Volunteer Coach Officiate Donate Sponsor

Is your school district in the game of instilling success in all its students? Learn how by contacting

AAASP.org



Aligned with overall educational goals "I think this is important because it gives look a chance to get a total education." After Philips, Adapted Sports County Schools



Regular access to health and fifness infrequent sport events are not incough to stay healthy. Those athlems need regularly offered programs and inclusion at school." Ber Vaugns, Excubing Director, AAASP



Promotes confidence and success. Tocupte will tell you're wouldn't have achieved many of the successor're has without AAASP." Can Johnson, Panert, Manwether County Schools.

Adapted sports are proven to improve health, graduation rates independence mood



adapted SPORTS

Off the Sidelines...into the Game

GHSA SALUTES OUR CORPORATE ERS FOR SUPPL SPORTS AND AC









